

Statistics Report December 2022

Brendan J. Sheehan
Administrative and Presiding Judge

TABLE OF CONTENTS

Criminal Statistics

Newly Filed, Re-Activated and Transferred in Cases	4
Yearly Criminal Terminations	
Pending Criminal Cases End of Period	6
Clearance Rate	7
Arrest to Disposition Timeline	8
Average Arrest to Disposition Timeline (Jail Cases)	9
Average Arrest to Disposition Timeline (Non-Jail Cases)	
Average Arrest to Disposition Timeline (Jail and Non-Jail Cases)	11
Yearly Average Arrest to Disposition Timeline	12
Indictments and Informations Filed With the Clerk of Courts	13
Bail Case Arraignment Activity	14
Overall Arraignment Statistics	
Foreclosure Statistics	
Total Pending Judicial Foreclosure Cases Referred to Magistrates	17
Total Pending Tax Lien & Certificate Cases Referred to Magistrates	18
Percentage of Pending Judicial Foreclosure Cases By Filing Year	19
Judicial Foreclosure Clearance Rate Year 2022	20
Avg. Number of Days to Disp. (Excl. Bank. Stays & Tax Lien & Tax Cert.)	21
Avg. Number of Days to Disp. (Excl. Bank. Stays & Incl. Tax Lien & Tax Cert.)	22
Total New Judicial Foreclosure Filings	23
New Marsh of Lien/Quiet Title/Partition Case Filings for Years 2011 – 2022 YTD	24
New Marsh of Lien/Quiet Title/Partition Case Filings by month for 2022 YTD	24
New Tax Lien & Certificate Filings for Years 2011 – 2022 YTD	25
New Tax Lien & Certificate Filings by Month for Year 2022 YTD	25
Total New Judicial Foreclosure Filings Years 2011 – 2022 YTD	26
Total New Judicial Foreclosure Filings by Month for Year 2022 YTD	26
Magistrate's Monthly Reports	27
Report CMSR1062 - Judicial Foreclosure Statistics by Judge	35
Monthly Summary	41
Year to Date Summary	43
Corrections/Adjustments	45

Criminal Case Statistics

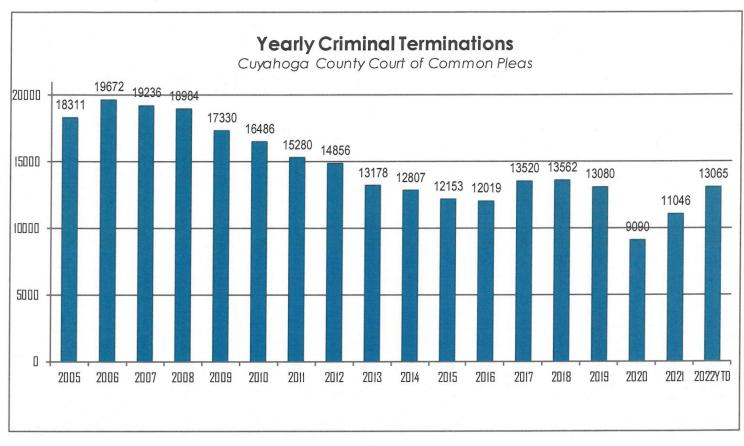
Newly Filed, Re-Activated and Transferred in Cases

The following chart is a representation of all filed cases in Cuyahoga County Court of Common Pleas from 2005 – December 2022. Newly filed cases are defined as having been arraigned and assigned to a Judge. Re-activated cases are defined as cases where a defendant was unavailable for trial and has now become ready to proceed. Transferred cases are defined as cases moved from one judge's docket to another. This could be due to re-assignment to a Mental Health Judge or after additional information indicates that by Court rule, the case should have been assigned to another Judge.



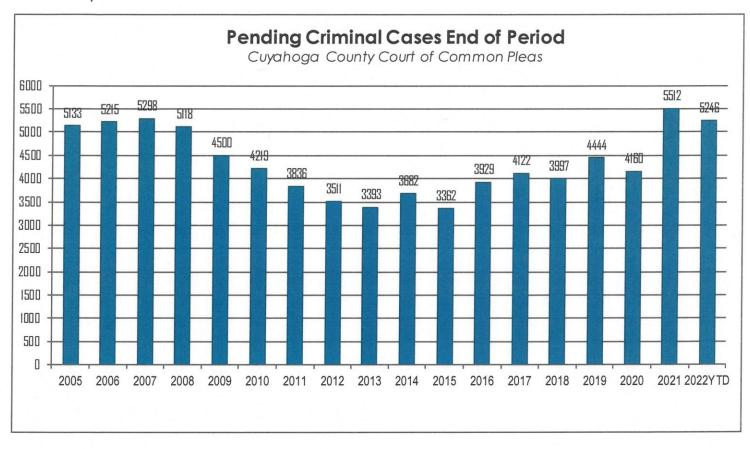
Yearly Criminal Terminations

The following chart represents cases that have been terminated by the court from 2005 – December 2022. These cases have been terminated either by trial; plea, dismissal or a defendant is unavailable for trial or sentencing.



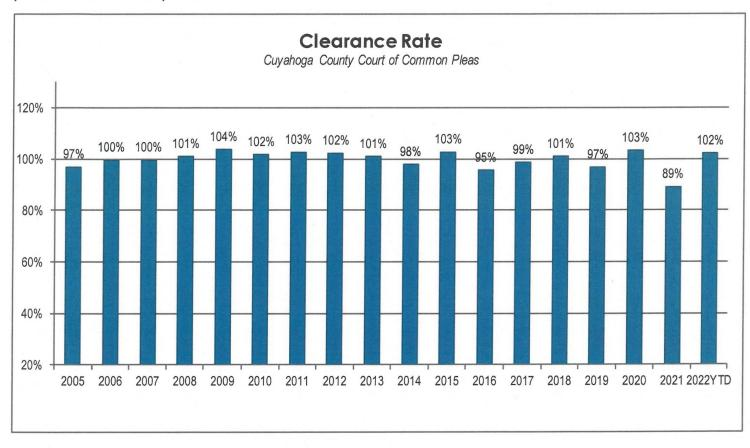
Pending Criminal Cases End of Period

The following chart represents the total number of cases pending at the end of the reporting period from 2005 – December 2022. Pending criminal cases at the end of the period is determined by adding the total number of pending cases at the beginning of the reporting period, and all newly filed, re-activated and transferred in cases. The total number of cases terminated in the period is subtracted from the sum total pending at the beginning of the period to give the value pending at the end of the period.



Clearance Rate

The Clearance Rate is the total number of outgoing cases as a percentage of the number of incoming cases. Clearance rate measures whether the court is keeping up with its incoming caseload. If cases are not disposed in a timely manner, a backlog of cases awaiting disposition will grow. A Clearance Rate of 100% indicates that at least as many cases have been filed, reopened, or reactivated in a period have been disposed.



Arrest to Disposition Timeline

Arrest to disposition timeline is a method to measure how felony cases flow through the Cuyahoga County Criminal Justice System. By capturing how long a case takes to move from stage to stage, we can examine where problems may exist and where potential improvements in case processing can be made.

The source data was extracted from the Cuyahoga County Court of Common Pleas Case Management System. The overall population of sample data was based on cases terminated in a given month excluding cases that have gone through diversion programs. A case is defined as a defendant and all charges involved in a single incident. The period for the extracted data is from December 2022.

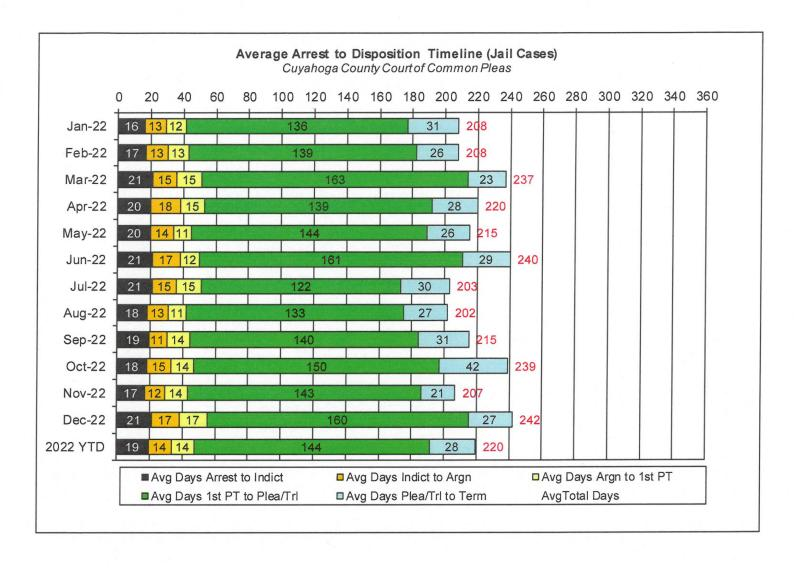
The stages examined were:

Arrest to Indictment
Indictment to Arraignment
Arraignment to 1st Pre-Trial
1st Pre-Trial to Plea/Trial
Plea/Trial to Termination

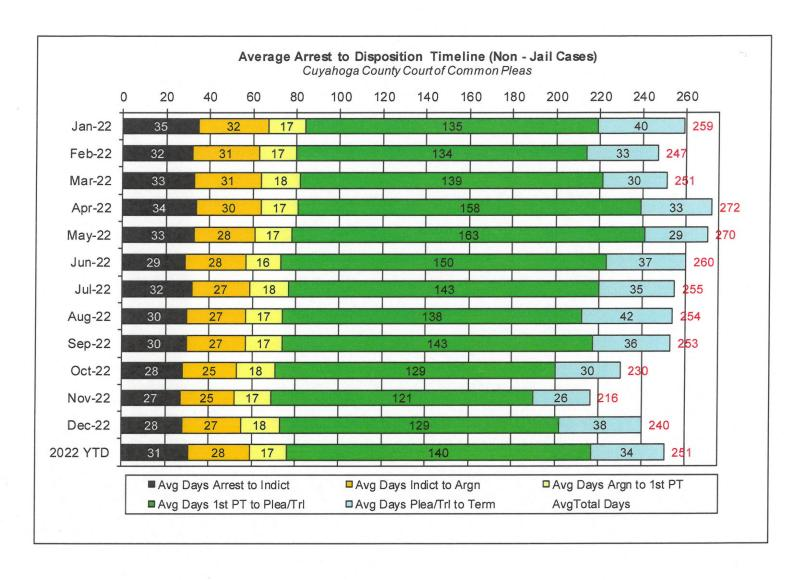
Due to the fact that each case may or may not have all of the stage date elements, a method to arrive at stage averages was applied. For a case to be included in the average for a stage there would need to be both dates for the given stage. A case would be included in the Arrest to Indictment stage if both arrest date and indictment date were available. This method was applied to each of the five stages. Next we calculated the total number of cases that met the date criteria for each of the ranges and also the total number of days between each date. To arrive at an average, the total number of days for each case in each range was calculated and divided by the total number of cases that met the date criteria. If a case had a time period or periods where the defendant was capiased or referred to the Psych Clinic, that amount of time was subtracted from the appropriate range. For re-indicted cases, the original arrest date is used.

The following three charts are for Jail, Non-Jail and combined Jail and Non-Jail cases. Jail and Non-Jail cases are defined by the posting of bond prior to plea or trial.

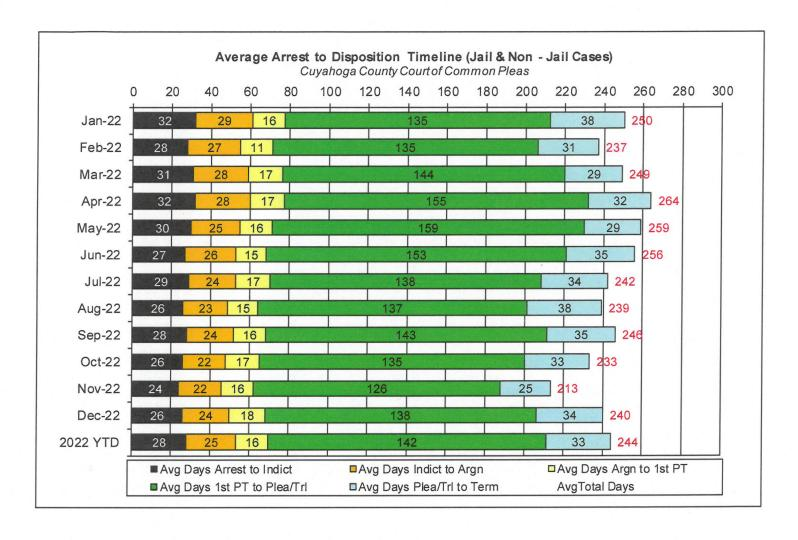
Average Arrest to Disposition Timeline (Jail Cases)



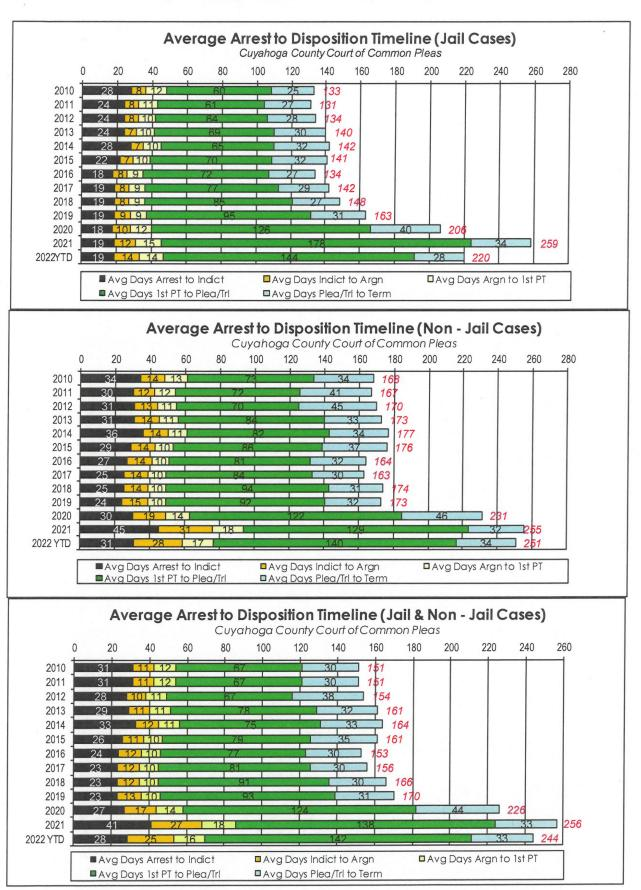
Average Arrest to Disposition Timeline (Non-Jail Cases)



Average Arrest to Disposition Timeline (Jail and Non-Jail Cases)

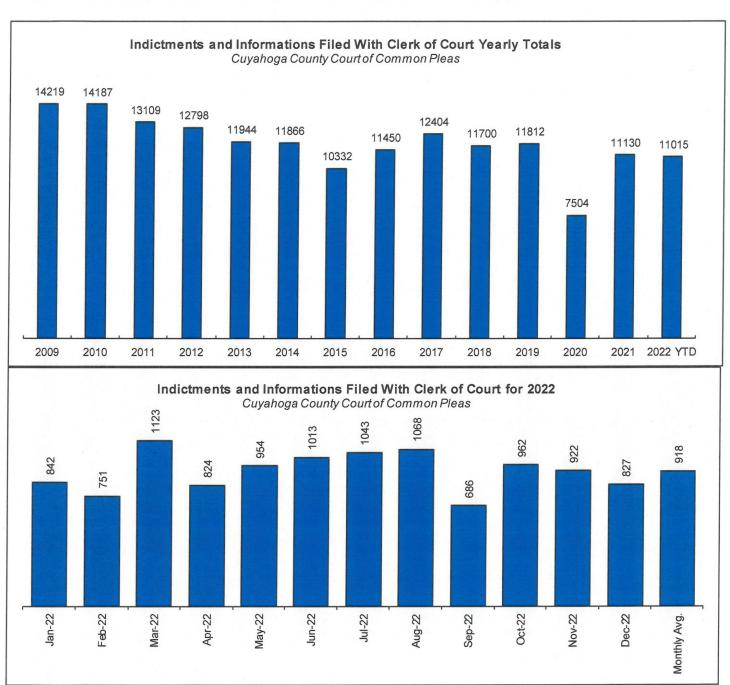


Yearly Average Arrest to Disposition Timeline



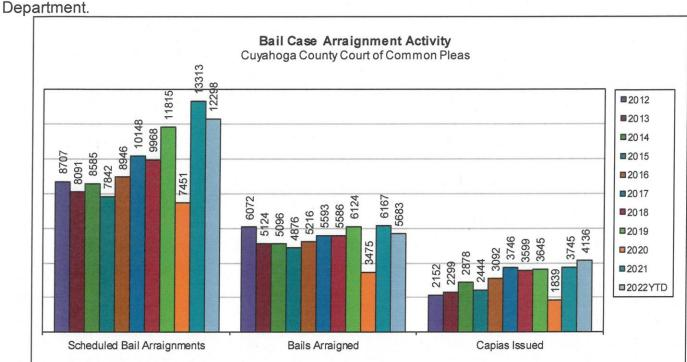
Indictments and Informations Filed With the Clerk of Courts

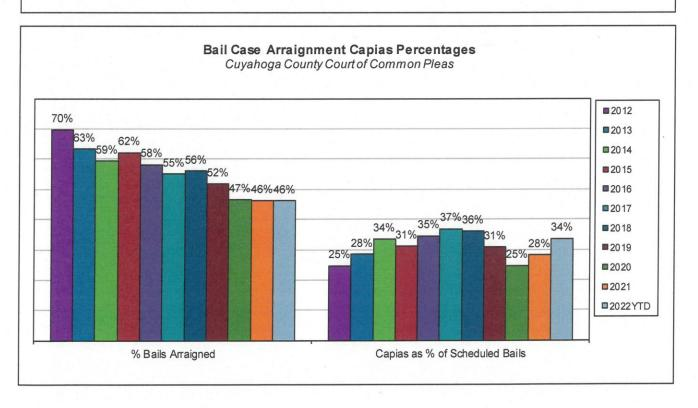
The following charts are reflective of Indictments and Informations filed with the Criminal Clerk of Courts from 2009. The source for this information was the Criminal Clerk's Office.



Bail Case Arraignment Activity

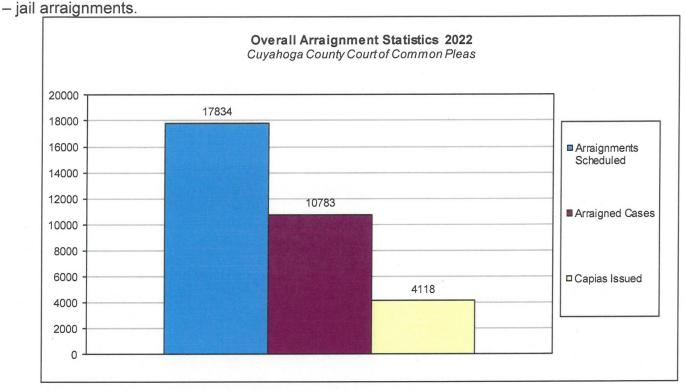
The following charts are reflective of arraignment activity where the defendant was not incarcerated at the time of arraignment. The source for this information was the Criminal Records

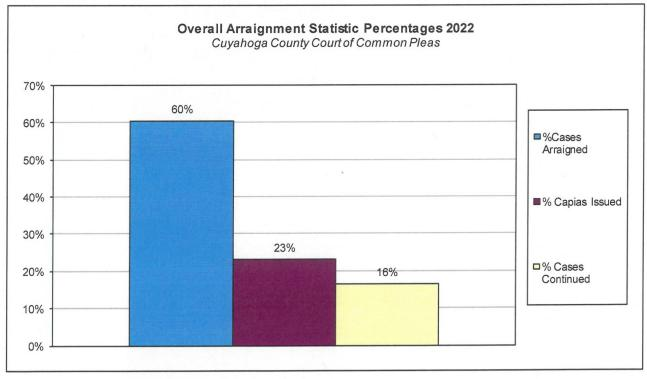




Overall Arraignment Statistics

The arraignment statistics were provided by the Criminal Records Department. They are provided to give a representation of arraignment activity in the Court in 2022. These statistics include jail and non



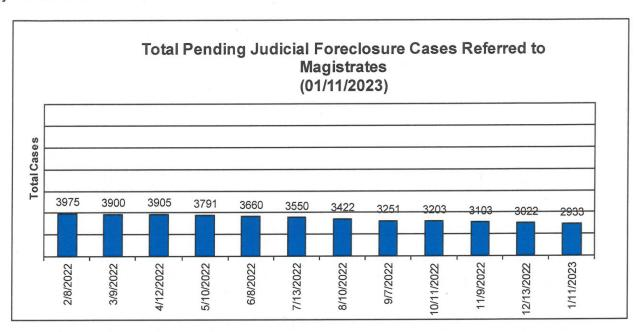


Judicial Foreclosure Statistics

¹ For clarification purposes, Foreclosure cases in this report are identified as Judicial Foreclosure filings (filing codes 1460 (Foreclosure Marsh. Of Lien), 1465(Tax Lien), 1466 (Tax Certificate), 1470 (Quiet Title), and 1480 (Partition)). These cases are different from Board of Revision Foreclosures, which are not reported here.

Total Pending Judicial Foreclosure Cases Referred to Magistrates

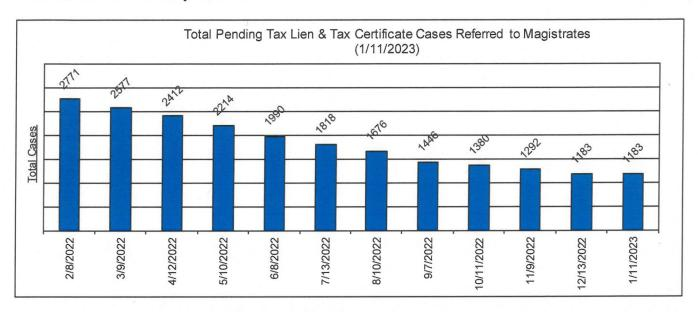
The following chart is a display of the total number of pending Judicial Foreclosure cases referred to the Magistrates on specific dates. The table below shows the number of these cases pending from each year since 2012.



	As of:	2/8/2022	3/9/2022	4/12/2022	5/10/2022	6/8/2022	7/13/2022	8/10/2022	9/7/2022	10/11/2022	11/9/2022	12/13/2022	1/11/2023
Year													
2008						1						0	0
2009												1	0
2010											1	1	1
2012		1	1	2	1	1	1	1	1	1	1	1	0
2013		1	. 1	1	1	1	1	1	1	1	1	1	1
2014		4	4	4	4	3	2	2	2	2	0	1	0
2015		4	4	4	4	4	4	4	4	4	4	4	4
2016		5	8	7	7	8	7	7	6	7	7	8	7
2017		11	10	10	11	8	7	8	8	7	7	7	6
2018		27	27	23	19	18	18	16	14	13	13	13	14
2019		214	192	177	143	126	99	78	69	61	55	53	48
2020		453	363	315	231	192	149	132	113	98	79	67	57
2021		2902	2593	2272	1935	1649	1289	1046	857	679	528	405	293
2022		353	697	1090	1435	1649	1973	2127	2176	2330	2407	2460	2412
2023													90
Total		3975	3900	3905	3791	3660	3550	3422	3251	3203	3103	3022	2933

Total Pending Tax Lien & Certificate Cases Referred to Magistrates

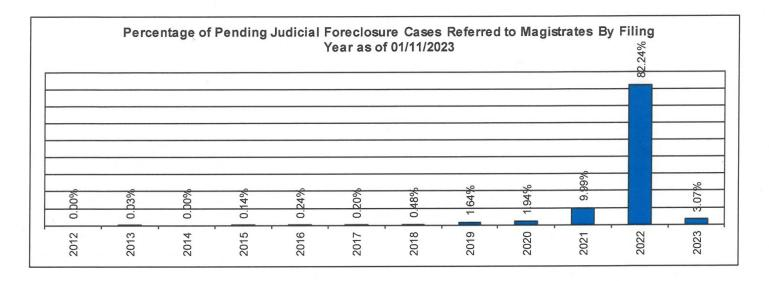
The following chart is a display of the number of pending tax Judicial Foreclosure cases referred to the Magistrates on specific dates. The table below shows the number of pending tax Judicial Foreclosure cases in each year since 2010.



	As of:	2/8/2022	3/9/2022	4/12/2022	5/10/2022	6/8/2022	7/13/2022	8/10/2022	9/7/2022	10/11/2022	11/9/2022	12/13/2022	1/11/2023
Year													
2008						1						0	0
2010		1	1	1	1	1	1	1	1	1	1	1	1
2012		1	1	2	1	1	1	1	1	1	1	1	1
2013		1	1	1	1	1	1	1	1	1	1	1	1
2014		2	2	2	2	1	0	0	0	0	0	0	0
2015		4	4	4	4	4	4	4	4	4	4	4	4
2016		2	3	3	3	4	4	4	3	4	4	4	4
2017		1	1	1	2	2	1	1	1	1	1	1	1
2018		4	5	4	4	4	3	2	1	1	1	1	1
2019		43	39	37	27	20	8	7	7	7	6	6	6
2020		291	227	192	135	104	78	71	57	48	37	29	29
2021		2240	2022	1793	1534	1317	1016	824	663	508	381	276	276
2022		181	271	372	500	530	701	760	707	804	855	859	859
Total		2771	2577	2412	2214	1990	1818	1676	1446	1380	1292	1183	1183

Percentage of Pending Judicial Foreclosure Cases By Filing Year

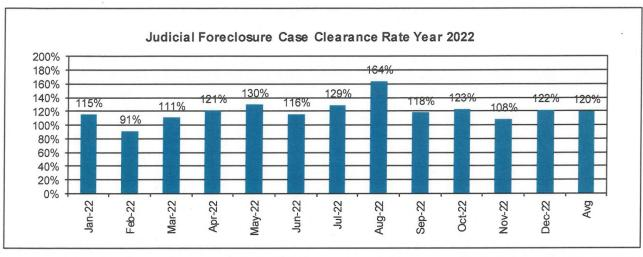
The following chart is a representation of the total number of pending Judicial Foreclosure cases by filing year expressed as a percentage on a specific date. The table below is the supporting data for this chart.

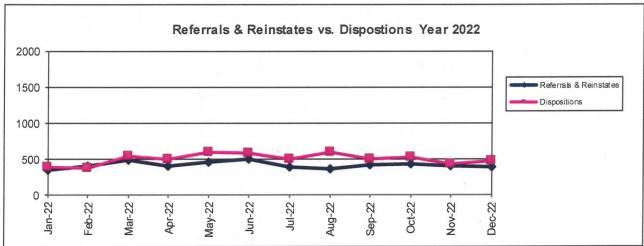


	As of:	1/11/2023	% of Total
Year			
2012		0	0.00%
2013		1	0.03%
2014		0	0.00%
2015		4	0.14%
2016		7	0.24%
2017		6	0.20%
2018		14	0.48%
2019		48	1.64%
2020		57	1.94%
2021		293	9.99%
2022		2412	82.24%
2023		90	3.07%
Total		2933	100.00%

Judicial Foreclosure Clearance Rate Year 2022

The Clearance Rate is the number of outgoing cases as a percentage of the number of incoming cases. Clearance rate measures whether the court is keeping up with its incoming caseload. If cases are not disposed in a timely manner, a backlog of cases awaiting disposition will grow. A Clearance Rate of 100% indicates that at least as many cases as have been filed, reopened, or reactivated in a period have been disposed.

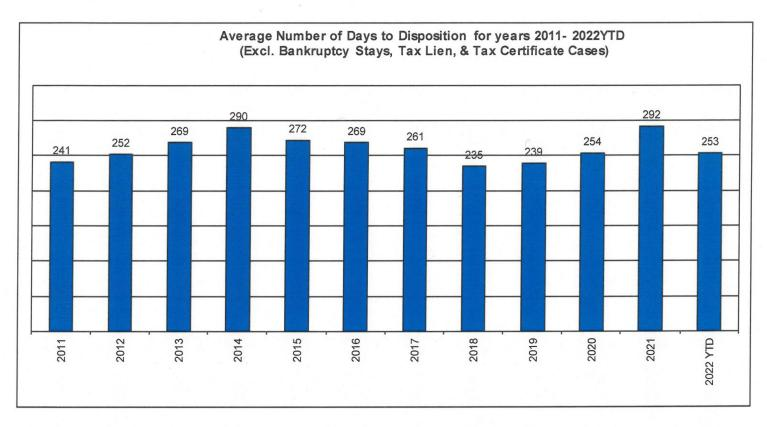


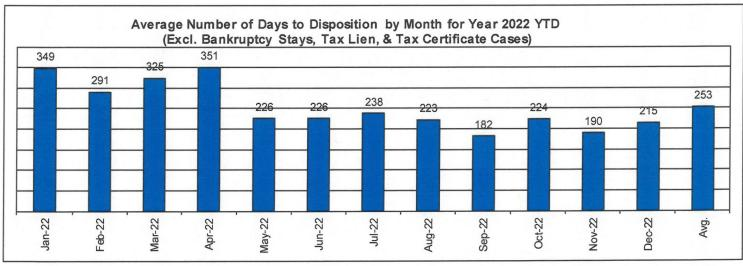


	Referrals &		Clearance
	Reinstates	Dispositions	Rate
Jan-22	343	395	115%
Feb-22	408	373	91%
Mar-22	487	539	111%
Apr-22	410	496	121%
May-22	461	598	130%
Jun-22	505	585	116%
Jul-22	391	504	129%
Aug-22	362	592	164%
Sep-22	425	502	118%
Oct-22	433	532	123%
Nov-22	401	434	108%
Dec-22	395	481	122%
Avg	418	503	120%
Total	5021	6031	

Avg. Number of Days to Disp. (Excl. Bank. Stays & Tax Lien & Tax Cert.)

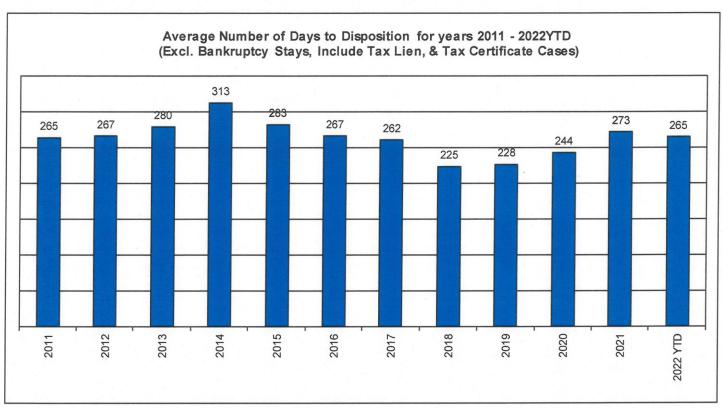
The average number of days to disposition is the number of days from filing to a final disposition entry being filed with the Clerk of Court. The data sample is based on all judicial foreclosure cases terminated by decree or dismissal (cases terminated by bankruptcy are not included) in a month. Each case is examined to determine the number of days between filing and termination with the periods that a case may have been in bankruptcy subtracted. Adding the total days of all of the cases minus bankruptcy periods and dividing by the total number of cases calculates the average. In the following chart, tax judicial foreclosure cases are excluded.

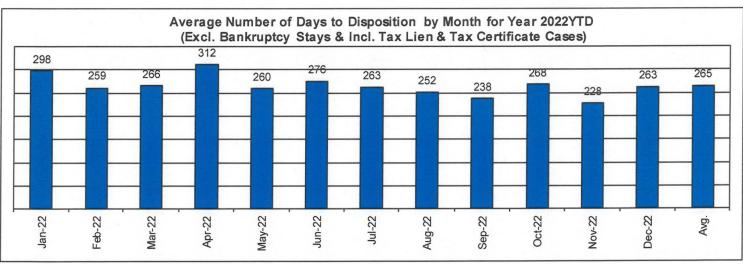




Avg. Number of Days to Disp. (Excl. Bank. Stays & Incl. Tax Lien & Tax Cert.)

The average number of days to disposition is the number of days from filing to a final disposition entry being filed with the Clerk of Court. The data sample is based on all Judicial Foreclosure cases terminated by decree or dismissal (cases terminated by bankruptcy are not included) in a month. Each case is examined to determine the number of days between filing and termination with the periods that a case may have been in bankruptcy subtracted. Adding the total days of all of the cases minus bankruptcy periods and dividing by the total number of cases calculates the average. In the following chart, all types of Judicial Foreclosure cases are included.

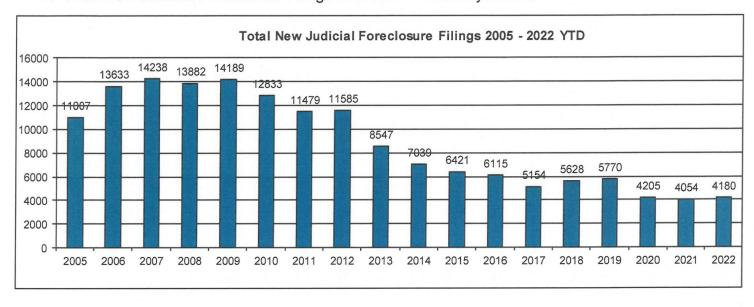




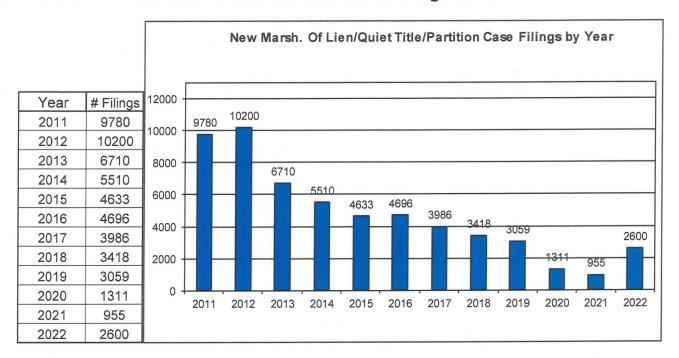
Total New Judicial Foreclosure Filings

The following charts are provided as a historical view of new judicial foreclosure filings.

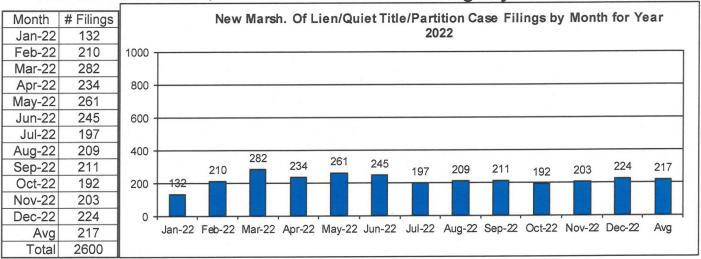
- 1. Total New Judicial Foreclosure Filings from 2005 2022 by year
- 2. Total New Marsh of Lien/Quiet Title/Partition Filings from 2011 2022 by month
- 3. Total New Tax Lien & Tax Certificate Filings for 2011 2022 by month
- 4. Total New Judicial Foreclosure Filings from 2011 2022 by month



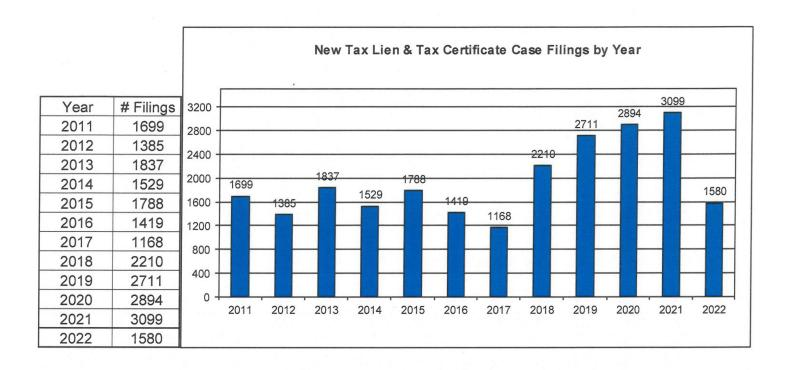
New Marsh of Lien/Quiet Title/Partition Case Filings for Years 2011 - 2022 YTD



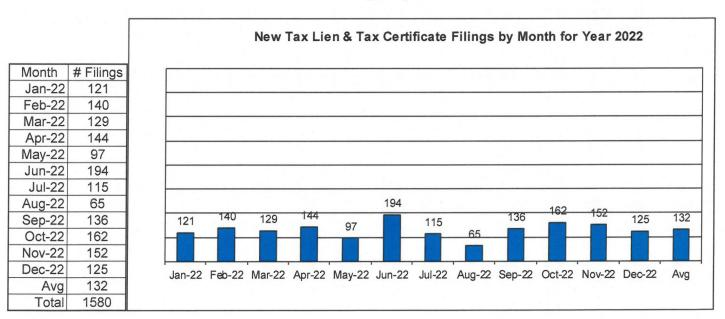
New Marsh of Lien/Quiet Title/Partition Case Filings by month for 2022 YTD



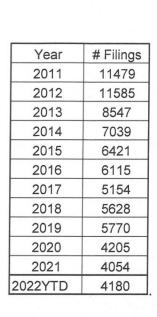
New Tax Lien & Certificate Filings for Years 2011 – 2022 YTD

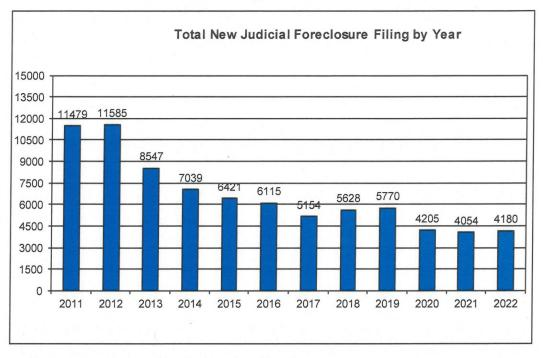


New Tax Lien & Certificate Filings by Month for Year 2022 YTD

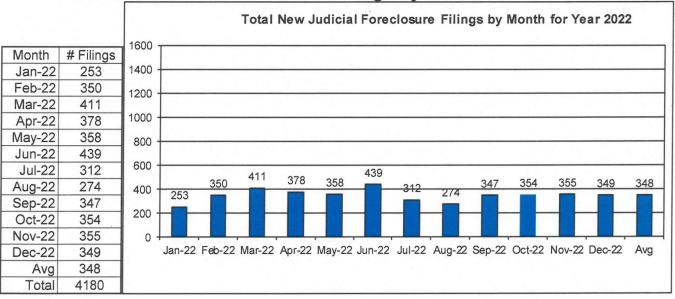


Total New Judicial Foreclosure Filings Years 2011 – 2022 YTD





Total New Judicial Foreclosure Filings by Month for Year 2022 YTD



Magistrate's Monthly Reports

The Magistrates' Monthly Report consists of 5 reports. Below is a description of each.

Magistrate's Monthly Supplemental Journal Entry Report (R415)

Retrieves total number of supplemental entries and Decrees of Confirmation of Sheriff's sale created during a specific period. A supplemental entry is any journal created by a magistrate, which does not close out a case. For example, any magistrate's order (MG) setting a hearing, any journal entry (JE) ruling on a motion, journals confirming Sheriff's sales, etc.).

Magistrate's Full Disposition Count by Magistrate Report (R413)

Retrieves total number of cases disposed of during a specific period. The dispositions are grouped by Magistrate and then broken down by the type of disposition (i. e. Default, Dismissed with Prejudice, Dismissed without Prejudice, etc.) This report can be printed three different ways. Including tax cases (Full Dispositions), excluding tax cases (Non-Tax Dispositions), and Tax cases only (Tax Dispositions).

Magistrate's Monthly Cases Referred/Reinstated Report (R418)

Retrieves newly filed cases referred to the Magistrates Dept. and cases previously disposed by the Magistrates Dept. that are reinstated and re-referred to the magistrates. The cases are separated by Tax (filing code 1465; Tax Judicial Foreclosure & 1466; Tax Certificate Judicial Foreclosure) and Non-Tax (1460; Judicial Foreclosure Marsh. Of Lien, 1480; Partition, 1470; Quiet Title, misc. (i. e. 1391; Contract Other, etc.).

Magistrate's Monthly Hearing Totals Report (R3146)

Retrieves total number of hearings held during one month. The hearings are grouped by Magistrate and then broken down by what type hearing was held (i. e. Default, Pretrial, etc.).

Magistrate's Monthly Case Load Report (R3147)

Retrieves individual caseload totals for individual magistrates during a specific period. The cases are grouped by magistrate and then broken down by case type (i. e. tax judicial foreclosure, tax certificate judicial foreclosure and non-tax judicial foreclosure).

DATE: 01/11/2023 TIME: 8:41 AM OFFICE OF THE MAGISTRATES
MAGISTRATE'S MONTHLY SUPPLEMENTALS BY CASE
REPORTING PERIOD: DECEMBER 2022

PAGE: 1 CMSR415D

SUPPLEMENTALS	
AUGUSTYN	101
BUCHA	299
DAY	271
DYKE	158
GOZELANCZYK	150
HEGYES	163
JACKSON	198
JACKSON	220
KLEIN	85
LUCAS	138
LUNSFORD	190
UNACCOUNTED FOR	0
TOTAL	1973
CONFIRMATIONS	
TOTAL	1

U10.3

OFFICE OF THE MAGISTRATES

Full Disposition Count by Magistrate REPORTING PERIOD: FROM 12/01/2022 TO 12/31/2022

Decrees

Dismissals

Bankruptcy

Ref. Vacated

Grand Total

Defaults Other Court Trial

310

98 193 19

161

10

0

481

PAGE: 1 CMSR413

MagID	Dispose Type	Tax Cert.	Tax Treas.	Total
KCA	Bank Def Dism Ref. Vacate Court Trial Other	0 0 0 0	0 0 0 0 0	0 8 4 0 2
MAG'S	TOTAL	1	9	<u>25</u>
SMB	Bank Def Dism Ref. Vacate Court Trial	0 3 0 0 0	0 0 5 0 0 20	0 10 17 0 4 21
MAG'S T		3	25	<u>52</u>
CD MAG'S T	Bank Def Dism Ref. Vacate Court Trial Other	0 0 0 0 0	0 0 5 0 0 6	0 6 13 0 0 7 26
WING 5 I	OIAL			20
JTD MAG'S T	Bank Def Dism Ref. Vacate Court Trial Other	0 1 0 0 0 0	0 0 6 0 0 5	0 7 17 0 0 8 32
BSG MAG'S T	Bank Def Dism Ref. Vacate Court Trial Other	0 1 0 0 0 0	0 0 0 0 0 15 15	1 10 13 0 0 21 45
DKH	Bank Def Dism Ref. Vacate Court Trial Other	0 0 1 0 0 0	1 0 4 0 0 16 21	5 4 21 0 0 17
MAG'S T	<u>OTAL</u>		21	<u>47</u>
ARJ MAG'S T	Bank Def Dism Ref. Vacate Court Trial Other	0 1 1 0 0 0	0 2 8 0 0 22 32	1 10 24 0 0 27 <u>62</u>
JLJ WARE 1997 - 2023	Bank Def Dism	0 0 0	1 0 8	1 15 18

DATE: 01/11/2023

TIME: 8:42 AM

- 7	7	ı).

OFFICE OF THE MAGISTRATES Full Disposition Count by Magistrate REPORTING PERIOD: FROM 12/01/2022 TO 12/31/2022

PAGE: 2 CMSR413

MagID	Dispose Type	Tax Cert.	Tax Treas.	Total
	Ref. Vacate	0	0	0
	Court Trial	0	0	0
	Other	0	21	26
MAG'S	TOTAL	0	30	<u>60</u>
MK				
IVIN	Bank	0	0	1
	Def	2	0	14
	Dism	0	0	8
	Ref. Vacate	0	0	0
	Court Trial	0	0	8
	Other	0	9	10
MAG'S 1		2	9	41
PL	Bank Def	0	0 0	0
				11
	Dism Ref. Vacate	1	2	0
	Court Trial	0	0	1
	Other	0	24	24
MAG'S T		1	26	44
GL				
	Bank	0	1	1
	Def	0	0	6
	Dism	2	1	15
	Ref. Vacate	0	0	0
	Court Trial	0	0	4
	Other	0	18	21
MAG'S T	OTAL	2	20	<u>47</u>

DATE: 01/11/2023

TIME: 8:42 AM

DATE: 01/11/2023 **TIME:** 08:42 AM

OFFICE OF THE MAGISTRATES
MAGISTRATE'S MONTHLY REF/REIN CASES
FROM 12/01/2022 TO 12/31/2022

CMSR418

MAGISTRATE		NEW REFE		T-4-1	T T	REINSTA		Total
	Tax Treas.	Tax Cert.	Non-Tax	Total	Tax Treas.	Tax Cert.	Non-Tax	Total
AUGUSTYN/KEVIN/C	11	0	15	26	0	0	2	2
BUCHA/STEPHEN/M	11	0	17	28	0	0	1	1
DAY/CHRISTOPHER/	14	0	27	41	0	0	0	0
DYKE/JOHN/T	15	0	22	37	0	0	0	0
GOZELANCZYK/BRIAN/S	15	0	27	42	0	0	1	1
HEGYES/DEAN/K	9	0	26	35	0	0	2	2
JACKSON/AMY/R	9	0	30	39	0	0	1	1
JACKSON/JIM/L	11	2	18	31	0	0	2	2
KLEIN/MONICA/	14	0	16	30	0	0	0	0
LUCAS/PAUL/	8	0	20	28	0	0	2	2
LUNSFORD/GINA/	11	0	31	42	1	0	4	5
TOTAL	128	2	249	379	1	0	15	16
COMBINED TOTAL 395								

COMBINED TOTAL

395

OFFICE OF THE MAGISTRATES MAG MONTHLY HEARING TOTALS

DATE: 01/11/2023 TIME: 08:42 AM Reporting Period: December 2022 PAGE: 1 CMSR3146

		Monthly Hearing Total	388
AUGUSTYN			
Default Hearings	0		
Tax Hearings Pretrials	0 17		
TOTAL:	17		
BUCHA			
Default Hearings	0		
Tax Hearings	0		
Pretrials	86		
TOTAL:	86		
DAY			
Default Hearings	0		
Tax Hearings Pretrials	1 13		
TOTAL:	14		
DYKE			
Default Hearings	2		
Tax Hearings	1		
Pretrials	27		
TOTAL:	30		
GOZELANCZYK			
Default Hearings	0		
Tax Hearings	0		
Pretrials	12		
TOTAL:	12		
HEGYES			
Default Hearings	0		
Tax Hearings Pretrials	0 36		
Pretriais			
TOTAL:	36		
JACKSON			
Default Hearings	0		
Tax Hearings Pretrials	0 64		
TOTAL:	64		
JACKSON Default Hearings	^		
Default Hearings Tax Hearings	0		
Pretrials	44		
TOTAL:	44		
KLEIN			
Default Hearings	0		
Tax Hearings	0		
Pretrials	23		
TOTAL:	23		
LUCAS			
Default Hearings	0		
Tax Hearings	0		
Pretrials	31		

OFFICE OF THE MAGISTRATES

MAG MONTHLY HEARING TOTALS
Reporting Period: December 2022 DATE: 01/11/2023 TIME: 08:42 AM TOTAL: 31 LUNSFORD

PAGE: 2 CMSR3146

DATE: 01/11/2023 TIME: 8:43 AM Office of the Magistrates Magistrate's Monthly Case Load MONTH: DECEMBER 2022 PAGE: 1 CMSR3147

Magistrate Name	Non Tax Total	Tax Cert.	Tax Treas.	Total Tax	Total Cases
AUGUSTYN	92	3	55	58	150
BUCHA	155	5	98	103	258
DAY	152	8	62	70	222
DYKE	119	8	57	65	184
GOZELANCZYK	225	10	116	126	351
HEGYES	247	15	132	147	394
JACKSON	205	9	100	109	314
JACKSON	203	11	110	121	324
KLEIN	173	12	124	136	309
LUCAS	165	8	98	106	271
LUNSFORD	171	6	77	83	254
WEISS	0	0	1	1	1
1	Non Tax Total: 1907 Cert.	Tax Total: 95 Tax Tr	reas. Total: 1030 Tota	1 Tax: 1125 Tot	tal Cases: 3032

Report CMSR1062 - Judicial Foreclosure Statistics by Judge

Report CMSR1062 provides a list of judicial foreclosure case activity for each Judge. The report identifies how many cases were pending at the beginning of the period. The new cases filed and cases that were transferred in or reactivated are added to the number pending at the beginning of the period. It then shows the type and number of terminations for the period. The total terminations are subtracted from the total pending which provides the pending at the end of the period.

DATE: 01/11/2023 TIME: 08:38 AM Foreclosure Statistics by Judge Reporting Period: December 2022

PAGE: 1 CMSR1062

Judge									
AMBROSE, DICK Pending at Beg of Period	Ħ	New Cases Filed	Cases Tra	nsferred In / Reactiv	vated	Tota			
Terminations Bankruptcy 0	Default 0	RefVacated 0	Court Trial	Dismiss 0	Other 0	Total			
				Total Pending at I	End of Period	1			
BELL, RICHARD A Pending at Beg of Period 95		New Cases Filed	Cases Tra	Cases Transferred In / Reactivated					
Terminations Bankruptcy 0	Default 2	RefVacated 0	Court Trial	Dismiss 3	Other 5	Total 10			
				End of Period	100				
CALABRESE, DEENA R Pending at Beg of Period 124		New Cases Filed 10	Cases Tra	nsferred In / Reactiv 0	ated	Total 134			
Terminations Bankruptcy 1	Default 7	RefVacated 0	Court Trial 0	Dismiss 3	Other 7	Total 18			
				Total Pending at H	End of Period	116			
CALLAHAN, KENNETH R Pending at Beg of Period 100 Terminations		New Cases Filed 4	Cases Trai	nsferred In / Reactiv 0	ated	Total 104			
Bankruptcy I	Default 0	RefVacated 0	Court Trial	Dismiss 0	Other 103	Total 104			
				Total Pending at E	and of Period	0			
CLANCY, MAUREEN Pending at Beg of Period 58		New Cases Filed 6	Cases Tran	ated	Total 64				
Terminations Bankruptcy 1	Default 1	RefVacated 0	Court Trial 0	Dismiss 2	Other 4	Total 8			
				Total Pending at E	nd of Period	56			
COLLIER-WILLIAMS, CASSANDRA Pending at Beg of Period 85		New Cases Filed 5	Cases Tran	nsferred In / Reactiva 0	ated	Total 90			
Terminations Bankruptcy 0	Default 5	RefVacated 0	Court Trial	Dismiss 0	Other 3	Total 8			
				Total Pending at E	nd of Period	82			
CORRIGAN, BRIAN J Pending at Beg of Period 85		New Cases Filed 14	Cases Tran	sferred In / Reactive	ated	Total 102			
Terminations Bankruptcy 0	Default 2	RefVacated 0	Court Trial	Dismiss 5	Other 6	Total 13			
				Total Pending at E	nd of Period	89			

DATE: 01/11/2023 TIME: 08:38 AM Foreclosure Statistics by Judge Reporting Period: December 2022

PAGE: 2 CMSR1062

Judge							
	g at Beg of Period 48		New Cases Filed 10	Cases Tra	Total 59		
Terminations	Bankruptcy 0	Default 2	RefVacated 0	Court Trial 0	Dismiss 3	Other 4	Total
					Total Pending at l	End of Period	50
	g at Beg of Period 86		New Cases Filed 13	Cases Tra	nsferred In / Reactiv	ated	Total 100
Terminations	Bankruptcy 0	Default 5	RefVacated 0	Court Trial 0	Dismiss 5	Other 6	Total 16
					Total Pending at I	End of Period	84
GALL, STEVEN E Pending Terminations	g at Beg of Period 84		New Cases Filed 10	Cases Trai	Cases Transferred In / Reactivated 3		
	Bankruptcy 0	Default 1	RefVacated 0	Court Trial 0	Dismiss 2	Other 9	Total 12
×					Total Pending at F	and of Period	85
GALLAGHER, HOLLIE L Pending at Beg of Period 56			New Cases Filed	Cases Tran	nsferred In / Reactive	ated	Total 67
Terminations	Bankruptcy 0	Default 1	RefVacated 0	Court Trial 0	Dismiss 3	Other 1	Total 5
					Total Pending at E	nd of Period	62
-	ANN at Beg of Period 109	1	New Cases Filed 19	Cases Tran	ated	Total 128	
Terminations	Bankruptcy 0	Default 2	RefVacated 0	Court Trial	Dismiss 3	Other 6	Total 11
					Total Pending at E	nd of Period	117
-	ON M at Beg of Period 107	. 1	New Cases Filed 6	Cases Tran	sferred In / Reactive	nted	Total 113
Terminations	Bankruptcy 0	Default 3	RefVacated 0	Court Trial 0	Dismiss 2	Other 10	Total 15
					Total Pending at E	nd of Period	98
	at Beg of Period	1	New Cases Filed	Cases Tran	sferred In / Reactive	ited	Total 126
Terminations	Bankruptcy 1	Default 5	RefVacated 0	Court Trial	Dismiss 8	Other 10	Total 24
					Total Pending at En	nd of Period	102

DATE: 01/11/2023 TIME: 08:38 AM Foreclosure Statistics by Judge Reporting Period: December 2022

PAGE: 3 CMSR1062

Judge									
Pending at Be	eg of Period 101		New Cases Filed 12	Cases Tra	ses Transferred In / Reactivated 0				
Terminations	Bankruptcy 0	Default 6	RefVacated 0	Court Trial 0	Dismiss 2	Other 3	Total 11		
					Total Pending at	End of Period	102		
JONES, WANDA C Pending at Be	eg of Period 112		New Cases Filed 3	Cases Tra	nsferred In / Reactiv	vated	Total 115		
Terminations	Bankruptcy 0	Default 0	RefVacated 0	Court Trial	Dismiss 3	Other 112	Total 115		
					Total Pending at 1	End of Period	0		
KELLEY, KEVIN J Pending at Beg of Period 0 Terminations]	New Cases Filed 8	Cases Trai	nsferred In / Reactiv 106	vated	Total 114		
	Bankruptcy 0	Default 5	RefVacated 0	Court Trial 0	Dismiss 6	Other 6	Total 17		
					Total Pending at I	End of Period	97		
KILBANE, ASHLEY Pending at Beg of Period 79		1	New Cases Filed	Cases Tran	nsferred In / Reactiv	ated	Total 92		
Terminations F	Bankruptcy 0	Default 0	RefVacated 0	Court Trial 0	Dismiss 1	Other 5	Total 6		
					Total Pending at I	End of Period	86		
MAJER, MARK R Pending at Be	g of Period 63	New Cases Filed Cases Transferred In / Reactivated 12 0							
Terminations E	Bankruptcy 0	Default 4	RefVacated 0	Court Trial 0	Dismiss 3	Other 1	Total 8		
					Total Pending at E	and of Period	67		
MATIA, DAVID T Pending at Beg	g of Period 117	1	New Cases Filed	Cases Tran	sferred In / Reactive	ated	Total 126		
Terminations B	Bankruptcy 0	Default 3	RefVacated 0	Court Trial	Dismiss 4	Other 3	Total 10		
					Total Pending at E	and of Period	116		
MCCORMICK, TIMOTHY Pending at Beg	g of Period 70	Ν	Jew Cases Filed	Cases Tran	sferred In / Reactive	ated	Total 81		
Terminations B	Bankruptcy 0	Default 5	RefVacated 0	Court Trial	Dismiss 1	Other 6	Total 12		
					Total Pending at E	nd of Period	69		

DATE: 01/11/2023 TIME: 08:38 AM Foreclosure Statistics by Judge Reporting Period: December 2022

PAGE: 4 CMSR1062

Judge							· \		
Pendin	g at Beg of Period 4		New Cases Filed 0	Cases Tra	nsferred In / Reactiv	vated	Total 4		
Terminations	Bankruptcy 0	Default 0	RefVacated 0	Court Trial	Dismiss 0	Other 0	Total 0		
					Total Pending at 1	End of Period	4		
	T g at Beg of Period 77	1	New Cases Filed	Cases Tra	nsferred In / Reactiv	vated	Total 91		
Terminations	Bankruptcy 0	Default 3	RefVacated 0	Court Trial 0	Dismiss 3	Other 10	Total 16		
					Total Pending at I	End of Period	75		
MIDAY, SHERRIE Pending Terminations	g at Beg of Period 107	ו	New Cases Filed 7	Cases Trai	Cases Transferred In / Reactivated 0				
	Bankruptcy 0	Default 3	RefVacated 0	Court Trial 0	Dismiss 4	Other 5	Total 12		
					Total Pending at F	End of Period	102		
D'DONNELL, JENNIFER Pending at Beg of Period 0		1	New Cases Filed	Cases Tran	Cases Transferred In / Reactivated 97				
Terminations	Bankruptcy 3	Default 1	RefVacated 0	Court Trial	Dismiss 7	Other 0	Total 11		
					Total Pending at E	End of Period	96		
	g at Beg of Period 65	1	New Cases Filed	Cases Trar	ated	Total 78			
Terminations	Bankruptcy 0	Default 1	RefVacated 0	Court Trial 0	Dismiss 5	Other 3	Total 9		
					Total Pending at E	and of Period	69		
	g at Beg of Period 79	Ŋ	Jew Cases Filed	Cases Tran	asferred In / Reactive	ated	Total 90		
Terminations	Bankruptcy 0	Default 1	RefVacated 0	Court Trial	Dismiss 2	Other 10	Total 13		
					Total Pending at E	nd of Period	77		
	g at Beg of Period 76	N	lew Cases Filed 8	Cases Tran	sferred In / Reactive	ated	Total 86		
Terminations	Bankruptcy 1	Default 1	RefVacated 0	Court Trial	Dismiss 5	Other 3	Total 10		
					Total Pending at E	nd of Period	76		

DATE: 01/11/2023 TIME: 08:38 AM Foreclosure Statistics by Judge Reporting Period: December 2022

PAGE: 5 CMSR1062

Judge						10					
	t Beg of Period 51		New Cases Filed 10	Cases Tra	insferred In / Reactive 2	vated	Total 63				
Terminations	Bankruptcy 0	Default 1	RefVacated 0	Court Trial 0	Dismiss 7	Other 2	Total 10				
					Total Pending at	End of Period	53				
	RICKLAND Beg of Period 109		New Cases Filed 5	Cases Trai	nsferred In / Reactiv	vated	Total 116 Total 15 101 Total 13 Total 18 95 Total 96 Total 13 83				
Terminations	Bankruptcy 1	Default 0	RefVacated 0	Court Trial 0	Dismiss 5	Other 9					
					Total Pending at End of Period						
SANTOLI, ANDREW J. Pending at Terminations	Beg of Period 104		New Cases Filed 9	Cases Trai	nsferred In / Reactiv 0	rated					
Terminations	Bankruptcy 0	Default 5	RefVacated 0	Court Trial 0	Dismiss 1	Other 12					
					Total Pending at I	End of Period	95				
SHAUGHNESSY, MICHAEL P Pending at Beg of Period 79			New Cases Filed 14	Cases Tran	nsferred In / Reactiv	ated					
Terminations	Bankruptcy 0	Default 3	RefVacated 0	Court Trial	Dismiss 2	Other 7					
					Total Pending at F	End of Period	83				
	Beg of Period 38		New Cases Filed 6								
Terminations	Bankruptcy 0	Default 0	RefVacated 0	Court Trial	Dismiss 0	Other 2	Total 2				
					Total Pending at E	and of Period	43				
	Beg of Period 117	-	New Cases Filed 8	Cases Tran	nsferred In / Reactive	ated	Total 126				
Terminations	Bankruptcy 1	Default 6	RefVacated 0	Court Trial	Dismiss 7	Other 5	Total 19				
					Total Pending at E	nd of Period	107				
	IN Beg of Period 61		New Cases Filed 12	Cases Tran	sferred In / Reactive	ated	Total 73				
Terminations	Bankruptcy 0	Default 4	RefVacated 0	Court Trial 0	Dismiss 7	Other 2	Total 13				
					Total Pending at E	nd of Period	60				

DATE: 01/11/2023 TIME: 08:38 AM Foreclosure Statistics by Judge Reporting Period: December 2022

PAGE: 6 CMSR1062

Judge			VI,							
Pendin	g at Beg of Period 85		New Cases Filed 8	Cases Tra	Cases Transferred In / Reactivated 0					
Terminations	Bankruptcy 0	Default 6	RefVacated 0	Court Trial	Dismiss 7	Other 2	Total 15			
					Total Pending at I	End of Period	78			
TURNER, DEBORAH M Pending at Beg of Period 99 Terminations			New Cases Filed 9	Cases Trai	Cases Transferred In / Reactivated 0					
Terminations	Bankruptcy 0	Default 2	RefVacated 0	Court Trial 0	Dismiss 7	Other 7	Total 16			
					Total Pending at E	End of Period	92			
VODREY, WILLIAM F. B. Pending at Beg of Period 117		9	New Cases Filed Cases Transferred In / Reactivated 11 1							
Terminations	Bankruptcy 0	Default 1	RefVacated 0	Court Trial 0	Dismiss 6	Other 11	Total 18			
					Total Pending at E	End of Period	111			

Monthly Summary

MONTHLY SUMMARY December 2022

TRIALS

	TRIALS ASSIGNED JURY COURT PENDING															
NI 4 NA E	DEAD	September 1999			OI.						DYCD	OT.			TOT	+
NAME	PEND	CV	CR	TOT	CV	CR	TOT	CV	CR	TOT	DISP	CV	FR	CR	TOT	
Richard A. Bell	392	43	27	70	0	2	2	0	0	0	74	172	98	118	388	+ 4
Deena R. Calabrese	459	38	39	77	0	0	0	0	0	0	85	175	116	160	451	+ 8
Maureen Clancy	358	41	29	70	0	1	1	0	0	0	55	193	56	124	373	- 15
Cassandra Collier-Willia	481	39	37	76	0	0	0	0	0	0	46	214	78	219	511	- 30
Brian J. Corrigan	541	43	27	70	0	2	2	0	1	1	77	304	85	145	534	+ 7
Peter J. Corrigan	491	38	29	67	0	2	2	0	0	0	69	261	50	178	489	+ 2
Nancy A. Fuerst	407	40	26	66	0	0	0	0	0	0	64	232	84	93	409	- 2
Steven E. Gall	476	43	40	83	0	1	1	0	0	0	71	204	83	201	488	- 12
Hollie L. Gallagher	362	35	22	57	0	0	0	0	0	0	32	214	62	111	387	- 25
Kelly A. Gallagher	411	38	26	64	0	0	0	0	0	0	58	208	116	93	417	- 6
Shannon M. Gallagher	445	42	29	71	0	0	0	0	0	0	81	221	96	118	435	+ 10
Daniel Gaul	519	38	23	61	0	2	2	0	0	0	81	226	102	171	499	+ 20
Emily Hagan	467	40	32	72	1	1	2	0	0	0	78	200	102	159	461	+ 6
Kevin J. Kelley	523	27	25	52	0	0	0	0	0	0	50	199	97	229	525	- 2
Ashley Kilbane	435	40	21	61	0	0	0	0	1	1	58	199	85	154	438	- 3
Mark R. Majer	521	42	54	96	0	0	0	0	0	0	49	239	66	263	568	- 47
David T. Matia	402	40	33	73	0	0	0	0	0	0	53	201	116	105	422	- 20
Timothy McCormick	408	44	33	77	0	0	0	1	0	1	82	233	69	101	403	+ 5
William T. McGinty	477	46	31	77	0	0	0	0	2	2	82	246	75	151	472	+ 5
Sherrie Miday	489	41	35	76	0	1	1	1	0	1	64	239	101	161	501	- 12
Jennifer O'Donnell	480	32	23	55	0	0	0	1	0	1	41	212	95	187	494	- 14
John P. O'Donnell	365	42	30	72	0	1	1	0	0	0	65	199	69	104	372	- 7
John J. Russo	351	39	30	69	0	1	1	0	1	1	64	174	76	106	356	- 5
Michael J. Russo	396	43	7	50	1	0	1	2	0	2	56	204	75	111	390	+ 6
Nancy Margaret Russo	230	45	29	74	0	0	0	0	0	0	51	118	53	82	253	- 23
Shirley Strickland Saffold	532	44	27	71	0	1	1	0	0	0	78	222	101	202	525	+ 7
Andrew J. Santoli	453	41	31	72	0	0	0	0	0	0	82	222	95	126	443	+ 10
Michael P. Shaughnessy	378	43	28	71	0	0	0	1	0	1	76	172	82	119	373	+ 5
Brendan J. Sheehan	145	21	16	37	0	0	0	1	0	1	33	85	41	23	149	- 4
John D. Sutula	735	40	37	77	0	0	0	0	0	0	68	321	105	318	744	- 9
Kathleen Ann Sutula	509	39	34	73	0	0	0	1	0	1	57	234	59	232	525	- 16
Joan Synenberg	402	37	34	71	1	0	1	0 -	0	0	68	225	78	102	405	- 3
Deborah M. Turner	570	40	33	73	1	2	3	0	1	1	79	250	89	225	564	+ 6
William F.B. Vodrey	561	40	38	78	0	0	0	0	0	0	68	207	109	255	571	- 10
TOTALS	15171	1344	1015	2359	4	17	21	8	6	14	2195	7225	2864	5246	15335	- 164
						10.712		0		14		1225		0240		104

Year to Date Summary

SUMMARY FOR THE COURT January - December 2022

TRIALS

		A	SSIGN	ED		JU	RY	ALS C	OUR	T			PENL	OING		+
NAME	PEND	CV	CR	TOT	CV	CR	TOT	CV	CR	TOT	DISP	CV	FR	CR	TOT	-
Richard A. Bell	464	517	377	894	2	9	11	3	0	3	970	172	98	118	388	+ 76
Deena R. Calabrese	470	504	431	935	1	4	5	1	6	7	954	175	116	160	451	+ 19
Maureen Clancy	444	509	366	875	1	10	11	4	1	5	946	193	56	124	373	+ 71
Cassandra Collier-Willia	556	507	418	925	1	0	1	0	2	2	970	214	78	219	511	+ 45
Brian J. Corrigan	676	498	342	840	0	10	10	3	5	8	982	304	85	145	534	+ 142
Peter J. Corrigan	545	469	395	864	0	6	6	1	1	2	920	261	50	178	489	+ 56
Nancy A. Fuerst	489	479	345	824	1	6	7	0	3	3	904	232	84	93	409	+ 80
Steven E. Gall	560	491	428	919	2	3	5	1	1	2	991	204	83	201	488	+ 72
Hollie L. Gallagher	425	503	332	835	0	3	3	0	3	3	873	214	62	111	387	+ 38
Kelly A. Gallagher	526	508	366	874	0	4	4	2	7	9	983	208	116	93	417	+ 109
Shannon M. Gallagher	606	504	363	867	1	4	5	3	1	4	1038	221	96	118	435	+ 171
Daniel Gaul	581	506	384	890	0	10	10	0	3	3	972	226	102	171	499	+ 82
Emily Hagan	487	506	430	936	3	10	13	3	6	9	962	200	102	159	461	+ 26
Kevin J. Kelley	617	498	357	855	3	4	7	6	4	10	947	199	97	229	525	+ 92
Ashley Kilbane	590	499	373	872	0	7	7	6	6	12	1024	199	85	154	438	+ 152
Mark R. Majer	513	513	447	960	1	3	4	0	0	0	905	239	66	263	568	- 55
David T. Matia	476	501	370	871	0	8	8	4	2	6	925	201	116	105	422	+ 54
Timothy McCormick	456	509	375	884	2	4	6	5	3	8	937	233	69	101	403	+ 53
William T. McGinty	543	497	367	864	2	2	4	0	14	14	935	246	75	151	472	+ 71
Sherrie Miday	594	505	372	877	0	5	5	4	11	15	970	239	101	161	501	+ 93
Jennifer O'Donnell	409	512	351	863	1	6	7	5	0	5	778	212	95	187	494	- 85
John P. O'Donnell	451	510	400	910	3	13	16	3	4	7	989	199	69	104	372	+ 79
John J. Russo	401	488	357	845	0	4	4	0	4	4	890	174	76	106	356	+ 45
Michael J. Russo	492	485	329	814	3	5	8	5	1	6	916	204	75	111	390	+ 102
Nancy Margaret Russo	279	551	342	893	0	2	2	3	4	7	919	118	53	82	253	+ 26
Shirley Strickland Saffold	586	520	392	912	1	11	12	4	0	4	973	222	101	202	525	+ 61
Andrew J. Santoli	491	494	363	857	1	1	2	0	2	2	905	222	95	126	443	+ 48
Michael P. Shaughnessy	517	507	372	879	0	2	2	5	6	11	1023	172	82	119	373	+ 144
Brendan J. Sheehan	156	259	124	383	2	0	2	1	1	2	390	85	41	23	149	+ 7
John D. Sutula	735	502	536	1038	3	4	7	2	2	4	1029	321	105	318	744	- 9
Kathleen Ann Sutula	498	515	372	887	0	3	3	2	1	3	860	234	59	232	525	- 27
Joan Synenberg	473	494	337	831	2	2	4	3	0	3	899	225	78	102	405	+ 68
Deborah M. Turner	610	500	459	959	4	7	11	1	3	4	1005	250	89	225	564	+ 46
William F.B. Vodrey	628	497	427	924	0	8	8	2	1	3	981	207	109	255	571	+ 57
TOTALS	17344	16857	12799	29656	40	180	220	82	108	190	31665	7225	2864	5246	15335	+ 2009

Corrections/Adjustments