

## Statistics Report January 2023

Brendan J. Sheehan Administrative and Presiding Judge

## **TABLE OF CONTENTS**

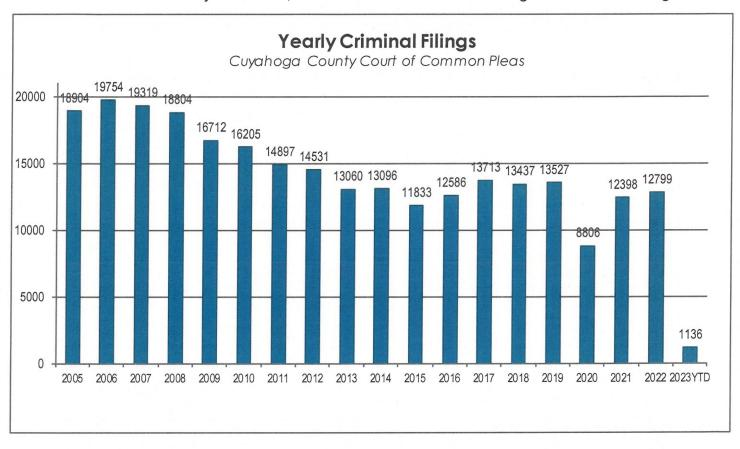
#### **Criminal Statistics**

Newly Filed, Re-Activated and Transferred in Cases	4
Yearly Criminal Terminations	5
Pending Criminal Cases End of Period	6
Clearance Rate	7
Arrest to Disposition Timeline	8
Average Arrest to Disposition Timeline (Jail Cases)	9
Average Arrest to Disposition Timeline (Non-Jail Cases)	10
Average Arrest to Disposition Timeline (Jail and Non-Jail Cases)	11
Yearly Average Arrest to Disposition Timeline	12
Indictments and Informations Filed With the Clerk of Courts	13
Bail Case Arraignment Activity	14
Overall Arraignment Statistics	15
Foreclosure Statistics	
Total Pending Judicial Foreclosure Cases Referred to Magistrates	17
Total Pending Tax Lien & Certificate Cases Referred to Magistrates	18
Percentage of Pending Judicial Foreclosure Cases By Filing Year	19
Judicial Foreclosure Clearance Rate Year 2023	20
Avg. Number of Days to Disp. (Excl. Bank. Stays & Tax Lien & Tax Cert.)	21
Avg. Number of Days to Disp. (Excl. Bank. Stays & Incl. Tax Lien & Tax Cert.)	22
Total New Judicial Foreclosure Filings	23
New Marsh of Lien/Quiet Title/Partition Case Filings for Years 2011 – 2023 YTD	24
New Marsh of Lien/Quiet Title/Partition Case Filings by month for 2023 YTD	24
New Tax Lien & Certificate Filings for Years 2011 – 2023 YTD	25
New Tax Lien & Certificate Filings by Month for Year 2023 YTD	25
Total New Judicial Foreclosure Filings Years 2011 – 2023 YTD	26
Total New Judicial Foreclosure Filings by Month for Year 2023 YTD	26
Magistrate's Monthly Reports	27
Report CMSR1062 - Judicial Foreclosure Statistics by Judge	35
Monthly Summary	41
Year to Date Summary	43
Corrections/Adjustments	45

## Criminal Case Statistics

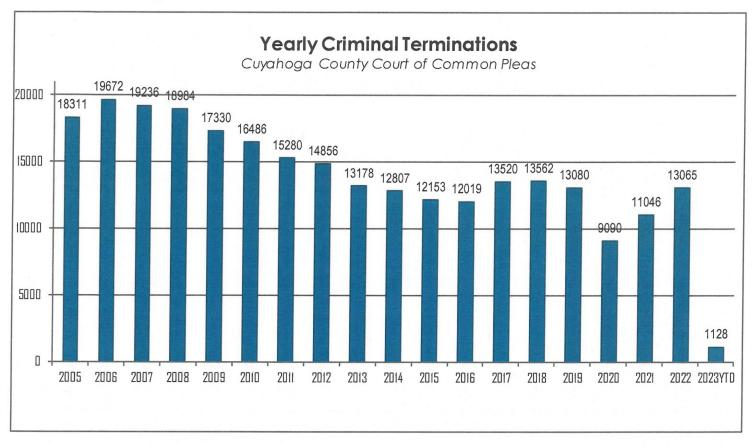
### Newly Filed, Re-Activated and Transferred in Cases

The following chart is a representation of all filed cases in Cuyahoga County Court of Common Pleas from 2005 – January 2023. Newly filed cases are defined as having been arraigned and assigned to a Judge. Re-activated cases are defined as cases where a defendant was unavailable for trial and has now become ready to proceed. Transferred cases are defined as cases moved from one judge's docket to another. This could be due to re-assignment to a Mental Health Judge or after additional information indicates that by Court rule, the case should have been assigned to another Judge.



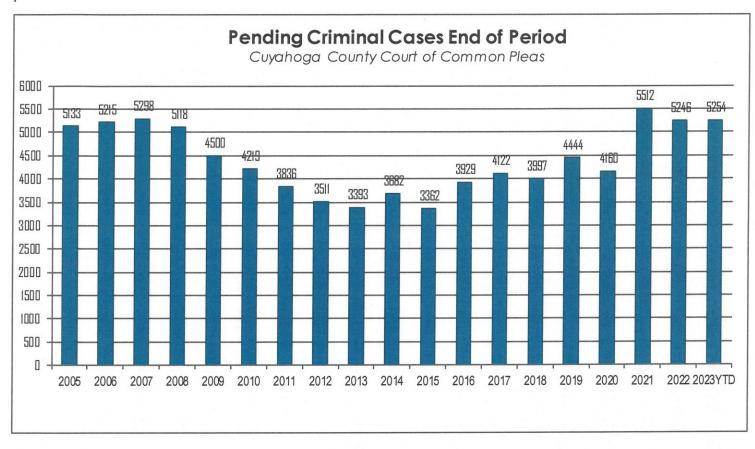
### **Yearly Criminal Terminations**

The following chart represents cases that have been terminated by the court from 2005 – January 2023. These cases have been terminated either by trial; plea, dismissal or a defendant is unavailable for trial or sentencing.



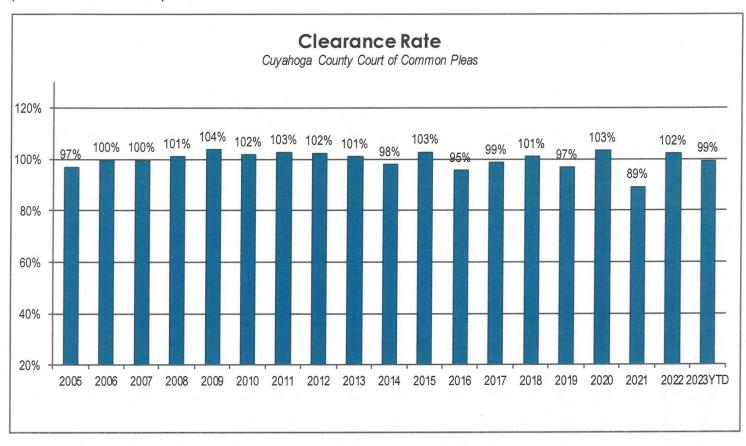
### Pending Criminal Cases End of Period

The following chart represents the total number of cases pending at the end of the reporting period from 2005 – January 2023. Pending criminal cases at the end of the period is determined by adding the total number of pending cases at the beginning of the reporting period, and all newly filed, reactivated and transferred in cases. The total number of cases terminated in the period is subtracted from the sum total pending at the beginning of the period to give the value pending at the end of the period.



#### Clearance Rate

The Clearance Rate is the total number of outgoing cases as a percentage of the number of incoming cases. Clearance rate measures whether the court is keeping up with its incoming caseload. If cases are not disposed in a timely manner, a backlog of cases awaiting disposition will grow. A Clearance Rate of 100% indicates that at least as many cases have been filed, reopened, or reactivated in a period have been disposed.



## Arrest to Disposition Timeline

Arrest to disposition timeline is a method to measure how felony cases flow through the Cuyahoga County Criminal Justice System. By capturing how long a case takes to move from stage to stage, we can examine where problems may exist and where potential improvements in case processing can be made.

The source data was extracted from the Cuyahoga County Court of Common Pleas Case Management System. The overall population of sample data was based on cases terminated in a given month excluding cases that have gone through diversion programs. A case is defined as a defendant and all charges involved in a single incident. The period for the extracted data is from January 2023.

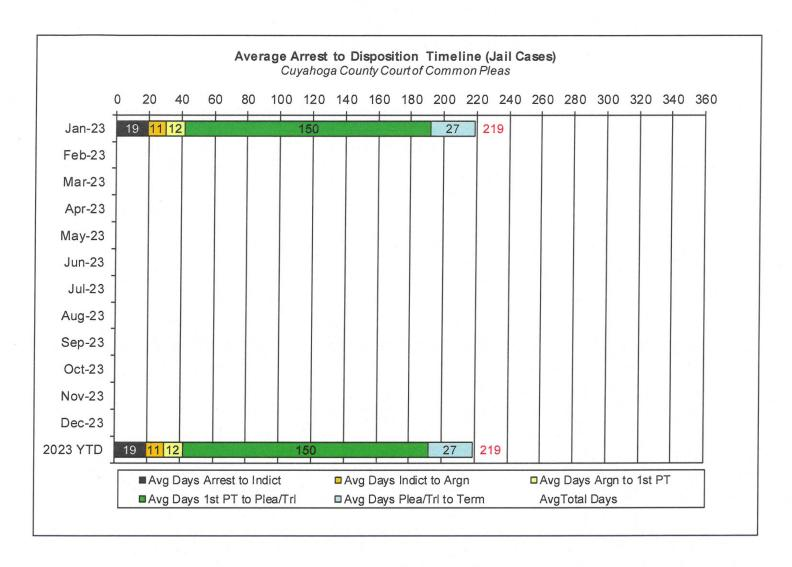
The stages examined were:

Arrest to Indictment
Indictment to Arraignment
Arraignment to 1st Pre-Trial
1st Pre-Trial to Plea/Trial
Plea/Trial to Termination

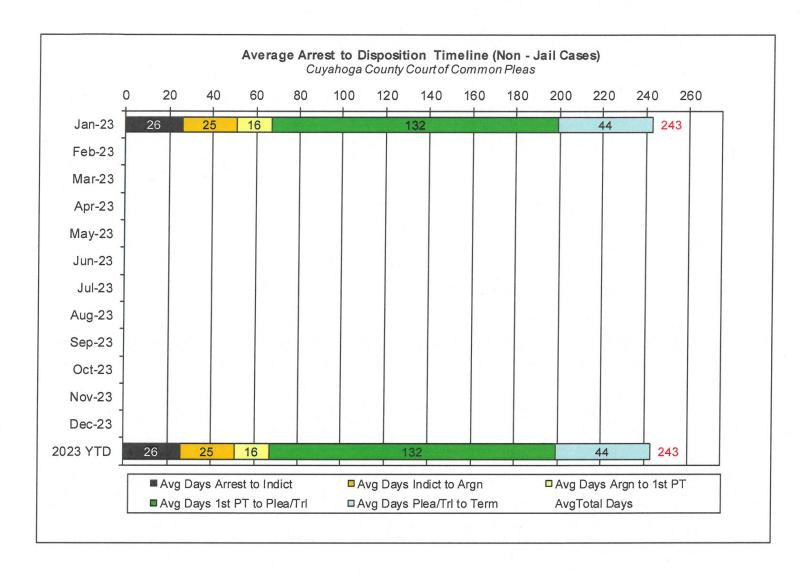
Due to the fact that each case may or may not have all of the stage date elements, a method to arrive at stage averages was applied. For a case to be included in the average for a stage there would need to be both dates for the given stage. A case would be included in the Arrest to Indictment stage if both arrest date and indictment date were available. This method was applied to each of the five stages. Next we calculated the total number of cases that met the date criteria for each of the ranges and also the total number of days between each date. To arrive at an average, the total number of days for each case in each range was calculated and divided by the total number of cases that met the date criteria. If a case had a time period or periods where the defendant was capiased or referred to the Psych Clinic, that amount of time was subtracted from the appropriate range. For re-indicted cases, the original arrest date is used.

The following three charts are for Jail, Non-Jail and combined Jail and Non-Jail cases. Jail and Non-Jail cases are defined by the posting of bond prior to plea or trial.

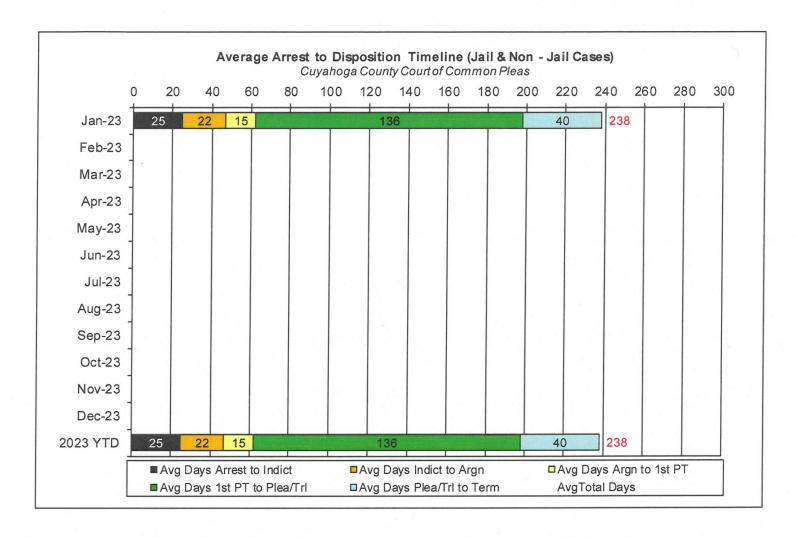
### Average Arrest to Disposition Timeline (Jail Cases)



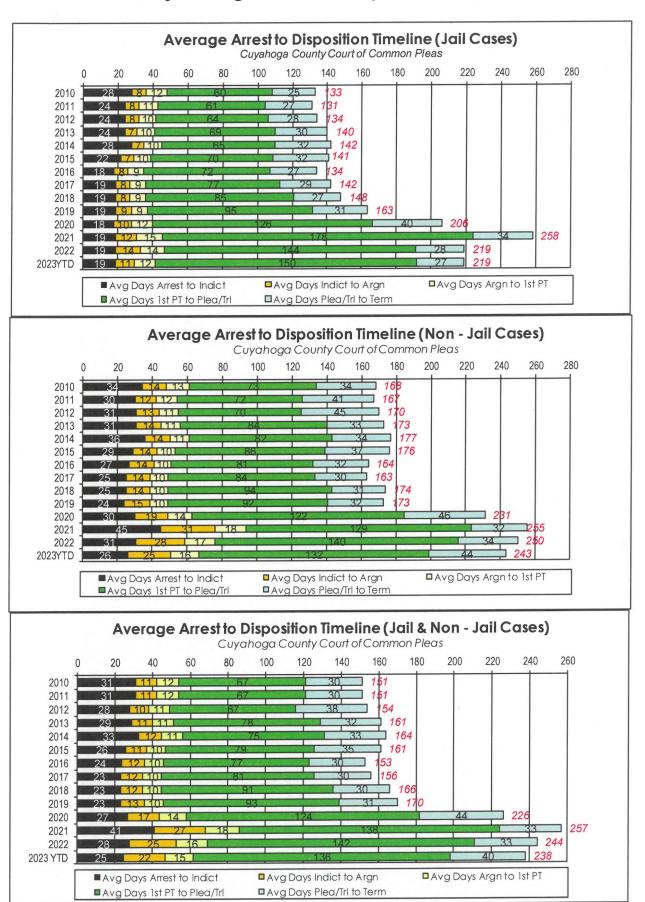
## Average Arrest to Disposition Timeline (Non-Jail Cases)



## Average Arrest to Disposition Timeline (Jail and Non-Jail Cases)

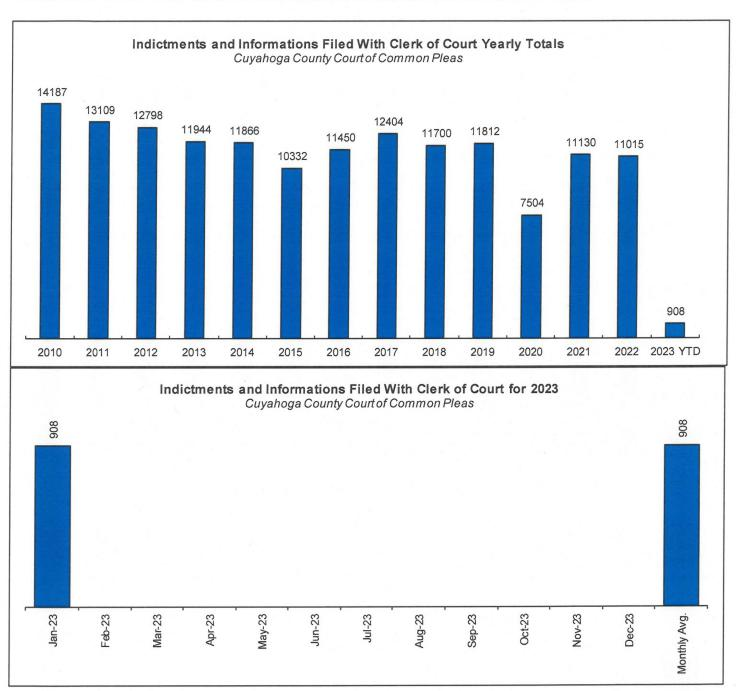


### Yearly Average Arrest to Disposition Timeline



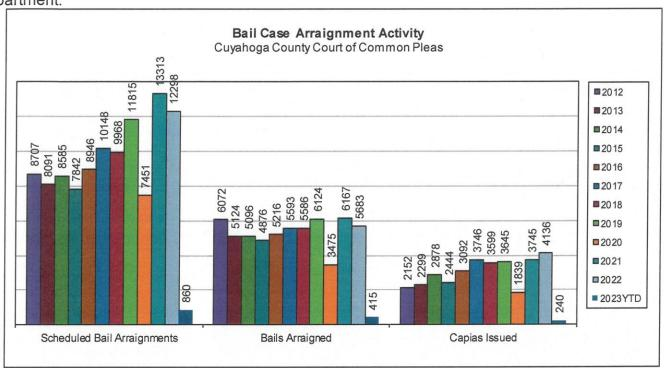
#### Indictments and Informations Filed With the Clerk of Courts

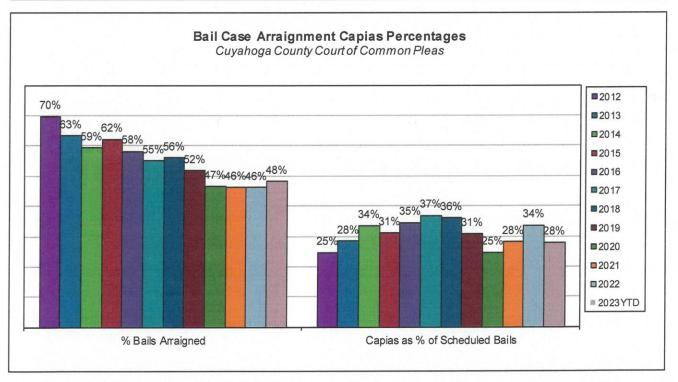
The following charts are reflective of Indictments and Informations filed with the Criminal Clerk of Courts from 2010. The source for this information was the Criminal Clerk's Office.



## Bail Case Arraignment Activity

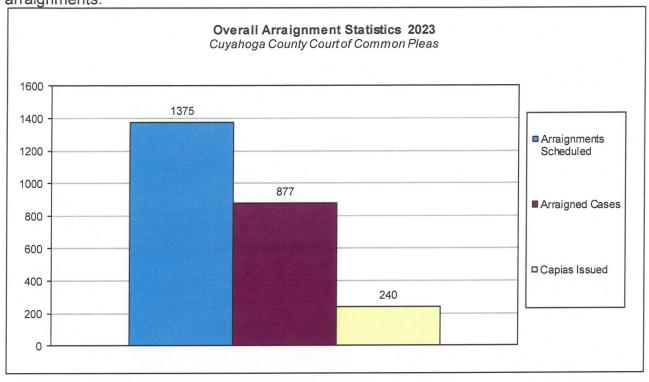
The following charts are reflective of arraignment activity where the defendant was not incarcerated at the time of arraignment. The source for this information was the Criminal Records Department.

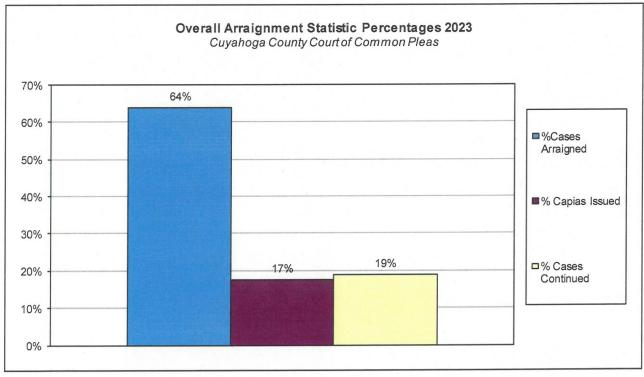




## **Overall Arraignment Statistics**

The arraignment statistics were provided by the Criminal Records Department. They are provided to give a representation of arraignment activity in the Court in 2023. These statistics include jail and non – jail arraignments.






# Judicial Foreclosure Statistics<sub>1</sub>

<sup>&</sup>lt;sup>1</sup> For clarification purposes, Foreclosure cases in this report are identified as Judicial Foreclosure filings (filing codes 1460 (Foreclosure Marsh. Of Lien), 1465(Tax Lien), 1466 (Tax Certificate), 1470 (Quiet Title), and 1480 (Partition)). These cases are different from Board of Revision Foreclosures, which are not reported here.

## Total Pending Judicial Foreclosure Cases Referred to Magistrates


The following chart is a display of the total number of pending Judicial Foreclosure cases referred to the Magistrates on specific dates. The table below shows the number of these cases pending from each year since 2012.



	As of:	2/8/2023							
Year									
2010		1						1	
2013		1				1			
2014		0							
2015		4							
2016		7							
2017		5					F1128 E15		
2018		14							
2019		48							
2020		52							
2021		249				1-1			
2022		2173	11 11 =4						
2023		414							
Total		2968							

## Total Pending Tax Lien & Certificate Cases Referred to Magistrates

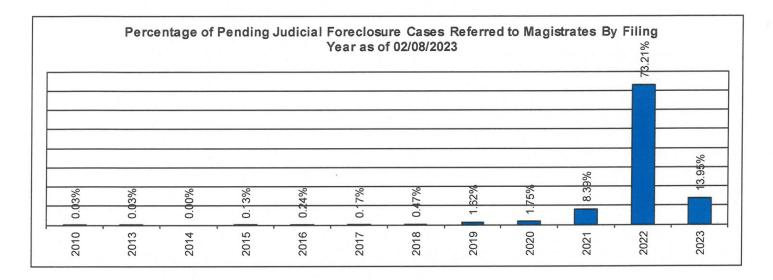
The following chart is a display of the number of pending tax Judicial Foreclosure cases referred to the Magistrates on specific dates. The table below shows the number of pending tax Judicial Foreclosure cases in each year since 2010.



	As of:	2/8/2023						
Year			7 1 7 7 1	100				
2010		1						1
2013		1						
2014	100	0						
2015		4						
2016		3						
2017		0						
2018		5						
2019		6						
2020		21						
2021		150						
2022		755						
2023		159						
Total		1105						

## Percentage of Pending Judicial Foreclosure Cases By Filing Year


The following chart is a representation of the total number of pending Judicial Foreclosure cases by filing year expressed as a percentage on a specific date. The table below is the supporting data for this chart.

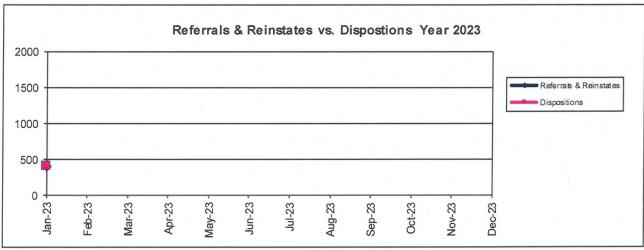


	As of:	2/8/2023	% of Total
Year			
2010		1	0.03%
2013		1	0.03%
2014		0	0.00%
2015		4	0.13%
2016		7	0.24%
2017		5	0.17%
2018		14	0.47%
2019		48	1.62%
2020		52	1.75%
2021		249	8.39%
2022		2173	73.21%
2023		414	13.95%
Total		2968	100.00%

#### Judicial Foreclosure Clearance Rate Year 2023

The Clearance Rate is the number of outgoing cases as a percentage of the number of incoming cases. Clearance rate measures whether the court is keeping up with its incoming caseload. If cases are not disposed in a timely manner, a backlog of cases awaiting disposition will grow. A Clearance Rate of 100% indicates that at least as many cases as have been filed, reopened, or reactivated in a period have been disposed.

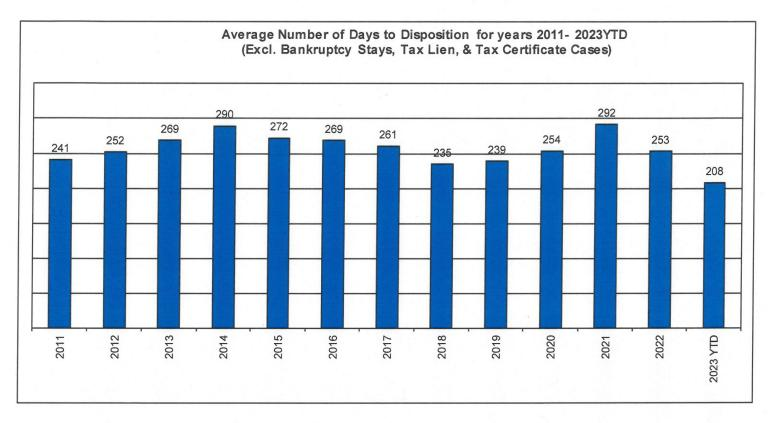


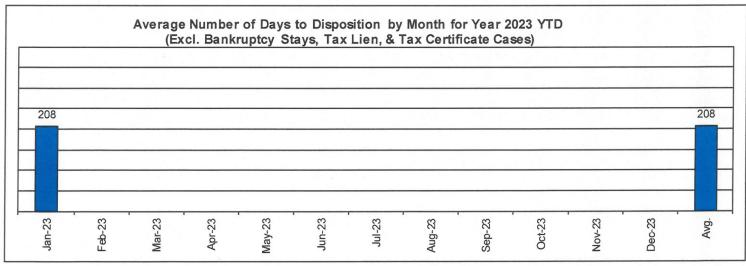


	Referrals &		Clearance
	Reinstates	Dispositions	Rate
Jan-23	403	408	101%
Feb-23			
Mar-23			
Apr-23			
May-23			
Jun-23			
Jul-23			
Aug-23			
Sep-23			
Oct-23			
Nov-23			
Dec-23			
Avg	403	408	101%
Total	403	408	

### Avg. Number of Days to Disp. (Excl. Bank. Stays & Tax Lien & Tax Cert.)

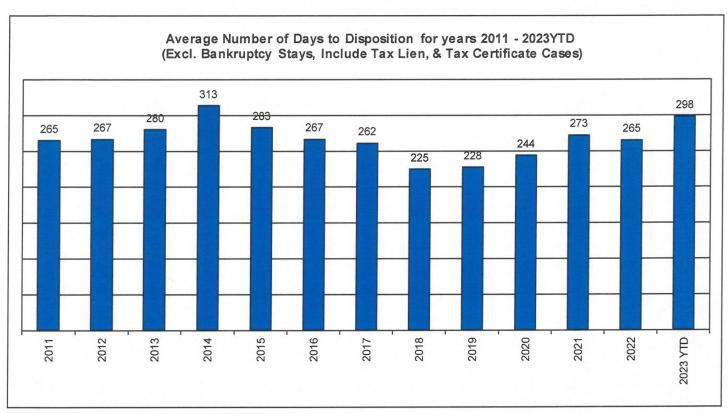
The average number of days to disposition is the number of days from filing to a final disposition entry being filed with the Clerk of Court. The data sample is based on all judicial foreclosure cases terminated by decree or dismissal (cases terminated by bankruptcy are not included) in a month. Each case is examined to determine the number of days between filing and termination with the periods that a case may have been in bankruptcy subtracted. Adding the total days of all of the cases minus bankruptcy periods and dividing by the total number of cases calculates the average. In the following chart, tax judicial foreclosure cases are excluded.

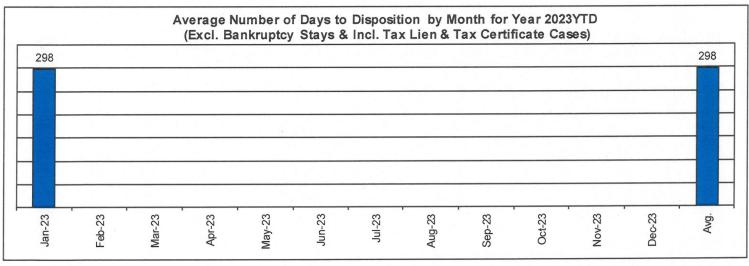




### Avg. Number of Days to Disp. (Excl. Bank. Stays & Incl. Tax Lien & Tax Cert.)

The average number of days to disposition is the number of days from filing to a final disposition entry being filed with the Clerk of Court. The data sample is based on all Judicial Foreclosure cases terminated by decree or dismissal (cases terminated by bankruptcy are not included) in a month. Each case is examined to determine the number of days between filing and termination with the periods that a case may have been in bankruptcy subtracted. Adding the total days of all of the cases minus bankruptcy periods and dividing by the total number of cases calculates the average. In the following chart, all types of Judicial Foreclosure cases are included.

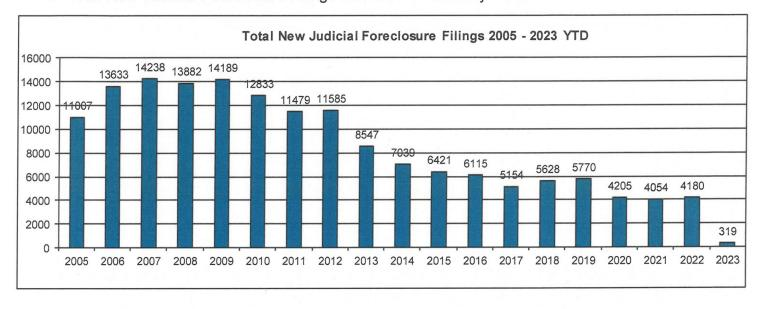




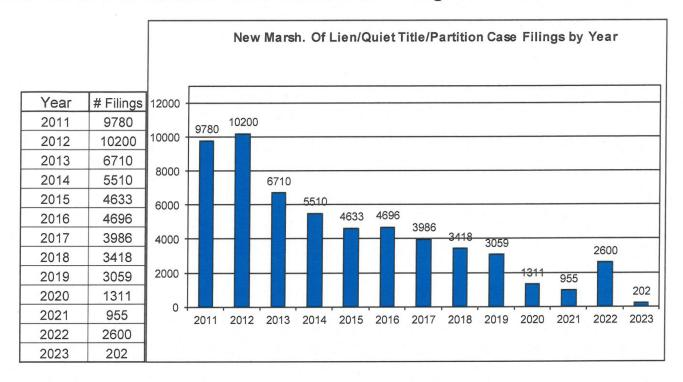
### Total New Judicial Foreclosure Filings

The following charts are provided as a historical view of new judicial foreclosure filings.


- 1. Total New Judicial Foreclosure Filings from 2005 2023 by year
- 2. Total New Marsh of Lien/Quiet Title/Partition Filings from 2011 2023 by month
- 3. Total New Tax Lien & Tax Certificate Filings for 2011 2023 by month
- 4. Total New Judicial Foreclosure Filings from 2011 2023 by month



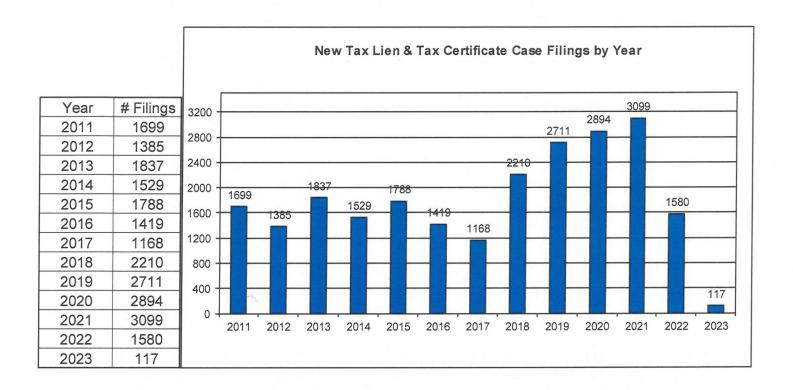
### New Marsh of Lien/Quiet Title/Partition Case Filings for Years 2011 - 2023 YTD




New Marsh of Lien/Quiet Title/Partition Case Filings by month for 2023 YTD



## New Tax Lien & Certificate Filings for Years 2011 – 2023 YTD

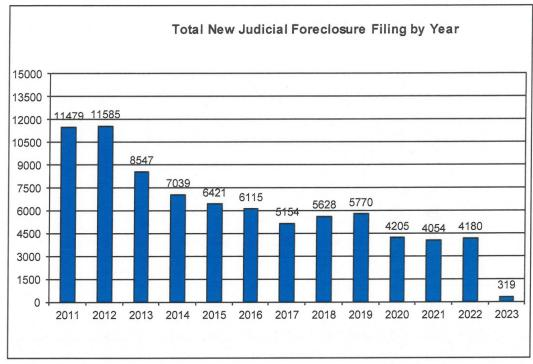


### New Tax Lien & Certificate Filings by Month for Year 2023 YTD

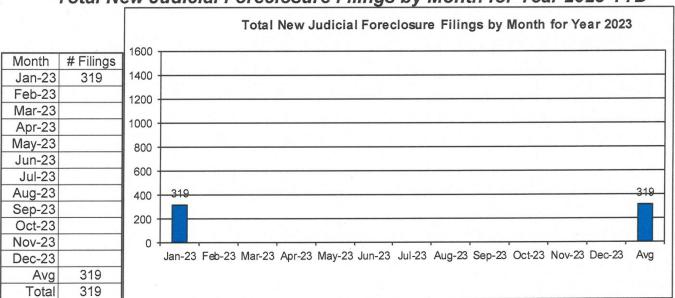


## Total New Judicial Foreclosure Filings Years 2011 – 2023 YTD





Total New Judicial Foreclosure Filings by Month for Year 2023 YTD



### Magistrate's Monthly Reports

The Magistrates' Monthly Report consists of 5 reports. Below is a description of each.

#### Magistrate's Monthly Supplemental Journal Entry Report (R415)

Retrieves total number of supplemental entries and Decrees of Confirmation of Sheriff's sale created during a specific period. A supplemental entry is any journal created by a magistrate, which does not close out a case. For example, any magistrate's order (MG) setting a hearing, any journal entry (JE) ruling on a motion, journals confirming Sheriff's sales, etc.).

#### Magistrate's Full Disposition Count by Magistrate Report (R413)

Retrieves total number of cases disposed of during a specific period. The dispositions are grouped by Magistrate and then broken down by the type of disposition (i. e. Default, Dismissed with Prejudice, Dismissed without Prejudice, etc.) This report can be printed three different ways. Including tax cases (Full Dispositions), excluding tax cases (Non-Tax Dispositions), and Tax cases only (Tax Dispositions).

#### Magistrate's Monthly Cases Referred/Reinstated Report (R418)

Retrieves newly filed cases referred to the Magistrates Dept. and cases previously disposed by the Magistrates Dept. that are reinstated and re-referred to the magistrates. The cases are separated by Tax (filing code 1465; Tax Judicial Foreclosure & 1466; Tax Certificate Judicial Foreclosure) and Non-Tax (1460; Judicial Foreclosure Marsh. Of Lien, 1480; Partition, 1470; Quiet Title, misc. (i. e. 1391; Contract Other, etc.).

#### Magistrate's Monthly Hearing Totals Report (R3146)

Retrieves total number of hearings held during one month. The hearings are grouped by Magistrate and then broken down by what type hearing was held (i. e. Default, Pretrial, etc.).

#### Magistrate's Monthly Case Load Report (R3147)

Retrieves individual caseload totals for individual magistrates during a specific period. The cases are grouped by magistrate and then broken down by case type (i. e. tax judicial foreclosure, tax certificate judicial foreclosure and non-tax judicial foreclosure).

**DATE:** 02/08/2023 TIME: 7:18 AM OFFICE OF THE MAGISTRATES
MAGISTRATE'S MONTHLY SUPPLEMENTALS BY CASE
REPORTING PERIOD: JANUARY 2023

PAGE: 1 CMSR415D

SUPPLEMENTALS							
AUGUSTYN	143						
BUCHA	292						
DAY	223						
DYKE	205						
GOZELANCZYK	224						
HEGYES		165					
JACKSON	JACKSON						
JACKSON		194					
KLEIN		195					
LUCAS		124					
LUNSFORD		285					
UNACCOUNTED	FOR	0					
	TOTAL	2264					
CONFIRMATIONS							
	TOTAL	2					

#### OFFICE OF THE MAGISTRATES

## Full Disposition Count by Magistrate REPORTING PERIOD: FROM 01/01/2023 TO 01/31/2023

PAGE: 1 CMSR413

MagID	Dispose Type	Tax Cert.	Tax Treas.	Tota
KCA	Bank Def	0	0	
	Dism Ref. Vacate	0	3	
	<b>Court Trial</b>	0	0	
MAG'S T	Other COTAL	0 <b>0</b>	4 7	1
CNED				
SMB	Bank	0	0	
	Def Dism	2	0 7	
	Ref. Vacate Court Trial	0	0	
	Other	0	22	2
MAG'S T	OTAL	2	29	
CD	Donle	0	1	
	Bank Def	0	1	
	Dism Ref. Vacate	0	0	1
	Court Trial	0	0	,
MAG'S T	Other OTAL	0 1	9 <b>10</b>	1 <u>3</u>
JTD		21		
	Bank Def	0	0	
	Dism	1	2	1
	Ref. Vacate Court Trial	0	0	
MAG'S T	Other	0 1	11 <b>13</b>	1 4
WING 5 I				
BSG	Bank	0	0	
	Def	1	0	
	Dism Ref. Vacate	0	4	2
	Court Trial Other	0	0 16	2
MAG'S TO		1	20	4
DKH		•	•	
	Bank Def	0 2	0	13
	Dism Ref. Vacate	0	2	20
	<b>Court Trial</b>	0	0	2
MAG'S TO	Other OTAL	1 3	22 <b>24</b>	29 <u>6</u> 4
ARJ			12	
	Bank Def	0	0	(
	Dism	0	1	12
	Ref. Vacate Court Trial	0	0	(
MAG'S TO	Other OTAL	0 1	11 <b>12</b>	14 <b>3</b> 5
		75		
JLJ	Bank	0	0	(
	Def Dism	1 2	0	13

DATE: 02/08/2023

TIME: 7:21 AM

Decrees Defaults Other Court Trial Dismissals	240 67 160 13 160
Bankruptcy	8
Ref. Vacated	0
<b>Grand Total</b>	408

#### OFFICE OF THE MAGISTRATES

## Full Disposition Count by Magistrate REPORTING PERIOD: FROM 01/01/2023 TO 01/31/2023

PAGE: 2 CMSR413

MagID	Dispose Type	Tax Cert.	Tax Treas.	Total
	Ref. Vacate	0	0	0
	Court Trial	0	0	0
	Other	0	20	20
MAG'S	ΓΟΤΑL	3	21	42
MK	n .	0	0	
	Bank	0	0	1
	Def	0	0	3
	Dism	0	5	13
	Ref. Vacate	0	0	0
	Court Trial	0	0	2
	Other	0	9	12
MAG'S T	TOTAL	0	14	<u>31</u>
PL				
	Bank	0	0	0
	Def	0	0	0
	Dism	0	4	16
	Ref. Vacate	0	0	0
	Court Trial	0	0	2
	Other	0	1	1
MAG'S T	OTAL	0	5	<u>19</u>
GL				
	Bank	0	0	1
	Def	Ö	Ö	5
	Dism	Õ	1	12
	Ref. Vacate	Õ	0	0
	Court Trial	Õ	Ö	3
	Other	Ö	3	6
MAG'S T		0	4	27
		=	53	

DATE: 02/08/2023

TIME: 7:21 AM

**DATE:** 02/08/2023 **TIME:** 07:21 AM

OFFICE OF THE MAGISTRATES
MAGISTRATE'S MONTHLY REF/REIN CASES
FROM 01/01/2023 TO 01/31/2023

CMSR418

MAGISTRATE		NEW REFERRALS					REINSTATED			
	8	Tax Treas.	Tax Cert.	Non-Tax	Total	Tax Treas.	Tax Cert.	Non-Tax	Total	
AUGUSTYN/KEVIN/C		11	0	11	22	0	0	0	0	
BUCHA/STEPHEN/M		11	0	34	45	1	1	0	2	
DAY/CHRISTOPHER/		13	0	28	41	0	0	0	0	
DYKE/JOHN/T		14	0	22	36	0	0	0	0	
GOZELANCZYK/BRIAN/S		8	0	26	34	0	0	0	0	
HEGYES/DEAN/K		12	0	30	42	2	1	1	4	
JACKSON/AMY/R		4	0	17	21	2	0	0	2	
JACKSON/JIM/L		13	0	32	45	0	0	2	2	
KLEIN/MONICA/		11	0	28	39	0	0	1	1	
LUCAS/PAUL/		6	0	19	25	0	0	0	0	
LUNSFORD/GINA/		14	0	28	42	0	0	0	0	
TOTAL		117	0	275	392	5	2	4	11	
COMBINED TOTAL	403									

**COMBINED TOTAL** 

403

DATE: 02/08/2023 TIME: 07:21 AM

#### OFFICE OF THE MAGISTRATES MAG MONTHLY HEARING TOTALS Reporting Period: January 2023

PAGE: 1 CMSR3146

		Monthly Hearing Total	594	
AUGUSTYN				
Default Hearings	0			
Tax Hearings	0			
Pretrials	26			
TOTAL:	26			
BUCHA				
Default Hearings	0			
Tax Hearings	0			
Pretrials	63			
TOTAL:	63			
DAY				
Default Hearings	0			
Tax Hearings	0			
Pretrials	52			
TOTAL:	52			
DYKE				
Default Hearings	13			
Tax Hearings	6			
Pretrials	21			
TOTAL:	40			
GOZELANCZYK				
Default Hearings	0			
Tax Hearings	0			
Pretrials	68			
TOTAL:	68			
HEGYES				
Default Hearings	0			
Tax Hearings	0			
Pretrials	40			
TOTAL:	40			
JACKSON				
Default Hearings	8			
Tax Hearings	14			
Pretrials	64			
TOTAL:	86			
JACKSON				
Default Hearings	12			
Tax Hearings	13			
Pretrials	43			
TOTAL:	68			
KLEIN				
Default Hearings	0			
Tax Hearings	0			
Pretrials	62			
TOTAL:	62			
LUCAS				
Default Hearings	0			
Tax Hearings	0			
Pretrials	48			

Pretrials

48

OFFICE OF THE MAGISTRATES

MAG MONTHLY HEARING TOTALS
Reporting Period: January 2023

PAGE: 2 CMSR3146

TOTAL:	48
LUNSFORD	
Default Hearings	0
Tax Hearings	0
Pretrials	41
TOTAL:	41

DATE: 02/08/2023

TIME: 07:21 AM

DATE: 02/08/2023 TIME: 7:22 AM Office of the Magistrates Magistrate's Monthly Case Load MONTH: JANUARY 2023 PAGE: 1 CMSR3147

Magistrate Name	Non Tax Total	Tax Cert.	Tax Treas.	Total Tax	<b>Total Cases</b>
AUGUSTYN	90	3	59	62	152
BUCHA	170	4	81	85	255
DAY	156	7	65	72	228
DYKE	112	7	58	65	177
GOZELANCZYK	228	9	104	113	341
HEGYES	241	13	122	135	376
JACKSON	201	8	94	102	303
JACKSON	219	8	102	110	329
KLEIN	184	12	121	133	317
LUCAS	170	8	99	107	277
LUNSFORD	176	6	87	93	269
WEISS	0	0	1	1	1
	Non Tax Total: 1947	Cert.Tax Total: 85 Tax 7	Treas. Total: 993 To	tal Tax: 1078 To	tal Cases: 3025

### Report CMSR1062 - Judicial Foreclosure Statistics by Judge

Report CMSR1062 provides a list of judicial foreclosure case activity for each Judge. The report identifies how many cases were pending at the beginning of the period. The new cases filed and cases that were transferred in or reactivated are added to the number pending at the beginning of the period. It then shows the type and number of terminations for the period. The total terminations are subtracted from the total pending which provides the pending at the end of the period.

DATE: 02/08/2023 TIME: 07:12 AM Foreclosure Statistics by Judge Reporting Period: January 2023

PAGE: 1 CMSR1062

Judge							
AMBROSE, DICK Pending at Beg of Period	od 1	New Cases Filed	Cases Tra	nsferred In / Reactiv	vated	Total	
Terminations  Bankrupt	cy Default 0 0		Court Trial 0	Dismiss 0	Other 0	Total 0	
				Total Pending at 1	End of Period	1	
	od 00	New Cases Filed	Cases Tra	nsferred In / Reactiv	vated .	Total 112	
Terminations  Bankrupt	cy Default 0 4	RefVacated 0	Court Trial 0	Dismiss 3	Other 5	Total 12	
				Total Pending at I	End of Period	100	
	od 16	New Cases Filed	Cases Tra	Cases Transferred In / Reactivated			
Terminations  Bankrupto	Default 2	RefVacated 0	Court Trial 0	Dismiss 5	Other 4	Total 12	
				Total Pending at I	End of Period	119	
	od 66	New Cases Filed Cases Transferred In / Reactivated 10 0					
Terminations  Bankrupto	by Default 0 1	RefVacated 0	Court Trial 0	Dismiss 2	Other 0	Total 3	
				Total Pending at F	End of Period	63	
The state of the s		New Cases Filed Cases Transferred In / Reactivated 3 0					
Terminations Bankrupto	by Default 0 1	RefVacated 0	Court Trial 0	Dismiss 1	Other 3	Total 5	
				Total Pending at E	End of Period	80	
	od 90	New Cases Filed	Cases Tran	nsferred In / Reactive	ated	Total 97	
Terminations Bankrupto	by Default 1 2	RefVacated 0	Court Trial	Dismiss 0	Other 93	Total 97	
				Total Pending at E	and of Period	0	
	d 0	New Cases Filed 4	Cases Tran	nsferred In / Reactive	ated	Total 54	
Terminations Bankrupto	by Default 0 0	RefVacated 0	Court Trial 0	Dismiss 5	Other 3	Total 8	
				Total Pending at E	and of Period	46	

DATE: 02/08/2023 TIME: 07:12 AM Foreclosure Statistics by Judge Reporting Period: January 2023

PAGE: 2 CMSR1062

Judge					1		
	ng at Beg of Period 84	_ 1	New Cases Filed 12	Cases Tra	nsferred In / Reactiv 4	vated	Total 100
Terminations	Bankruptcy 0	Default 1	RefVacated 0	Court Trial 0	Dismiss 2	Other 6	Total 9
					Total Pending at	End of Period	91
	ng at Beg of Period 85	1	New Cases Filed 9	Cases Tra	nsferred In / Reactiv	vated	Total 95
Terminations	Bankruptcy 0	Default 1	RefVacated 0	Court Trial	Dismiss 3	Other 6	Total 10
					Total Pending at I	End of Period	85
GALLAGHER, HOLLIE L Pending at Beg of Period 62 Terminations		1	New Cases Filed 8	Cases Trai	nsferred In / Reactiv 0	rated	Total 70
	Bankruptcy 1	Default 1	RefVacated 0	Court Trial 0	Dismiss 1	Other 3	Total 6
					Total Pending at I	End of Period	64
GALLAGHER, KELLY ANN Pending at Beg of Period 117		Ν	New Cases Filed	Cases Tran	ated	Total 128	
Terminations	Bankruptcy 0	Default 1	RefVacated 0	Court Trial 0	Dismiss 6	Other 7	Total 14
					Total Pending at E	End of Period	114
	NON M g at Beg of Period 98	N	lew Cases Filed 8	Cases Tran	ated	Total 107	
Terminations	Bankruptcy 0	Default 5	RefVacated 0	Court Trial	Dismiss 5	Other 10	Total 20
					Total Pending at E	and of Period	87
	g at Beg of Period 102	N	ew Cases Filed	Cases Tran	asferred In / Reactiva	ated	Total 116
Terminations	Bankruptcy 0	Default 4	RefVacated 0	Court Trial 0	Dismiss 6	Other 8	Total 18
					Total Pending at E	nd of Period	98
	g at Beg of Period 102	N	ew Cases Filed 9	Cases Tran	ated	Total 111	
Terminations	Bankruptcy 0	Default 1	RefVacated 0	Court Trial	Dismiss 5	Other 6	Total 12
					Total Pending at E	nd of Period	99

DATE: 02/08/2023 TIME: 07:12 AM Foreclosure Statistics by Judge Reporting Period: January 2023

PAGE: 3 CMSR1062

Judge		1				
Pending at Beg of Period 97		New Cases Filed 8	Cases Tra	Total 105		
Terminations Bankruptcy 0	Default 1	RefVacated 0	Court Trial 0	Dismiss 4	Other 7	Total 12
				Total Pending at	End of Period	93
KILBANE, ASHLEY Pending at Beg of Period 86		New Cases Filed	Cases Tra	nsferred In / Reactiv 0	vated	Total 96
Terminations Bankruptcy 0	Default 1	RefVacated 0	Court Trial 0	Dismiss 7	Other 6	Total 14
				End of Period	82	
MAJER, MARK R Pending at Beg of Period 67 Terminations		New Cases Filed 2	Cases Trai	nsferred In / Reactiv 0	rated	Total 69
Bankruptcy 0	Default 2	RefVacated 0	Court Trial 0	Dismiss 0	Other 67	Total 69
				Total Pending at I	End of Period	0
MATIA, DAVID T Pending at Beg of Period 116		New Cases Filed 8	Cases Tran	ated	Total 126	
Terminations Bankruptcy 0	Default 3	RefVacated 0	Court Trial 0	Dismiss 5	Other 7	Total 15
				Total Pending at E	End of Period	111
MCCORMICK, TIMOTHY Pending at Beg of Period 69		New Cases Filed 6	Cases Tran	Total 75		
Terminations Bankruptcy 0	Default 1	RefVacated 0	Court Trial	Dismiss 4	Other 2	Total 7
				Total Pending at E	and of Period	68
MCDONNELL, NANCY R Pending at Beg of Period 4		New Cases Filed	Cases Tran	sferred In / Reactive	ated	Total 4
Terminations Bankruptcy 0	Default 0	RefVacated 0	Court Trial 0	Dismiss 0	Other 0	Total 0
				Total Pending at E	nd of Period	4
MCGINTY, WILLIAM T Pending at Beg of Period 75		New Cases Filed 9	Cases Tran	Total 85		
Terminations Bankruptcy 0	Default 1	RefVacated 0	Court Trial	Dismiss 3	Other 2	Total 6
				Total Pending at E	nd of Period	79

DATE: 02/08/2023 TIME: 07:12 AM Foreclosure Statistics by Judge Reporting Period: January 2023

PAGE: 4 CMSR1062

Judge									
_	at Beg of Period 102		New Cases Filed 7	Cases Tra	nsferred In / Reactiv 0	vated	Total 109		
Terminations	Bankruptcy 0	Default 4	RefVacated 0	Court Trial 0	Dismiss 2	Other 6	Total 12		
					Total Pending at	End of Period	97		
	at Beg of Period		New Cases Filed 6	Cases Tra	vated	Total 84			
Terminations	Bankruptcy 0	Default 1	RefVacated 0	Court Trial 0	Dismiss 1	Other 6	Total 8		
					End of Period	76			
O'DONNELL, JENNIFER Pending at Beg of Period 96 Terminations		1	New Cases Filed 9	Cases Tra	nsferred In / Reactiv 2	rated	Total 107		
	Bankruptcy 0	Default 3	RefVacated 0	Court Trial 0	Dismiss 7	Other 8	Total 18		
					Total Pending at I	End of Period	89		
O'DONNELL, JOHN P Pending at Beg of Period 69		1	New Cases Filed 8	Cases Trai	ated	Total 78			
Terminations	Bankruptcy 3	Default 2	RefVacated 0	Court Trial	Dismiss 5	Other 5	Total 15		
					Total Pending at I	End of Period	63		
	at Beg of Period 77	1	New Cases Filed	Cases Trai	Cases Transferred In / Reactivated 0				
Terminations	Bankruptcy 0	Default 2	RefVacated 0	Court Trial 0	Dismiss 5	Other 6	Total		
					Total Pending at E	and of Period	79		
	at Beg of Period 76	1	New Cases Filed	Cases Trar	nsferred In / Reactive	ated	Total 82		
Terminations	Bankruptcy 0	Default 4	RefVacated 0	Court Trial	Dismiss 3	Other 4	Total 11		
					Total Pending at E	and of Period	71		
RUSSO, NANCY MARGARET Pending at Beg of Period 53		N	New Cases Filed	Cases Tran	Total 69				
Terminations	Bankruptcy 1	Default 1	RefVacated 0	Court Trial 0	Dismiss 8	Other 8	Total		
					Total Pending at E	nd of Period	51		

DATE: 02/08/2023 TIME: 07:12 AM Foreclosure Statistics by Judge Reporting Period: January 2023

PAGE: 5 CMSR1062

Judge										
	g at Beg of Period 0	Ţ	New Cases Filed 10	Cases Tra	nsferred In / Reacti 66	vated	Total 76			
Terminations	Bankruptcy 0	Default 0	RefVacated 0	Court Trial 0	Dismiss 3	Other 0	Total 3			
					Total Pending at	End of Period	73			
	STRICKLAND g at Beg of Period 101	1	New Cases Filed	Cases Tra	nsferred In / Reactiv	vated	Total 115			
Terminations	Bankruptcy 0	Default 4	RefVacated 0	Court Trial 0	Dismiss 2	Other 12	Total			
			*		Total Pending at End of Period					
SANTOLI, ANDREW J Pending Terminations	g at Beg of Period 95	1	New Cases Filed 5	Cases Tra	Cases Transferred In / Reactivated 0					
Terminations	Bankruptcy 0	Default 0	RefVacated 0	Court Trial 0	Dismiss 6	Other 1	Total 7			
					Total Pending at I	End of Period	93			
SHAUGHNESSY, MICHAEL P Pending at Beg of Period 83		Λ	lew Cases Filed	Cases Trai	Cases Transferred In / Reactivated 0					
Terminations	Bankruptcy 0	Default 1	RefVacated 0	Court Trial	Dismiss 3	Other 4	Total 8			
					Total Pending at I	End of Period	84			
	J J g at Beg of Period 43	N	lew Cases Filed	Cases Tran	Total 52					
Terminations	Bankruptcy 0	Default 0	RefVacated 0	Court Trial	Dismiss 2	Other 1	Total 3			
					Total Pending at E	and of Period	49			
	at Beg of Period 107	N	ew Cases Filed 8	Cases Tran	sferred In / Reactive	ated	Total 115			
Terminations	Bankruptcy 0	Default 0	RefVacated 0	Court Trial 0	Dismiss 3	Other 3	Total 6			
					Total Pending at E	nd of Period	109			
	ANN at Beg of Period 60	N	ew Cases Filed	Cases Tran	ated	Total 70				
Terminations	Bankruptcy 1	Default 4	RefVacated 0	Court Trial	Dismiss 5	Other 4	Total 14			
					Total Pending at E	nd of Period	56			

DATE: 02/08/2023 TIME: 07:12 AM Foreclosure Statistics by Judge

Reporting Period: January 2023

PAGE: 6 CMSR1062

Judge										
Pending at Beg of Period 78			New Cases Filed 10	Cases Trai	ated	Total 178				
Terminations	Bankruptcy 0	Default 5	RefVacated 0	Court Trial 0	Dismiss 0	Other 81	Total 86			
					Total Pending at End of Period					
TURNER, DEBORAH M Pending at Beg of Period 92 Terminations			New Cases Filed Cases Transferred In / Reactivated 8 93							
	Bankruptcy 0	Default 2	RefVacated 0	Court Trial 0	Dismiss 3	Other 94	Total 99			
					Total Pending at E	nd of Period	94			
VODREY, WILLIAM F Pending Terminations	S.B. g at Beg of Period 111		New Cases Filed	Cases Tran	ated	Total 121				
Terminations	Bankruptcy 0	Default 0	RefVacated 0	Court Trial	Dismiss 6	Other 0	Total 6			
					Total Pending at E	nd of Period	115			

# Monthly Summary

## **MONTHLY SUMMARY** January 2023

	TRIALS ASSIGNED JURY COURT												DEAT	INC		
NAME	PEND	CV	CR	TOT	CV	CR	TOT	CV		TOT	DISP	CV	PEND FR	CR	TOT	+
Richard A. Bell	388	44	33	77	0	0	0	0	0	0	70	175	98	122	395	- 7
Deena R. Calabrese	451	47	36	83	0	1	1	0	0	0	78	174	119	163	456	- 5
Maureen Clancy	373	41	29	70	0	1	1	0	0	0	69	193	63	118	374	- 1
Cassandra Collier-Willia	511	39	29	68	0	1	1	0	0	0	57	221	76	225	522	- 11
Peter J. Corrigan	489	39	30	69	0	1	1	0	0	0	66	264	46	182	492	- 3
Nancy A. Fuerst	409	58	34	92	1	0	1	1	0	1	67	240	91	103	434	- 25
Steven E. Gall	488	45	33	78	0	1	1	1	1	2	82	210	83	191	484	+ 4
Hollie L. Gallagher	387	45	25	70	0	1	1	0	0	0	71	218	63	105	386	+ 1
Kelly A. Gallagher	417	44	33	77	0	0	0	0	0	0	77	213	113	91	417	0
Shannon M. Gallagher	435	45	32	77	0	0	0	0	0	0	114	204	85	109	398	+ 37
Daniel Gaul	499	43	44	87	0	2	2	0	0	0	104	224	98	160	482	+ 17
Emily Hagan	461	41	45	86	0	0	0	0	0	. 0	100	193	99	155	447	+ 14
Kevin J. Kelley	525	44	34	78	0	0	0	0	0	0	70	205	93	235	533	- 8
Ashley Kilbane	438	46	31	77	0	1	1	0	0	0	67	208	81	159	448	- 10
David T. Matia	422	45	24	69	0	0	0	0	0	0	62	220	111	98	429	- 7
Timothy McCormick	403	45	30	75	0	0	0	1	0	1	73	232	68	105	405	- 2
William T. McGinty	472	44	29	73	0	2	2	0	0	0	59	260	79	147	486	- 14
Sherrie Miday	501	41	25	66	0	0	0	0	0	0	92	238	96	141	475	+ 26
Brian Mooney	405	51	53	104	0	1	1	0	0	0	117	210	76	106	392	+ 13
Jennifer O'Donnell	494	46	39	85	0	0	0	0	0	0	82	204	88	205	497	- 3
John P. O'Donnell	372	39	25	64	0	1	1	0	0	0	62	202	62	110	374	- 2
John J. Russo	356	44	30	74	0	1	1	1	0	1	64	174	78	114	366	- 10
Michael J. Russo	390	41	3	44	0	2	2	0	0	0	62	211	70	91	372	+ 18
Nancy Margaret Russo	253	45	28	73	0	0	0	0	0	0	95	108	51	72	231	+ 22
Jeffrey P. Saffold	568	45	63	108	0	0	0	0	0	0	72	246	72	286	604	- 36
Shirley Strickland Saffold	525	46	25	71	0	0	0	1	0	1	86	215	97	198	510	+ 15
Andrew J. Santoli	443	41	22	63	0	0	0	0	0	0	78	225	93	110	428	+ 15
Michael P. Shaughnessy	373	44	39	83	0	1	1	0	0	0	60	180	83	133	396	- 23
Brendan J. Sheehan	149	23	14	37	0	0	0	0	0	0	25	87	47	27	161	- 12
John D. Sutula	744	45	43	88	0	0	0	1	0	1	92	320	107	313	740	+ 4
Kathleen Ann Sutula	525	44	45	89	0	0	0	1	1	2	83	231	55	245	531	- 6
Joan Synenberg	564	87	55	142	0	1	1	0	0	0	133	265	89	219	573	- 9
Deborah M. Turner	534	72	36	108	0	1	1	2	0	2	103	298	89	152	539	- 5
William F.B. Vodrey	571	44	40	84	0	1	1	0	0	0	63	215	113	264	592	- 21
TOTALS	15335	1553	1136	2689	1	20	21	9	2	11	2655	7283	2832	5254	15369	- 34

## Year to Date Summary

# **SUMMARY FOR THE COURT January - January 2023**

TRIALS

		AS	SSIGNI	ED	JURY COURT					PENDING					+	
NAME	PEND	CV	CR	TOT	CV	CR	TOT	CV	CR	TOT	DISP	CV	FR	CR	TOT	-
Richard A. Bell	388	44	33	77	0	0	0	0	0	0	70	175	98	122	395	- 7
Deena R. Calabrese	451	47	36	83	0	1	1	0	0	0	78	174	119	163	456	- 5
Maureen Clancy	373	41	29	70	0	1	1	0	0	0	69	193	63	118	374	- 1
Cassandra Collier-Willia	511	39	29	68	0	1	1	0	0	0	57	221	76	225	522	- 11
Peter J. Corrigan	489	39	30	69	0	1	1	0	0	0	66	264	46	182	492	- 3
Nancy A. Fuerst	409	58	34	92	1	0	1	1	0	1	67	240	91	103	434	- 25
Steven E. Gall	488	45	33	78	0	1	1	1	1	2	82	210	83	191	484	+ 4
Hollie L. Gallagher	387	45	25	70	0	1	1	0	0	0	-71	218	63	105	386	+ 1
Kelly A. Gallagher	417	44	33	77	0	0	0	0	0	0	77	213	113	91	417	0
Shannon M. Gallagher	435	45	32	77	0	0	0	0	0	0	114	204	85	109	398	+ 37
Daniel Gaul	499	43	44	87	0	2	2	0	0	0	104	224	98	160	482	+ 17
Emily Hagan	461	41	45	86	0	0	0	0	0	0	100	193	99	155	447	+ 14
Kevin J. Kelley	525	44	34	78	0	0	0	0	0	0	70	205	93	235	533	- 8
Ashley Kilbane	438	46	31	77	0	1	1	0	0	0	67	208	81	159	448	- 10
David T. Matia	422	45	24	69	0	0	0	0	0	0	62	220	111	98	429	- 7
Timothy McCormick	403	45	30	75	0	0	0	1	0	1	73	232	68	105	405	- 2
William T. McGinty	472	44	29	73	0	2	2	0	0	0	59	260	79	147	486	- 14
Sherrie Miday	501	41	25	66	0	0	0	0	0	0	92	238	96	141	475	+ 26
Brian Mooney	405	51	53	104	0	1	1	0	0	0	117	210	76	106	392	+ 13
Jennifer O'Donnell	494	46	39	85	0	0	0	0	0	0	82	204	88	205	497	- 3
John P. O'Donnell	372	39	25	64	0	1	1	0	0	0	62	202	62	110	374	- 2
John J. Russo	356	44	30	74	0	1	1	1	0	1	64	174	78	114	366	- 10
Michael J. Russo	390	41	3	44	0	2	2	0	0	0	62	211	70	91	372	+ 18
Nancy Margaret Russo	253	45	28	73	0	0	0	0	0	0	95	108	51	72	231	+ 22
Jeffrey P. Saffold	568	45	63	108	0	0	0	0	0	0	72	246	72	286	604	- 36
Shirley Strickland Saffold	525	46	25	71	0	0	0	1	0	1	86	215	97	198	510	+ 15
Andrew J. Santoli	443	41	22	63	0	0	0	0	0	0	78	225	93	110	428	+ 15
Michael P. Shaughnessy	373	44	39	83	0	1	1	0	0	0	60	180	83	133	396	- 23
Brendan J. Sheehan	149	23	14	37	0	0	0	0	0	0	25	87	47	27	161	- 12
John D. Sutula	744	45	43	88	0	0	0	1	0	1_	92	320	107	313	740	+ 4
Kathleen Ann Sutula	525	44	45	89	0	0	0	1	1	2	83	231	55	245	531	- 6
Joan Synenberg	564	87	55	142	0	1	1	0	0	0	133	265	89	219	573	- 9
Deborah M. Turner	534	72	36	108	0	1	1	2	0	2	103	298	89	152	539	- 5
William F.B. Vodrey	571	44	40	84	0	1	1	0	0	0	63	215	113	264	592	- 21
TOTALS	15335	1553	1136	2689	1	20	21	9	2	11	2655	7283	2832	5254	15369	- 34

# Corrections/Adjustments