

Statistics Report February 2023

Brendan J. Sheehan Administrative and Presiding Judge

TABLE OF CONTENTS

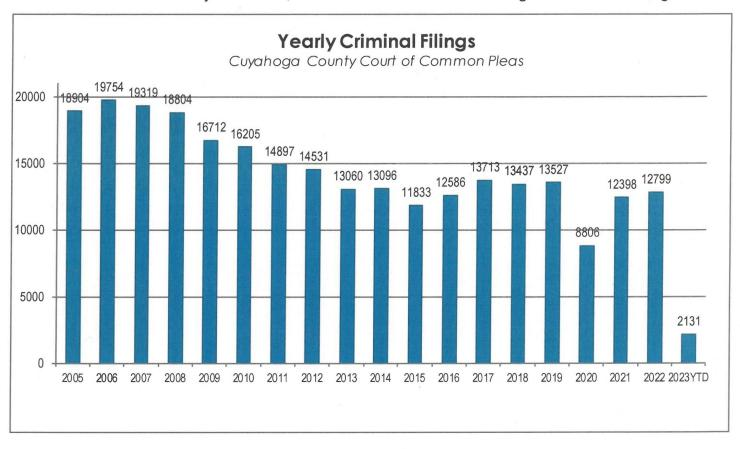
Criminal Statistics

Newly Filed, Re-Activated and Transferred in Cases	4
Yearly Criminal Terminations	5
Pending Criminal Cases End of Period	
Clearance Rate	7
Arrest to Disposition Timeline	8
Average Arrest to Disposition Timeline (Jail Cases)	9
Average Arrest to Disposition Timeline (Non-Jail Cases)	10
Average Arrest to Disposition Timeline (Jail and Non-Jail Cases)	11
Yearly Average Arrest to Disposition Timeline	12
Indictments and Informations Filed With the Clerk of Courts	13
Bail Case Arraignment Activity	14
Overall Arraignment Statistics	15
Foreclosure Statistics	
Total Pending Judicial Foreclosure Cases Referred to Magistrates	17
Total Pending Tax Lien & Certificate Cases Referred to Magistrates	18
Percentage of Pending Judicial Foreclosure Cases By Filing Year	
Judicial Foreclosure Clearance Rate Year 2023	20
Avg. Number of Days to Disp. (Excl. Bank. Stays & Tax Lien & Tax Cert.)	
Avg. Number of Days to Disp. (Excl. Bank. Stays & Incl. Tax Lien & Tax Cert.)	22
Total New Judicial Foreclosure Filings	
New Marsh of Lien/Quiet Title/Partition Case Filings for Years 2011 – 2023 YTD	24
New Marsh of Lien/Quiet Title/Partition Case Filings by month for 2023 YTD	24
New Tax Lien & Certificate Filings for Years 2011 – 2023 YTD	25
New Tax Lien & Certificate Filings by Month for Year 2023 YTD	25
Total New Judicial Foreclosure Filings Years 2011 – 2023 YTD	26
Total New Judicial Foreclosure Filings by Month for Year 2023 YTD	26
Magistrate's Monthly Reports	
Report CMSR1062 - Judicial Foreclosure Statistics by Judge	35
Monthly Summary	41
Year to Date Summary	43
Corrections/Adjustments	45

Criminal Case Statistics

Newly Filed, Re-Activated and Transferred in Cases

The following chart is a representation of all filed cases in Cuyahoga County Court of Common Pleas from 2005 – February 2023. Newly filed cases are defined as having been arraigned and assigned to a Judge. Re-activated cases are defined as cases where a defendant was unavailable for trial and has now become ready to proceed. Transferred cases are defined as cases moved from one judge's docket to another. This could be due to re-assignment to a Mental Health Judge or after additional information indicates that by Court rule, the case should have been assigned to another Judge.



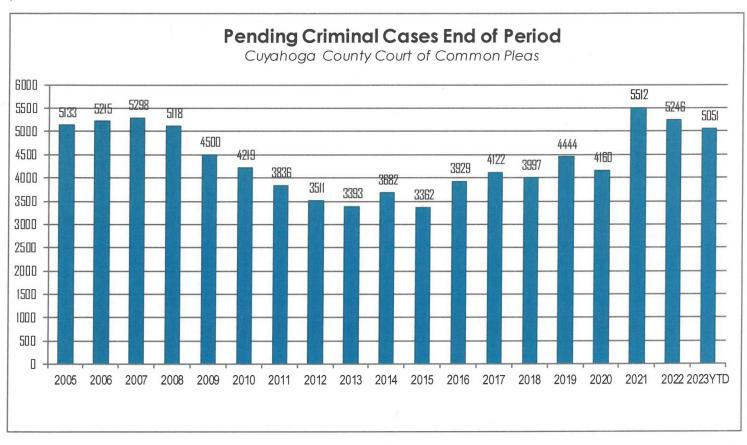
Yearly Criminal Terminations

The following chart represents cases that have been terminated by the court from 2005 – February 2023. These cases have been terminated either by trial; plea, dismissal or a defendant is unavailable for trial or sentencing.



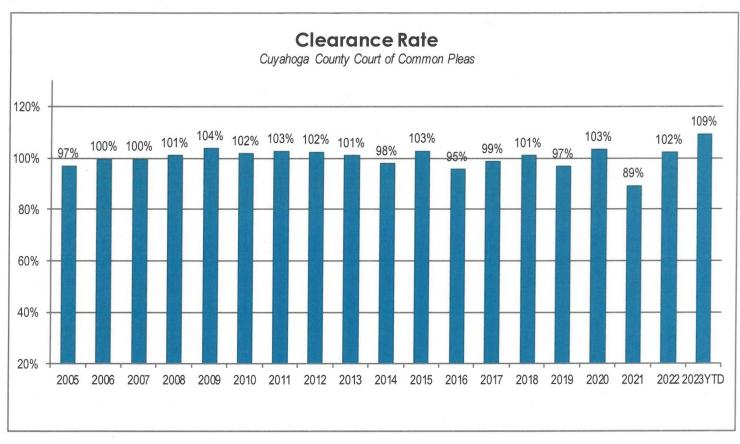
Pending Criminal Cases End of Period

The following chart represents the total number of cases pending at the end of the reporting period from 2005 – February 2023. Pending criminal cases at the end of the period is determined by adding the total number of pending cases at the beginning of the reporting period, and all newly filed, reactivated and transferred in cases. The total number of cases terminated in the period is subtracted from the sum total pending at the beginning of the period to give the value pending at the end of the period.



Clearance Rate

The Clearance Rate is the total number of outgoing cases as a percentage of the number of incoming cases. Clearance rate measures whether the court is keeping up with its incoming caseload. If cases are not disposed in a timely manner, a backlog of cases awaiting disposition will grow. A Clearance Rate of 100% indicates that at least as many cases have been filed, reopened, or reactivated in a period have been disposed.



Arrest to Disposition Timeline

Arrest to disposition timeline is a method to measure how felony cases flow through the Cuyahoga County Criminal Justice System. By capturing how long a case takes to move from stage to stage, we can examine where problems may exist and where potential improvements in case processing can be made.

The source data was extracted from the Cuyahoga County Court of Common Pleas Case Management System. The overall population of sample data was based on cases terminated in a given month excluding cases that have gone through diversion programs. A case is defined as a defendant and all charges involved in a single incident. The period for the extracted data is from February 2023.

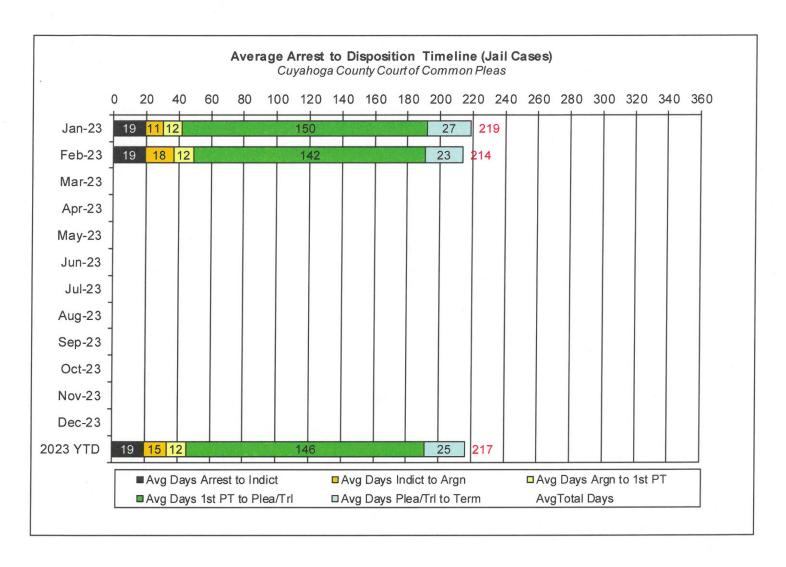
The stages examined were:

Arrest to Indictment
Indictment to Arraignment
Arraignment to 1st Pre-Trial
1st Pre-Trial to Plea/Trial
Plea/Trial to Termination

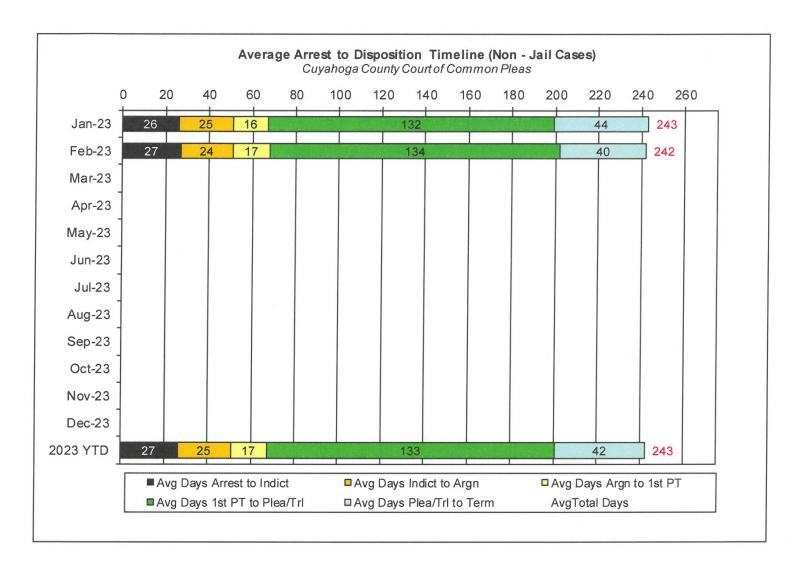
Due to the fact that each case may or may not have all of the stage date elements, a method to arrive at stage averages was applied. For a case to be included in the average for a stage there would need to be both dates for the given stage. A case would be included in the Arrest to Indictment stage if both arrest date and indictment date were available. This method was applied to each of the five stages. Next we calculated the total number of cases that met the date criteria for each of the ranges and also the total number of days between each date. To arrive at an average, the total number of days for each case in each range was calculated and divided by the total number of cases that met the date criteria. If a case had a time period or periods where the defendant was capiased or referred to the Psych Clinic, that amount of time was subtracted from the appropriate range. For re-indicted cases, the original arrest date is used.

The following three charts are for Jail, Non-Jail and combined Jail and Non-Jail cases. Jail and Non-Jail cases are defined by the posting of bond prior to plea or trial.

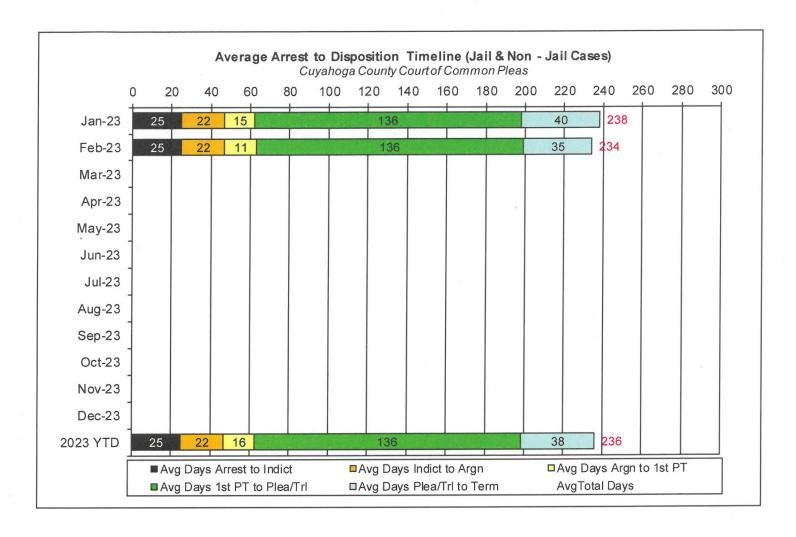
Average Arrest to Disposition Timeline (Jail Cases)



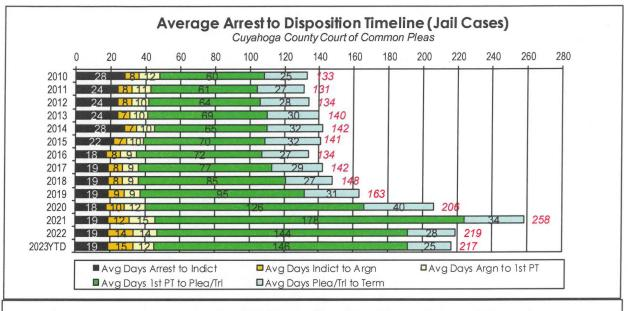
Average Arrest to Disposition Timeline (Non-Jail Cases)

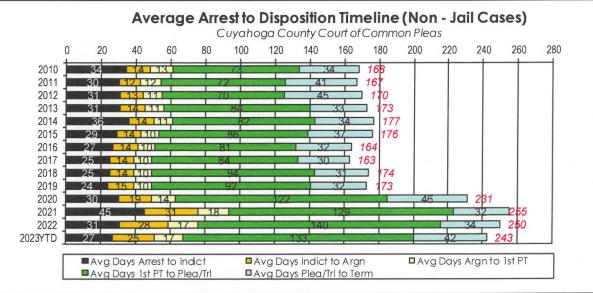


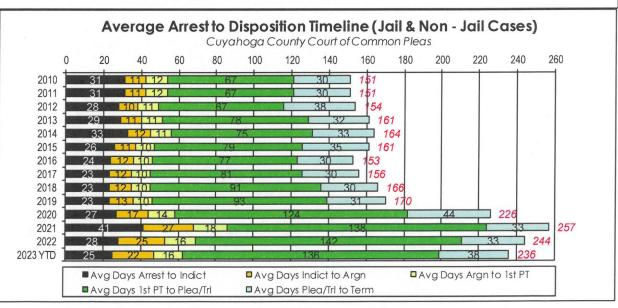
Average Arrest to Disposition Timeline (Jail and Non-Jail Cases)



Yearly Average Arrest to Disposition Timeline

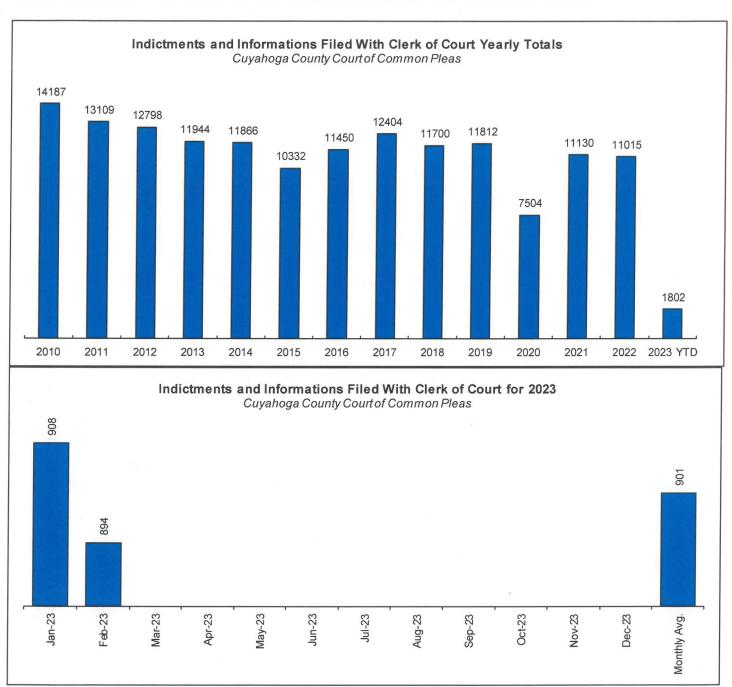






Indictments and Informations Filed With the Clerk of Courts

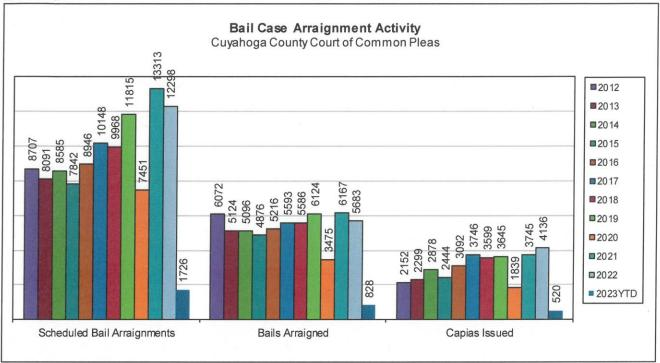
The following charts are reflective of Indictments and Informations filed with the Criminal Clerk of Courts from 2010. The source for this information was the Criminal Clerk's Office.

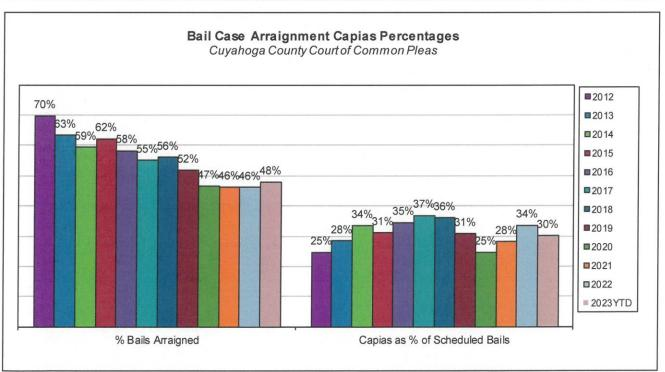


Bail Case Arraignment Activity

The following charts are reflective of arraignment activity where the defendant was not incarcerated at the time of arraignment. The source for this information was the Criminal Records

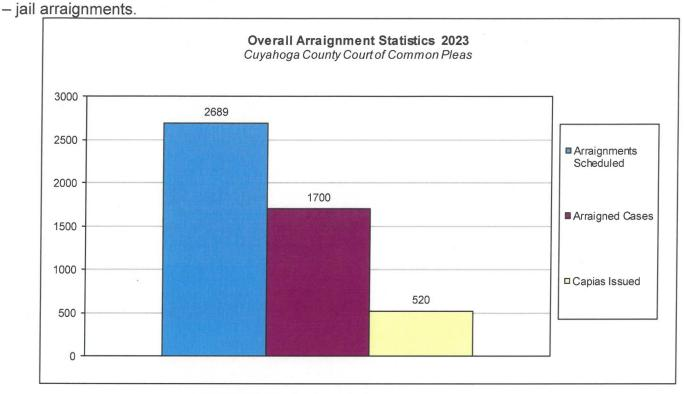


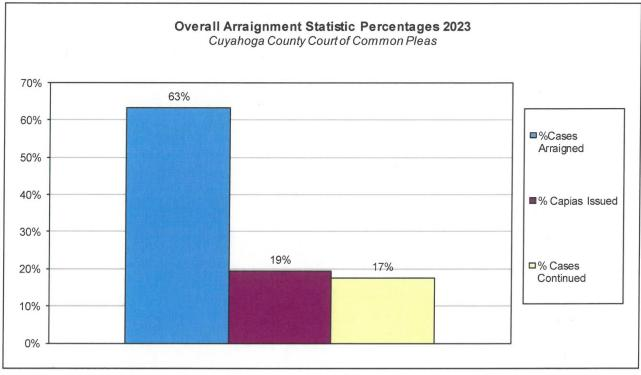




Overall Arraignment Statistics

The arraignment statistics were provided by the Criminal Records Department. They are provided to give a representation of arraignment activity in the Court in 2023. These statistics include jail and non






Judicial Foreclosure Statistics

¹ For clarification purposes, Foreclosure cases in this report are identified as Judicial Foreclosure filings (filing codes 1460 (Foreclosure Marsh. Of Lien), 1465(Tax Lien), 1466 (Tax Certificate), 1470 (Quiet Title), and 1480 (Partition)). These cases are different from Board of Revision Foreclosures, which are not reported here.

Total Pending Judicial Foreclosure Cases Referred to Magistrates


The following chart is a display of the total number of pending Judicial Foreclosure cases referred to the Magistrates on specific dates. The table below shows the number of these cases pending from each year since 2012.



	As of:	2/8/2023	3/8/2023					
Year								
2010		1	0					
2013		1	0			V		
2014		0	0					
2015		4	3					
2016		7	5					
2017		5	5					
2018		14	14					
2019		48	35					
2020		52	38					
2021		249	167					
2022		2173	1764					
2023	1. 1.	414	726					
Total		2968	2757					

Total Pending Tax Lien & Certificate Cases Referred to Magistrates

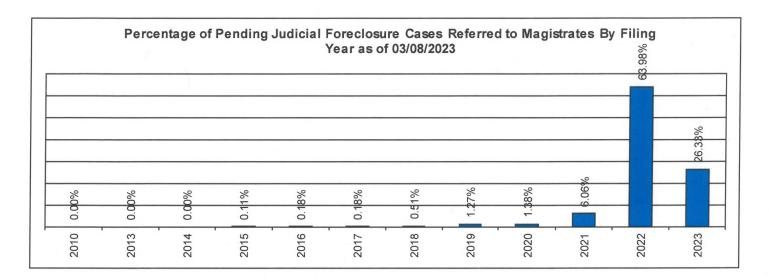
The following chart is a display of the number of pending tax Judicial Foreclosure cases referred to the Magistrates on specific dates. The table below shows the number of pending tax Judicial Foreclosure cases in each year since 2010.



	As of:	2/8/2023	3/8/2023					<u>.</u>	
Year									
2010		1	1						
2013		1	0						
2014		0	0						
2015		4	4	1				600	
2016		3	2						
2017		0	0						
2018		5	5						
2019		6	5						
2020		21	16						
2021		150	91						
2022		755	584	2					
2023		159	264						
Total		1105	972						

Percentage of Pending Judicial Foreclosure Cases By Filing Year


The following chart is a representation of the total number of pending Judicial Foreclosure cases by filing year expressed as a percentage on a specific date. The table below is the supporting data for this chart.

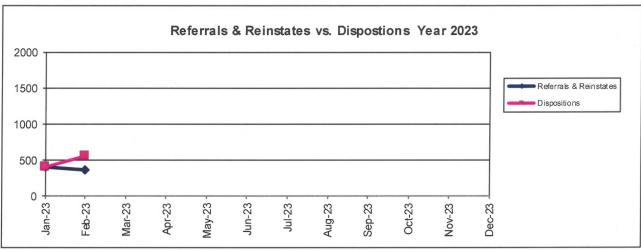


	As of:	3/8/2023	% of Total
Year			
2010		0	0.00%
2013		0	0.00%
2014		0	0.00%
2015		3	0.11%
2016		5	0.18%
2017		5	0.18%
2018		14	0.51%
2019		35	1.27%
2020		38	1.38%
2021		167	6.06%
2022		1764	63.98%
2023		726	26.33%
Total		2757	100.00%

Judicial Foreclosure Clearance Rate Year 2023

The Clearance Rate is the number of outgoing cases as a percentage of the number of incoming cases. Clearance rate measures whether the court is keeping up with its incoming caseload. If cases are not disposed in a timely manner, a backlog of cases awaiting disposition will grow. A Clearance Rate of 100% indicates that at least as many cases as have been filed, reopened, or reactivated in a period have been disposed.

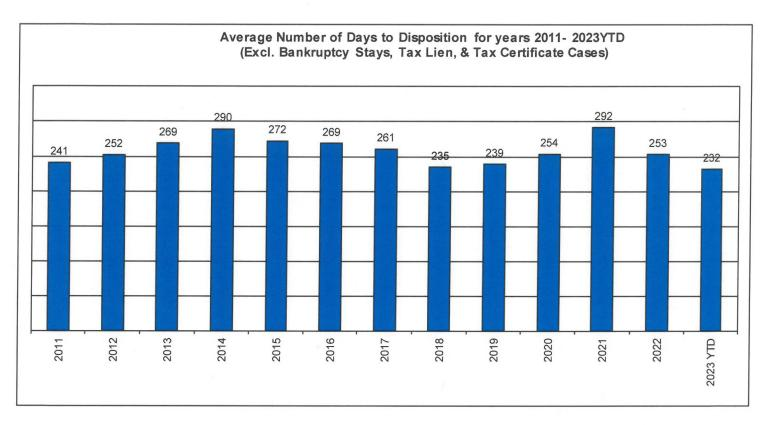





	Referrals &		Clearance
	Reinstates	Dispositions	Rate
Jan-23	403	408	101%
Feb-23	369	559	151%
Mar-23			
Apr-23			
May-23			
Jun-23			
Jul-23			
Aug-23			e .
Sep-23			
Oct-23			
Nov-23			
Dec-23			
Avg	386	484	125%
Total	772	967	

Avg. Number of Days to Disp. (Excl. Bank. Stays & Tax Lien & Tax Cert.)

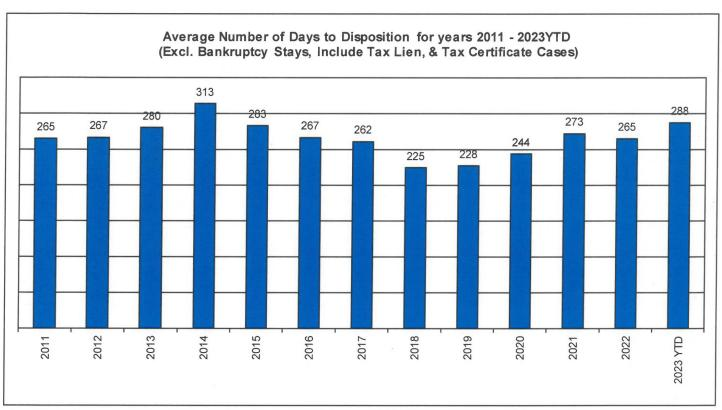
The average number of days to disposition is the number of days from filing to a final disposition entry being filed with the Clerk of Court. The data sample is based on all judicial foreclosure cases terminated by decree or dismissal (cases terminated by bankruptcy are not included) in a month. Each case is examined to determine the number of days between filing and termination with the periods that a case may have been in bankruptcy subtracted. Adding the total days of all of the cases minus bankruptcy periods and dividing by the total number of cases calculates the average. In the following chart, tax judicial foreclosure cases are excluded.

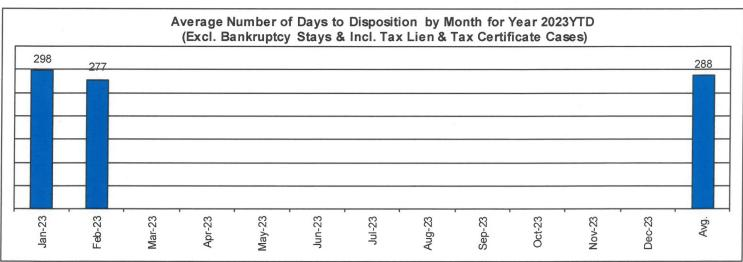




Avg. Number of Days to Disp. (Excl. Bank. Stays & Incl. Tax Lien & Tax Cert.)

The average number of days to disposition is the number of days from filing to a final disposition entry being filed with the Clerk of Court. The data sample is based on all Judicial Foreclosure cases terminated by decree or dismissal (cases terminated by bankruptcy are not included) in a month. Each case is examined to determine the number of days between filing and termination with the periods that a case may have been in bankruptcy subtracted. Adding the total days of all of the cases minus bankruptcy periods and dividing by the total number of cases calculates the average. In the following chart, all types of Judicial Foreclosure cases are included.

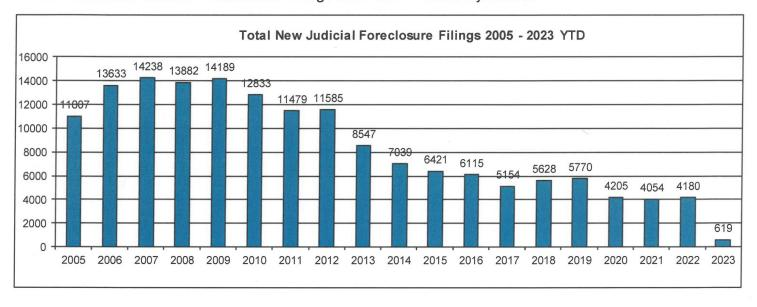




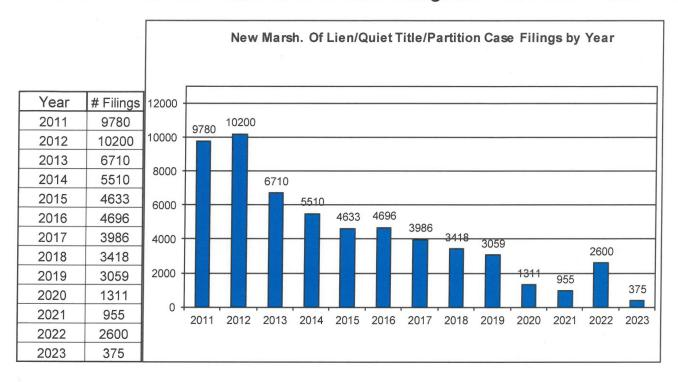
Total New Judicial Foreclosure Filings

The following charts are provided as a historical view of new judicial foreclosure filings.

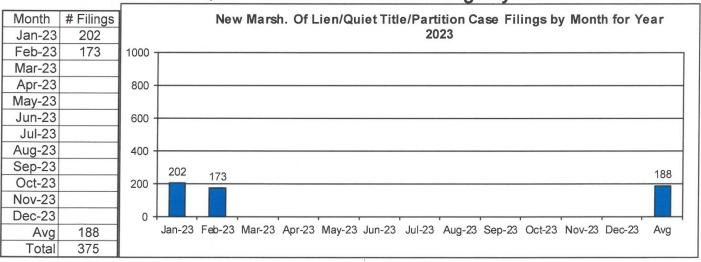
- 1. Total New Judicial Foreclosure Filings from 2005 2023 by year
- 2. Total New Marsh of Lien/Quiet Title/Partition Filings from 2011 2023 by month
- 3. Total New Tax Lien & Tax Certificate Filings for 2011 2023 by month
- 4. Total New Judicial Foreclosure Filings from 2011 2023 by month



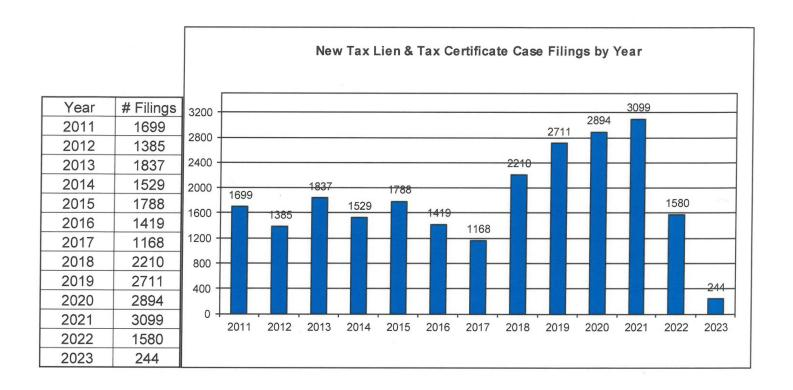
New Marsh of Lien/Quiet Title/Partition Case Filings for Years 2011 - 2023 YTD



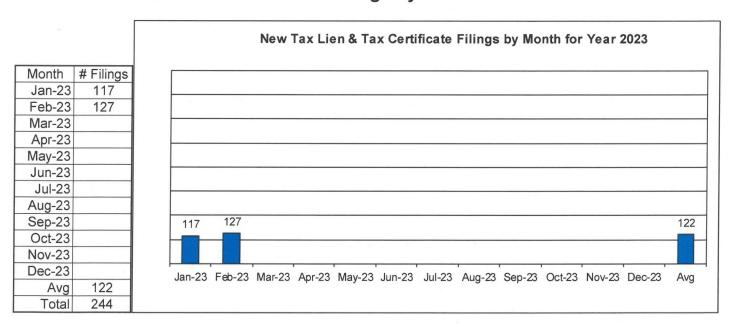
New Marsh of Lien/Quiet Title/Partition Case Filings by month for 2023 YTD



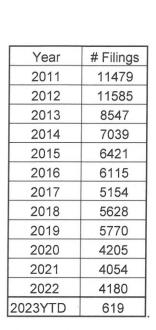
New Tax Lien & Certificate Filings for Years 2011 – 2023 YTD

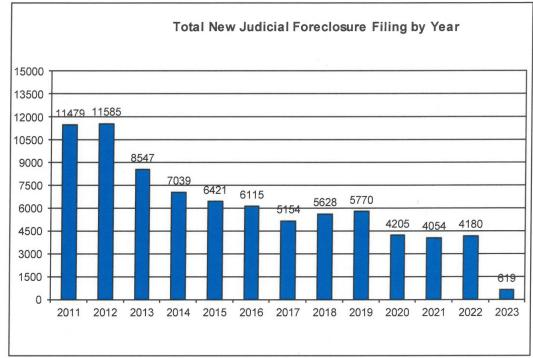


New Tax Lien & Certificate Filings by Month for Year 2023 YTD

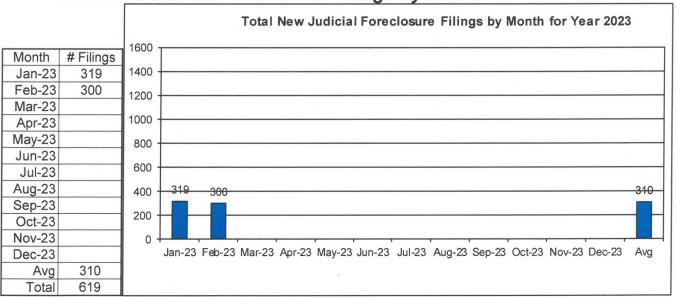


Total New Judicial Foreclosure Filings Years 2011 – 2023 YTD





Total New Judicial Foreclosure Filings by Month for Year 2023 YTD



Magistrate's Monthly Reports

The Magistrates' Monthly Report consists of 5 reports. Below is a description of each.

Magistrate's Monthly Supplemental Journal Entry Report (R415)

Retrieves total number of supplemental entries and Decrees of Confirmation of Sheriff's sale created during a specific period. A supplemental entry is any journal created by a magistrate, which does not close out a case. For example, any magistrate's order (MG) setting a hearing, any journal entry (JE) ruling on a motion, journals confirming Sheriff's sales, etc.).

Magistrate's Full Disposition Count by Magistrate Report (R413)

Retrieves total number of cases disposed of during a specific period. The dispositions are grouped by Magistrate and then broken down by the type of disposition (i. e. Default, Dismissed with Prejudice, Dismissed without Prejudice, etc.) This report can be printed three different ways. Including tax cases (Full Dispositions), excluding tax cases (Non-Tax Dispositions), and Tax cases only (Tax Dispositions).

Magistrate's Monthly Cases Referred/Reinstated Report (R418)

Retrieves newly filed cases referred to the Magistrates Dept. and cases previously disposed by the Magistrates Dept. that are reinstated and re-referred to the magistrates. The cases are separated by Tax (filing code 1465; Tax Judicial Foreclosure & 1466; Tax Certificate Judicial Foreclosure) and Non-Tax (1460; Judicial Foreclosure Marsh. Of Lien, 1480; Partition, 1470; Quiet Title, misc. (i. e. 1391; Contract Other, etc.).

Magistrate's Monthly Hearing Totals Report (R3146)

Retrieves total number of hearings held during one month. The hearings are grouped by Magistrate and then broken down by what type hearing was held (i. e. Default, Pretrial, etc.).

Magistrate's Monthly Case Load Report (R3147)

Retrieves individual caseload totals for individual magistrates during a specific period. The cases are grouped by magistrate and then broken down by case type (i. e. tax judicial foreclosure, tax certificate judicial foreclosure and non-tax judicial foreclosure).

DATE: 03/08/2023 TIME: 7:32 AM OFFICE OF THE MAGISTRATES
MAGISTRATE'S MONTHLY SUPPLEMENTALS BY CASE
REPORTING PERIOD: FEBRUARY 2023

PAGE: 1 CMSR415D

SUPPLEMENTALS		
AUGUSTYN		149
BUCHA		222
DAY		253
DYKE		157
GOZELANCZYK		254
HEGYES		92
JACKSON		299
JACKSON		217
KLEIN		176
LUCAS		92
LUNSFORD		229
UNACCOUNTED	FOR	0
	TOTAL	2140
CONFIRMATIONS		
	TOTAL	1

OFFICE OF THE MAGISTRATES

Full Disposition Coreporting Period: Fro Magistrate

/2023 TO 02/28/2023

179

25

0

559

PAGE: 1 CMSR413

MagID	Dispose Type	Tax Cert.	Tax Treas.	Total
KCA MAG'S 1	Bank Def Dism Ref. Vacate Court Trial Other	0 0 0 0 0	0 0 1 0 0 4 5	0 6 18 0 2 6 32
SMB	Bank Def Dism Ref. Vacate Court Trial Other	0 0 0 0 0	0 0 3 0 0 16 19	1 8 14 0 1 23 47
CD MAG'S T	Bank Def Dism Ref. Vacate Court Trial Other	0 1 0 0 0 0	0 0 4 0 0 16 20	0 12 20 0 1 24 <u>57</u>
JTD MAG'S T	Bank Def Dism Ref. Vacate Court Trial Other	0 1 0 0 0 0	1 0 2 0 0 5 8	1 6 13 0 0 9 29
BSG MAG'S T	Bank Def Dism Ref. Vacate Court Trial Other OTAL	1 1 1 0 0 0 1	3 0 2 0 0 15 20	15 9 8 0 0 25 <u>57</u>
DKH MAG'S T	Bank Def Dism Ref. Vacate Court Trial Other	0 2 0 0 0 2 4	0 0 3 0 0 20 23	1 13 11 0 2 25 <u>52</u>
ARJ MAG'S T	Bank Def Dism Ref. Vacate Court Trial Other	0 2 1 0 0 1 4	0 0 1 0 0 16 17	2 8 17 0 0 26 53
JLJ WARE 1997 - 2023	Bank Def Dism	0 0 0	0 0 4	1 9 22

DATE: 03/08/2023

TIME: 7:34 AM

ount OM 0	2/01/	2023	TO	02			
		Oth	aults er irt Tri	al			
	Ba	nkru	ptcy				
	Ref. Vacated						
	Gr	and T	Fotal				

OFFICE OF THE MAGISTRATES

Full Disposition Count by Magistrate REPORTING PERIOD: FROM 02/01/2023 TO 02/28/2023

PAGE: 2 CMSR413

MagID	Dispose Type	Tax Cert.	Tax Treas.	Total
·	Ref. Vacate	0	0	0
	Court Trial	0	0	3
	Other	1	21	25
MAG'S TO	DIAL	1	25	<u>60</u>
MK				
IVIK	Bank	0	1	2
	Def	1	0	6
	Dism	1	8	20
	Ref. Vacate	0	0	0
	Court Trial	0	0	8
	Other	0	24	31
MAG'S TO		2	33	67
PL				
	Bank	0	0	1
	Def	2	0	15
	Dism	0	1	14
	Ref. Vacate	0	0	0
	Court Trial	0	0	1
	Other	2	19	22
MAG'S TO	<u> </u>	4	20	<u>53</u>
GL				
10000000	Bank	0	0	1
	Def	1	0	8
	Dism	0	4	22
	Ref. Vacate	0	0	0 5
	Court Trial	0	0	5
	Other	1	11	16
MAG'S TO	<u> DTAL</u>	2	15	<u>52</u>

DATE: 03/08/2023

TIME: 7:34 AM

DATE: 03/08/2023 **TIME:** 07:35 AM

OFFICE OF THE MAGISTRATES
MAGISTRATE'S MONTHLY REF/REIN CASES
FROM 02/01/2023 TO 02/28/2023

CMSR418

MAGISTRATE			NEW REFE				REINSTA		
		Tax Treas.	Tax Cert.	Non-Tax	Total	Tax Treas.	Tax Cert.	Non-Tax	Total
AUGUSTYN/KEVIN/C		10	0	14	24	0	0	0	0
BUCHA/STEPHEN/M		7	0	10	17	1	0	1	2
DAY/CHRISTOPHER/		12	0	24	36	0	0	0	0
DYKE/JOHN/T		14	0	20	34	0	0	0	0
GOZELANCZYK/BRIAN/S		18	1	29	48	1	0	0	1
HEGYES/DEAN/K		10	2	18	30	0	0	0	0
JACKSON/AMY/R		7	2	28	37	0	0	0	0
JACKSON/JIM/L		10	1	18	29	0	0	1	1
KLEIN/MONICA/		10	1	13	24	0	0	0	0
LUCAS/PAUL/		11	1	29	41	0	0	0	0
LUNSFORD/GINA/		18	0	25	43	1	0	1	2
TOTAL		127	8	228	363	3	0	3	6
COMPINED TOTAL	260								

COMBINED TOTAL

369

OFFICE OF THE MAGISTRATES MAG MONTHLY HEARING TOTALS Reporting Period: February 2023

DATE: 03/08/2023 MAG MONTHLY HEARING TIME: 07:35 AM Reporting Period: Febru

PAGE: 1 CMSR3146

		Monthly Hearing	Total 498	 	
		wonding freating	Total		
AUGUSTYN					
Default Hearings	0				
Tax Hearings	0				
Pretrials	44				
TOTAL:	44				
DYLCYL					
BUCHA	0				
Default Hearings	0				
Tax Hearings Pretrials	54				
TOTAL:	54				
DAY					
Default Hearings	0				
Tax Hearings	0				
Pretrials	25				
TOTAL:	25				
TOTAL.	23				
DYKE					
Default Hearings	6				
Tax Hearings	7				
Pretrials	9				
TOTAL:	22				
GOZELANCZYK					
Default Hearings	0				
Tax Hearings	1				
Pretrials	64				
TOTAL:	65				
HEGYES					
Default Hearings	0				
Tax Hearings	0				
Pretrials	48				
·					
TOTAL:	48				
JACKSON					
Default Hearings	18				
Tax Hearings	17				
Pretrials	33				
TOTAL:	68				
TA CKCON					
JACKSON Default Hearings	16				
Tax Hearings	15				
Pretrials	30				
TOTAL:	61				
KLEIN					
Default Hearings	0				
Tax Hearings	0				
Pretrials	39				
TOTAL:	39				
LUCAS Default Hearings	0				
Tax Hearings	0				
Tax Hearings	20				

Pretrials

28

OFFICE OF THE MAGISTRATES MAG MONTHLY HEARING TOTALS

Reporting Period: February 2023 TIME: 07:35 AM 28 TOTAL: LUNSFORD Default Hearings 0

DATE: 03/08/2023

PAGE: 2 CMSR3146

DATE: 03/08/2023 TIME: 7:36 AM Office of the Magistrates Magistrate's Monthly Case Load MONTH: FEBRUARY 2023 PAGE: 1 CMSR3147

Magistrate Name	Non Tax Total	Tax Cert.	Tax Treas.	Total Tax	Total Cases
AUGUSTYN	79	3	64	67	146
BUCHA	104	3	50	53	157
DAY	143	6	57	63	206
DYKE	112	6	64	70	182
GOZELANCZYK	225	6	102	108	333
HEGYES	232	10	109	119	351
JACKSON	197	6	84	90	287
JACKSON	201	8	87	95	296
KLEIN	166	11	98	109	275
LUCAS	218	6	110	116	334
LUNSFORD	167	4	91	95	262
WEISS	0	0	1	1	1
Non To	ax Total: 1844 Cert.	Tax Total: 69 Tax	Treas. Total: 917 Tota	al Tax: 986 Tota	 al Cases: 2830

Report CMSR1062 - Judicial Foreclosure Statistics by Judge

Report CMSR1062 provides a list of judicial foreclosure case activity for each Judge. The report identifies how many cases were pending at the beginning of the period. The new cases filed and cases that were transferred in or reactivated are added to the number pending at the beginning of the period. It then shows the type and number of terminations for the period. The total terminations are subtracted from the total pending which provides the pending at the end of the period.

DATE: 03/08/2023 TIME: 07:28 AM Foreclosure Statistics by Judge Reporting Period: February 2023

PAGE: 1 CMSR1062

Judge										
AMBROSE, DICK Pending at	Beg of Period	is .	New Cases Filed	Cases Tra	nsferred In / Reactiv	vated	Tota			
Terminations	Bankruptcy 0	Default 0	RefVacated 0	Court Trial	Dismiss 0	Other 0	Tota			
					Total Pending at l	End of Period	1			
_	Beg of Period 100		New Cases Filed 12	Cases Tra	nsferred In / Reactiv	rated	Tota 113			
Terminations	Bankruptcy 0	Default 4	RefVacated 0	Court Trial 0	Dismiss 4	Other 9	Tota			
			End of Period	96						
CALABRESE, DEENA R Pending at Beg of Period 119 Terminations			New Cases Filed 6	Cases Tra	ated	Total 125				
Terminations	Bankruptcy 2	Default 2	RefVacated 0	Court Trial 0	Dismiss 7	Other 11	Total 22			
					Total Pending at E	and of Period	103			
ELANCY, MAUREEN Pending at Beg of Terminations	Beg of Period 63		New Cases Filed	Cases Tran	nsferred In / Reactive 2	ated	Total 75			
Terminations	Bankruptcy 0	Default 2	RefVacated 0	Court Trial 0	Dismiss 5	Other 7	Total			
					Total Pending at E	nd of Period	61			
	ASSANDRA Beg of Period 80	1	New Cases Filed 6	Cases Trar	Total 86					
Terminations	Bankruptcy 1	Default 3	RefVacated 0	Court Trial	Dismiss 4	Other 9	Total			
se l					Total Pending at E	nd of Period	69			
	Beg of Period 46	1	New Cases Filed 8	Cases Tran	sferred In / Reactive	uted	Total 54			
Terminations	Bankruptcy 1	Default 1	RefVacated 0	Court Trial 0	Dismiss 1	Other 4	Total 7			
					Total Pending at E	nd of Period	47			
	Beg of Period 91	1	New Cases Filed	Cases Tran	Cases Transferred In / Reactivated					
Terminations	Bankruptcy 1	Default 3	RefVacated 0	Court Trial	Dismiss 3	Other 9	Total 16			
					Total Pending at En		81			

DATE: 03/08/2023 TIME: 07:28 AM Foreclosure Statistics by Judge Reporting Period: February 2023

PAGE: 2 CMSR1062

Judge							
	at Beg of Period 85		New Cases Filed 13	Cases Tra	nsferred In / Reactiv	vated	Total 99
Terminations	Bankruptcy 0	Default 3	RefVacated 0	Court Trial 0	Dismiss 3	Other 8	Total 14
					Total Pending at 1	End of Period	85
GALLAGHER, HOLLIE L Pending at Beg of Period 64			New Cases Filed	Cases Trai	nsferred In / Reactiv 0	ated	Total 74
Terminations	Bankruptcy 0	Default 8	RefVacated 0	Court Trial 0	Dismiss 4	Other 6	Total 18
					Total Pending at I	End of Period	56
GALLAGHER, KELLY ANN Pending at Beg of Period 114 Terminations			New Cases Filed 8	Cases Tran	ated	Total 123	
Terminations	Bankruptcy 7	Default 1	RefVacated 0	Court Trial 0	Dismiss 2	Other 6	Total 16
					Total Pending at F	End of Period	107
GALLAGHER, SHANNON M Pending at Beg of Period 87			New Cases Filed	Cases Tran	ated	Total 97	
Terminations Bar	Bankruptcy 0	Default 1	RefVacated 0	Court Trial	Dismiss 6	Other 13	Total 21
					Total Pending at E	and of Period	76
GAUL, DANIEL Pending at Terminations	Beg of Period 98		New Cases Filed 8	Cases Tran	nsferred In / Reactive 0	ated	Total 106
reminations	Bankruptcy 0	Default 2	RefVacated 0	Court Trial 0	Dismiss 7	Other 5	Total 14
					Total Pending at E	nd of Period	92
	Beg of Period 99	3	New Cases Filed 9	Cases Tran	asferred In / Reactive	ated	Total 108
Terminations	Bankruptcy 0	Default 2	RefVacated 0	Court Trial 0	Dismiss 6	Other 12	Total 20
					Total Pending at E	nd of Period	88
	Beg of Period 93		New Cases Filed	Cases Tran	nted	Total 102	
Terminations	Bankruptcy 0	Default 6	RefVacated 0	Court Trial 0	Dismiss 6	Other 5	Total 17
					Total Pending at E	nd of Period	85

DATE: 03/08/2023 **TIME:** 07:28 AM Foreclosure Statistics by Judge Reporting Period: February 2023

PAGE: 3 CMSR1062

Judge							
	g at Beg of Period 82		New Cases Filed 14	Cases Tra	nsferred In / Reactive 2	rated	Total 98
Terminations	Bankruptcy 2	Default 3	RefVacated 0	Court Trial 0	Dismiss 3	Other 9	Total
					Total Pending at 1	End of Period	81
	g at Beg of Period 111		New Cases Filed	Cases Tra	nsferred In / Reactiv	ated	Total 122
Terminations	Bankruptcy 0	Default 4	RefVacated 0	Court Trial 0	Dismiss 3	Other 13	Total 20
					End of Period	102	
MCCORMICK, TIMOTHY Pending at Beg of Period 68 Terminations			New Cases Filed 10	Cases Trai	ated	Total 78	
Terrimiations	Bankruptcy 0	Default 2	RefVacated 0	Court Trial 0	Dismiss 5	Other 4	Total 11
					Total Pending at E	and of Period	67
MCDONNELL, NANCY R Pending at Beg of Period 4]	New Cases Filed	Cases Trai	nsferred In / Reactive	ated	Total 4
Terminations	Bankruptcy 0	Default 0	RefVacated 0	Court Trial	Dismiss 0	Other 0	Total 0
					Total Pending at E	nd of Period	4
	T g at Beg of Period 79	1	New Cases Filed 8				
Terminations	Bankruptcy 1	Default 4	RefVacated 0	Court Trial	Dismiss 4	Other 4	Total 13
					Total Pending at E	nd of Period	75
	g at Beg of Period 97	1	New Cases Filed	Cases Tran	sferred In / Reactive	ated	Total 107
Terminations	Bankruptcy 0	Default 2	RefVacated 0	Court Trial	Dismiss 9	Other 10	Total 22
					nd of Period	85	
	g at Beg of Period 76	1	New Cases Filed	Cases Tran	ited	Total 91	
Terminations	Bankruptcy 1	Default 2	RefVacated 0	Court Trial 0	Dismiss 3	Other 6	Total 12
					Total Pending at E	nd of Period	79

DATE: 03/08/2023 TIME: 07:28 AM Foreclosure Statistics by Judge Reporting Period: February 2023

PAGE: 4 CMSR1062

Judge							
	g at Beg of Period 89		New Cases Filed 9	Cases Tra	nsferred In / Reactiv	vated	Total 99
Terminations	Bankruptcy 0	Default 4	RefVacated 0	Court Trial	Dismiss 3	Other 6	Total
					Total Pending at	End of Period	86
	g at Beg of Period 63		New Cases Filed 8	Cases Tra	nsferred In / Reactiv	vated	Total 71
Terminations	Bankruptcy 0	Default 0	RefVacated 0	Court Trial 0	Dismiss 6	Other 6	Total 12
					Total Pending at I	End of Period	59
	g at Beg of Period 79		New Cases Filed 6	Cases Trai	nsferred In / Reactiv	vated	Total 86
Terminations	Bankruptcy 0	Default 6	RefVacated 0	Court Trial 0	Dismiss 3	Other 7	Total 16
					Total Pending at I	End of Period	70
RUSSO, MICHAEL J Pending at Beg of Period 71			New Cases Filed 7	Cases Trai	Cases Transferred In / Reactivated 0		
Terminations	Bankruptcy 2	Default 0	RefVacated 0	Court Trial 0	Dismiss 2	Other 4	Total 8
					Total Pending at E	End of Period	70
	GARET g at Beg of Period 51	1	New Cases Filed 6	Cases Tran	Total 57		
Terminations	Bankruptcy 0	Default 1	RefVacated 0	Court Trial 0	Dismiss 6	Other 0	Total 7
					Total Pending at E	End of Period	50
	g at Beg of Period 73	1	New Cases Filed 6	Cases Tran	nsferred In / Reactive	ated	Total 79
Terminations	Bankruptcy 0	Default 4	RefVacated 0	Court Trial	Dismiss 8	Other 7	Total 19
					Total Pending at E	and of Period	60
	TRICKLAND at Beg of Period 97	1	New Cases Filed	Cases Tran	sferred In / Reactive	ated	Total 106
Terminations	Bankruptcy 1	Default 5	RefVacated 0	Court Trial	Dismiss 1	Other 8	Total 15
					Total Pending at E	and of Period	91

DATE: 03/08/2023 TIME: 07:28 AM Foreclosure Statistics by Judge Reporting Period: February 2023

PAGE: 5 CMSR1062

Judge								
	g at Beg of Period 93		New Cases Filed 10	Cases Tra	nsferred In / Reactiv 0	vated	Total 103	
Terminations	Bankruptcy 0	Default 3	RefVacated 0	Court Trial 0	Dismiss 2	Other 6	Total 11	
					Total Pending at I	End of Period	92	
	HAEL P g at Beg of Period 84		New Cases Filed	Cases Tra	nsferred In / Reactiv 0	rated	Total 93	
Terminations	Bankruptcy 0	Default 4	RefVacated 0	Court Trial 0	Dismiss 5	Other 6	Total 15	
					78			
SHEEHAN, BRENDAN J Pending at Beg of Period 49 Terminations			New Cases Filed Cases Transferred In / Reactivated 5 1				Total 55	
Terminations	Bankruptcy 0	Default 1	RefVacated 0	Court Trial 0	Dismiss 0	Other 3	Total 4	
					Total Pending at F	End of Period	51	
SUTULA, JOHN D Pending at Beg of Period 109			New Cases Filed	Cases Tran	nsferred In / Reactiv 2	ated	Total 122	
Terminations	Bankruptcy 5	Default 3	RefVacated 0	Court Trial 0	Dismiss 2	Other 6	Total 16	
				ž.	Total Pending at E	End of Period	106	
	ANN g at Beg of Period 56		New Cases Filed					
Terminations	Bankruptcy 0	Default 1	RefVacated 0	Court Trial	Dismiss 4	Other 0	Total 5	
					Total Pending at E	and of Period	63	
	g at Beg of Period 92		New Cases Filed	Cases Tran	asferred In / Reactive	ated	Total 99	
Terminations	Bankruptcy 0	Default 2	RefVacated 0	Court Trial 0	Dismiss 5	Other 11	Total 18	
					Total Pending at E	and of Period	81	
	M g at Beg of Period 94		New Cases Filed	Cases Tran	ated	Total 110		
Terminations	Bankruptcy 0	Default 1	RefVacated 0	Court Trial	Dismiss 6	Other 7	Total 14	
					Total Pending at E	nd of Period	96	

VODREY, WILLIAM F. B.

DATE: 03/08/2023 TIME: 07:28 AM Foreclosure Statistics by Judge

Reporting Period: February 2023

PAGE: 6 CMSR1062

dge							
Pending at Beg of Period 115 Terminations		1	New Cases Filed 6	Cases Trai	nsferred In / Reactive 0	Total 121	
Terminations	Bankruptcy 1	Default 10	RefVacated 0	Court Trial	Dismiss 5	Other 9	Total 25
					Total Pending at E	nd of Period	96

Monthly Summary

MONTHLY SUMMARY February 2023

TRIALS

		AS	SIGN	ED		JU	RY	C	OUR	T			PEND	ING		+
NAME	PEND	CV	CR	TOT	CV	CR	TOT	CV	CR	TOT	DISP	CV	FR	CR	TOT	
Richard A. Bell	395	46	28	74	0	0	0	0	0	0	84	179	95	111	385	+ 10
Deena R. Calabrese	456	41	24	65	0	0	0	0	0	0	99	189	103	130	422	+ 34
Maureen Clancy	374	45	22	67	0	1	1	1	0	1	80	195	61	105	361	+ 13
Cassandra Collier-Willia	522	39	40	79	0	0	0	0	0	0	93	217	65	226	508	+ 14
Peter J. Corrigan	492	41	28	69	0	1	1	0	0	0	75	260	47	179	486	+ 6
Nancy A. Fuerst	434	43	24	67	0	0	0	0	0	0	83	234	81	103	418	+ 16
Steven E. Gall	484	45	28	73	0	1	1	1	1	2	66	217	83	191	491	- 7
Hollie L. Gallagher	386	44	27	71	1	0	1	0	1	1	100	211	55	91	357	+ 29
Kelly A. Gallagher	417	43	27	70	0	1	1	0	0	0	69	219	106	93	418	- 1
Shannon M. Gallagher	398	47	27	74	0	0	0	1	0	1	95	207	75	95	377	+ 21
Daniel Gaul	482	43	28	71	0	1	1	0	0	0	80	228	92	153	473	+ 9
Emily Hagan	447	44	33	77	0	2	2	0	0	0	106	196	88	134	418	+ 29
Kevin J. Kelley	533	42	37	79	0	0	0	0	0	0	101	197	85	229	511	+ 22
Ashley Kilbane	448	45	32	77	0	0	0	0	0	0	85	211	81	148	440	+ 8
David T. Matia	429	43	30	73	0	2	2	0	0	0	82	222	102	96	420	+ 9
Timothy McCormick	405	42	32	74	0	0	0	0	0	0	73	227	67	112	406	- 1
William T. McGinty	486	42	41	83	0	1	1	0	1	1	93	260	75	141	476	+ 10
Sherrie Miday	475	47	26	73	0	0	0	1	1	2	94	244	84	126	454	+ 21
Brian Mooney	392	48	28	76	0	0	0	0	0	0	56	222	79	111	412	- 20
Jennifer O'Donnell	497	47	27	74	0	0	0	1	0	1	88	197	85	201	483	+ 14
John P. O'Donnell	374	36	25	61	0	0	0	0	0	0	68	198	58	111	367	+ 7
John J. Russo	366	42	28	70	0	1	1	0	0	0	79	172	69	116	357	+ 9
Michael J. Russo	372	43	25	68	1	1	2	0	0	0	55	215	70	100	385	- 13
Nancy Margaret Russo	231	48	20	68	0	0	0	0	0	0	74	112	50	63	225	+ 6
Jeffrey P. Saffold	604	47	30	77	0	0	0	0	1	1	99	259	59	264	582	+ 22
Shirley Strickland Saffold	510	47	34	81	0	0	0	0	0	0	93	226	91	181	498	+ 12
Andrew J. Santoli	428	43	37	80	1	2	3	0	0	0	89	222	92	105	419	+ 9
Michael P. Shaughnessy	396	44	34	78	0	1	1	0	0	0	77	190	77	130	397	- 1
Brendan J. Sheehan	161	22	5	27	0	0	0	1	0	1	17	95	49	27	171	- 10
John D. Sutula	740	45	42	87	0	1	1	1	0	1	95	315	104	313	732	+ 8
Kathleen Ann Sutula	531	46	27	73	0	0	0	0	0	0	64	235	62	243	540	- 9
Joan Synenberg	573	47	29	76	0	0	0	3	0	3	103	262	79	205	546	+ 27
Deborah M. Turner	539	50	34	84	0	1	1	0	1	1	76	293	94	160	547	- 8
William F.B. Vodrey	592	44	36	80	0	1	1	0	0	0	109	211	94	258	563	+ 29
TOTALS	15369	1481	995	2476	3	18	21	10	6	16	2800	7337	2657	5051	15045	+ 324

Year to Date Summary

SUMMARY FOR THE COURT January - February 2023

7777	T A	TO	
1 16	1 4	1	

		AS	SIGNI	ED		JU		C	OUR	Γ			PEND	ING		+
NAME	PEND	CV	CR	TOT	CV	CR	TOT	CV	CR	TOT	DISP	CV	FR	CR	TOT	
Richard A. Bell	388	90	61	151	0	0	0	0	0	0	154	179	95	111	385	+ 3
Deena R. Calabrese	451	88	60	148	0	1	1	0	0	0	177	189	103	130	422	+ 29
Maureen Clancy	373	86	51	137	0	2	2	1	0	1	149	195	61	105	361	+ 12
Cassandra Collier-Willia	511	78	69	147	0	1	1	0	0	0	150	217	65	226	508	+ 3
Peter J. Corrigan	489	80	58	138	0	2	2	0	0	0	141	260	47	179	486	, + 3
Nancy A. Fuerst	409	101	58	159	1	0	1	1	0	1	150	234	81	103	418	- 9
Steven E. Gall	488	90	61	151	0	2	2	2	2	4	148	217	83	191	491	- 3
Hollie L. Gallagher	387	89	52	141	1	1	2	0	1	1	171	211	55	91	357	+ 30
Kelly A. Gallagher	417	87	60	147	0	1	1	0	0	0	146	219	106	93	418	- 1
Shannon M. Gallagher	435	92	59	151	0	0	0	1	0	1	209	207	75	95	377	+ 58
Daniel Gaul	499	86	72	158	0	3	3	0	0	0	184	228	92	153	473	+ 26
Emily Hagan	461	85	78	163	0	2	2	0	0	0	206	196	88	134	418	+ 43
Kevin J. Kelley	525	86	71	157	0	0	0	0	0	0	171	197	85	229	511	+ 14
Ashley Kilbane	438	91	63	154	0	1	1	0	0	0	152	211	81	148	440	- 2
David T. Matia	422	88	54	142	0	2	2	0	0	0	144	222	102	96	420	+ 2
Timothy McCormick	403	87	62	149	0	0	0	1	0	1	146	227	67	112	406	- 3
William T. McGinty	472	86	70	156	0	3	3	0	1	1	152	260	75	141	476	- 4
Sherrie Miday	501	88	51	139	0	0	0	1	1	2	186	244	84	126	454	+ 47
Brian Mooney	405	99	81	180	0	1	1	0	0	0	173	222	79	111	412	- 7
Jennifer O'Donnell	494	93	66	159	0	0	0	1	0	1	170	197	85	201	483	+ 11
John P. O'Donnell	372	75	50	125	0	1	1	0	0	0	130	198	58	111	367	+ 5
John J. Russo	356	86	58	144	0	2	2	1	0	1	143	172	69	116	357	- 1
Michael J. Russo	390	84	28	112	1	3	4	0	0	0	117	215	70	100	385	+ 5
Nancy Margaret Russo	253	93	48	141	0	0	0	0	0	0	169	112	50	63	225	+ 28
Jeffrey P. Saffold	568	92	93	185	0	0	0	0	1	. 1	171	259	59	264	582	- 14
Shirley Strickland Saffold	525	93	59	152	0	0	0	1	0	1	179	226	91	181	498	+ 27
Andrew J. Santoli	443	84	59	143	1	2	3	0	0	0	167	222	92	105	419	+ 24
Michael P. Shaughnessy	373	88	73	161	0	2	2	0	0	0	137	190	77	130	397	- 24
Brendan J. Sheehan	149	45	19	64	0	0	0	1	0	1	42	95	49	27	171	- 22
John D. Sutula	744	90	85	175	0	1	1	2	0	2	187	315	104	313	732	+ 12
Kathleen Ann Sutula	525	90	72	162	0	0	0	1	1	2	147	235	62	243	540	- 15
Joan Synenberg	564	134	84	218	0	1	1	3	0	3	236	262	79	205	546	+ 18
Deborah M. Turner	534	122	70	192	0	2	2	2	1	3	179	293	94	160	547	- 13
William F.B. Vodrey	571	88	76	164	0	2	2	0	0	0	172	211	94	258	563	+ 8
TOTALS	15335	3034	2131	5165	4	38	42	19	8	27	5455	7337	2657	5051	15045	+ 290

Corrections/Adjustments