

Statistics Report April 2023

# Brendan J. Sheehan Administrative and Presiding Judge

## TABLE OF CONTENTS

#### **Criminal Statistics**

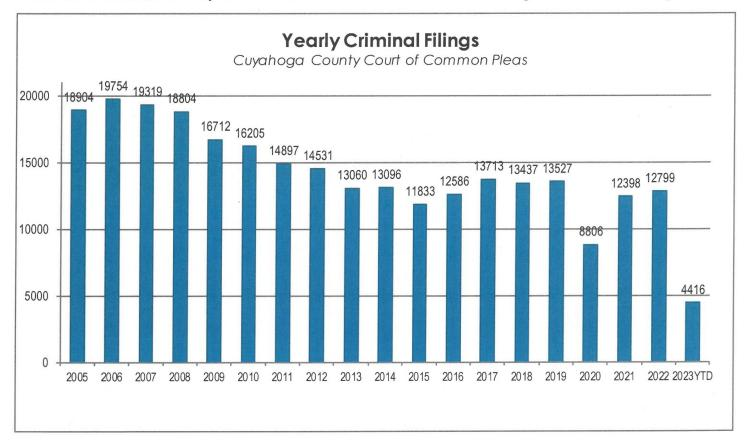
Newly Filed, Re-Activated and Transferred in Cases	4
Yearly Criminal Terminations	5
Pending Criminal Cases End of Period	6
Clearance Rate	7
Arrest to Disposition Timeline	8
Average Arrest to Disposition Timeline (Jail Cases)	9
Average Arrest to Disposition Timeline (Non-Jail Cases)	10
Average Arrest to Disposition Timeline (Jail and Non-Jail Cases)	11
Yearly Average Arrest to Disposition Timeline	12
Indictments and Informations Filed With the Clerk of Courts	13
Bail Case Arraignment Activity	14
Overall Arraignment Statistics	15
Foreclosure Statistics	
Total Pending Judicial Foreclosure Cases Referred to Magistrates	17
Total Pending Tax Lien & Certificate Cases Referred to Magistrates	18
Percentage of Pending Judicial Foreclosure Cases By Filing Year	
Judicial Foreclosure Clearance Rate Year 2023	20
Avg. Number of Days to Disp. (Excl. Bank. Stays & Tax Lien & Tax Cert.)	21
Avg. Number of Days to Disp. (Excl. Bank. Stays & Incl. Tax Lien & Tax Cert.)	22
Total New Judicial Foreclosure Filings	23
New Marsh of Lien/Quiet Title/Partition Case Filings for Years 2011 – 2023 YTD	24
New Marsh of Lien/Quiet Title/Partition Case Filings by month for 2023 YTD	24
New Tax Lien & Certificate Filings for Years 2011 – 2023 YTD	25
New Tax Lien & Certificate Filings by Month for Year 2023 YTD	25
Total New Judicial Foreclosure Filings Years 2011 – 2023 YTD	26
Total New Judicial Foreclosure Filings by Month for Year 2023 YTD	26
Magistrate's Monthly Reports	27
Report CMSR1062 - Judicial Foreclosure Statistics by Judge	35
Monthly Summary	41
Year to Date Summary	43
Corrections/Adjustments	45



# **Criminal Case Statistics**

### Newly Filed, Re-Activated and Transferred in Cases

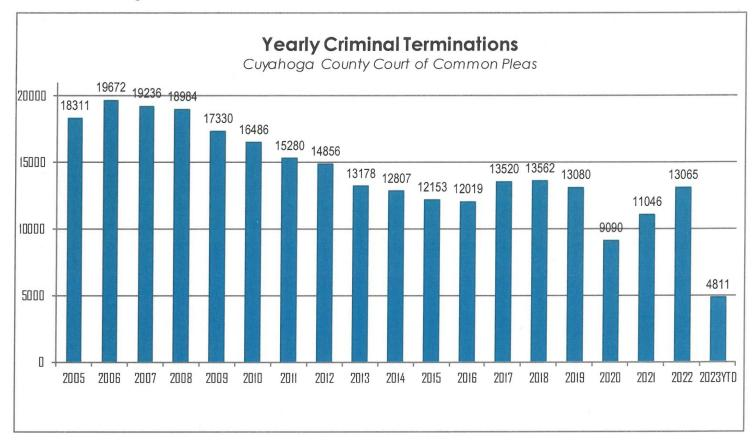
The following chart is a representation of all filed cases in Cuyahoga County Court of Common Pleas from 2005 – April 2023. Newly filed cases are defined as having been arraigned and assigned to a Judge. Re-activated cases are defined as cases where a defendant was unavailable for trial and has now become ready to proceed. Transferred cases are defined as cases moved from one judge's docket to another. This could be due to re-assignment to a Mental Health Judge or after additional information indicates that by Court rule, the case should have been assigned to another Judge.





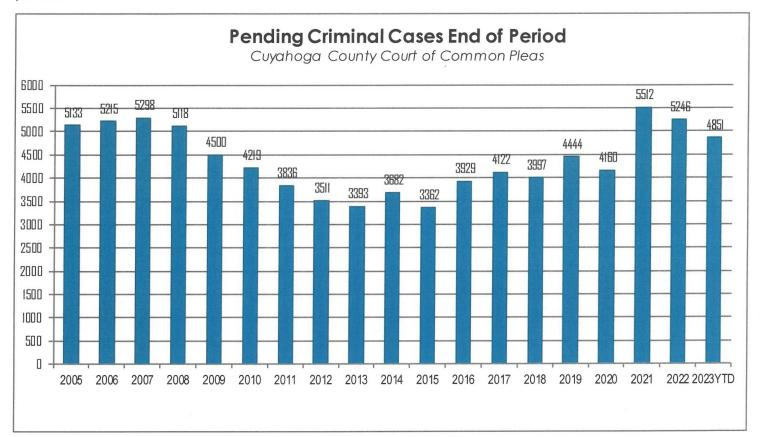
## Yearly Criminal Terminations

The following chart represents cases that have been terminated by the court from 2005 – April 2023. These cases have been terminated either by trial; plea, dismissal or a defendant is unavailable for trial or sentencing.



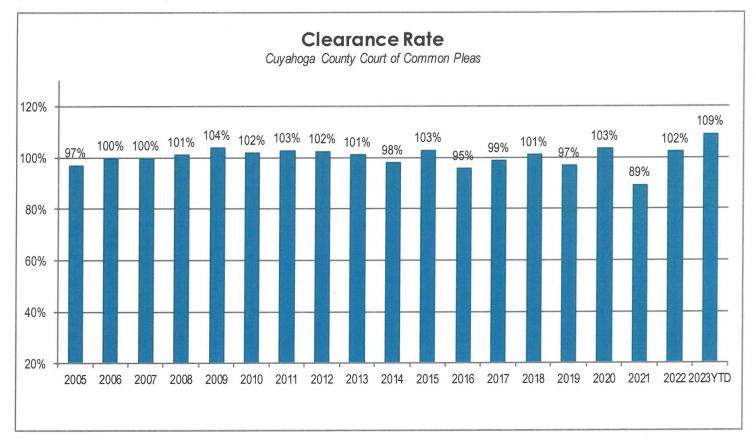
### Pending Criminal Cases End of Period

The following chart represents the total number of cases pending at the end of the reporting period from 2005 – April 2023. Pending criminal cases at the end of the period is determined by adding the total number of pending cases at the beginning of the reporting period, and all newly filed, reactivated and transferred in cases. The total number of cases terminated in the period is subtracted from the sum total pending at the beginning of the period to give the value pending at the end of the period.



#### **Clearance Rate**

The Clearance Rate is the total number of outgoing cases as a percentage of the number of incoming cases. Clearance rate measures whether the court is keeping up with its incoming caseload. If cases are not disposed in a timely manner, a backlog of cases awaiting disposition will grow. A Clearance Rate of 100% indicates that at least as many cases have been filed, reopened, or reactivated in a period have been disposed.



#### Arrest to Disposition Timeline

Arrest to disposition timeline is a method to measure how felony cases flow through the Cuyahoga County Criminal Justice System. By capturing how long a case takes to move from stage to stage, we can examine where problems may exist and where potential improvements in case processing can be made.

The source data was extracted from the Cuyahoga County Court of Common Pleas Case Management System. The overall population of sample data was based on cases terminated in a given month excluding cases that have gone through diversion programs. A case is defined as a defendant and all charges involved in a single incident. The period for the extracted data is from April 2023.

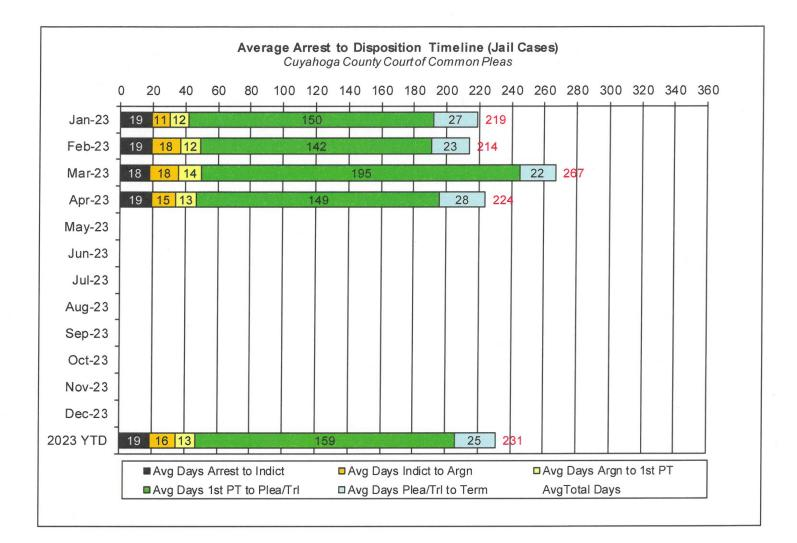
The stages examined were:

Arrest to Indictment Indictment to Arraignment Arraignment to 1<sup>st</sup> Pre-Trial 1<sup>st</sup> Pre-Trial to Plea/Trial Plea/Trial to Termination

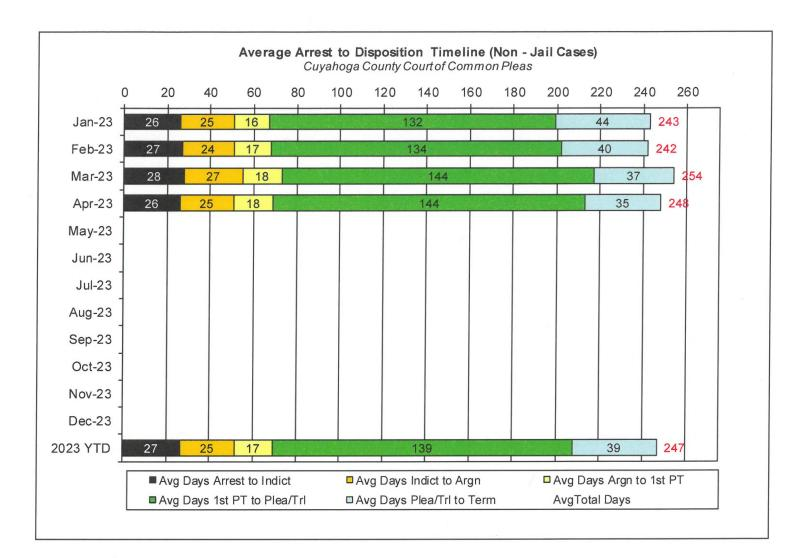
Due to the fact that each case may or may not have all of the stage date elements, a method to arrive at stage averages was applied. For a case to be included in the average for a stage there would need to be both dates for the given stage. A case would be included in the Arrest to Indictment stage if both arrest date and indictment date were available. This method was applied to each of the five stages. Next we calculated the total number of cases that met the date criteria for each of the ranges and also the total number of days between each date. To arrive at an average, the total number of days for each case in each range was calculated and divided by the total number of cases that met the date criteria. If a case had a time period or periods where the defendant was capiased or referred to the Psych Clinic, that amount of time was subtracted from the appropriate range. For re-indicted cases, the original arrest date is used.

The following three charts are for Jail, Non-Jail and combined Jail and Non-Jail cases. Jail and Non-Jail cases are defined by the posting of bond prior to plea or trial.

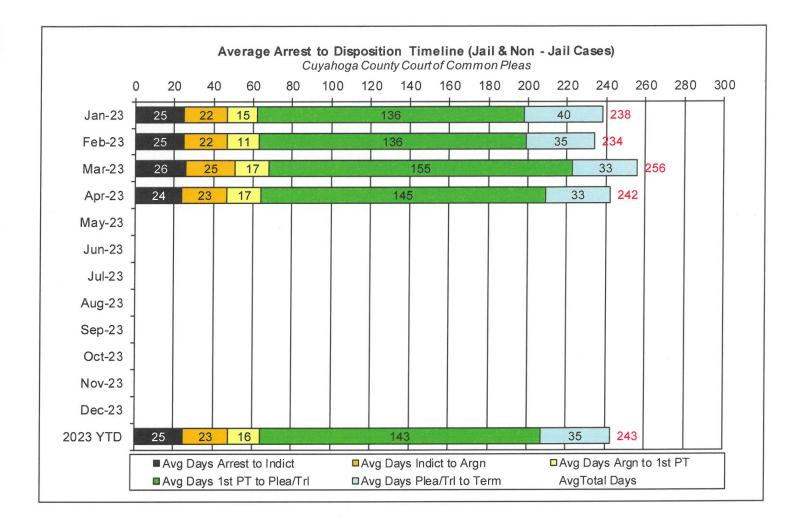
### Average Arrest to Disposition Timeline (Jail Cases)

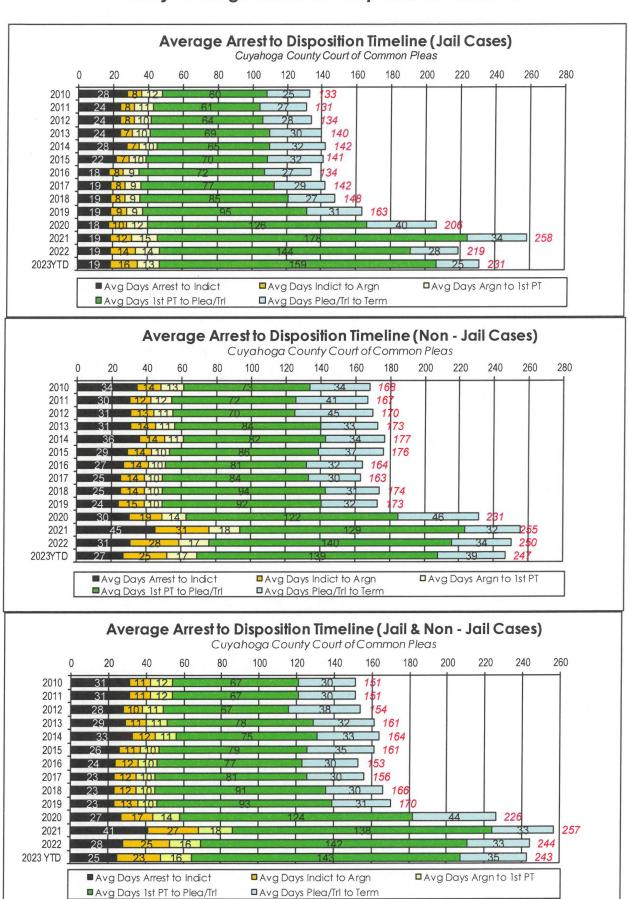


## Average Arrest to Disposition Timeline (Non-Jail Cases)



Average Arrest to Disposition Timeline (Jail and Non-Jail Cases)

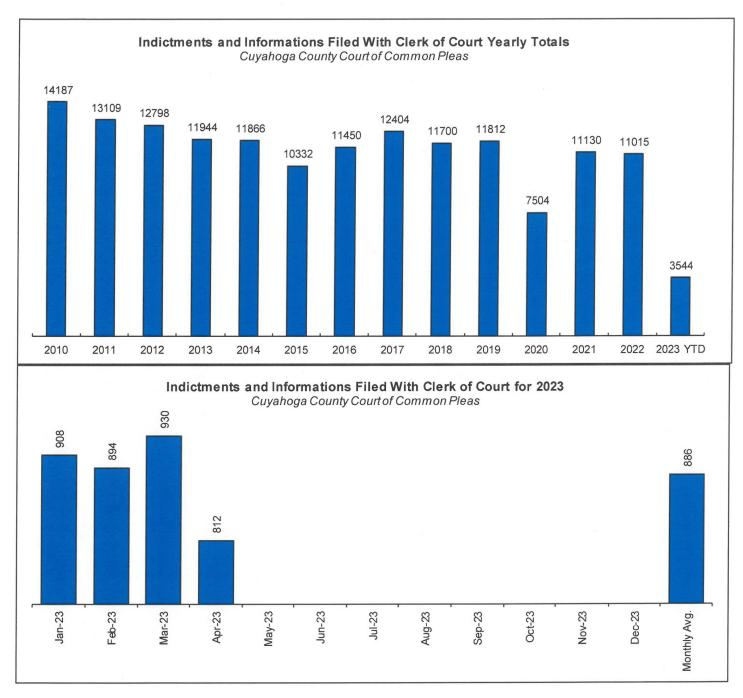




#### Yearly Average Arrest to Disposition Timeline

#### Indictments and Informations Filed With the Clerk of Courts

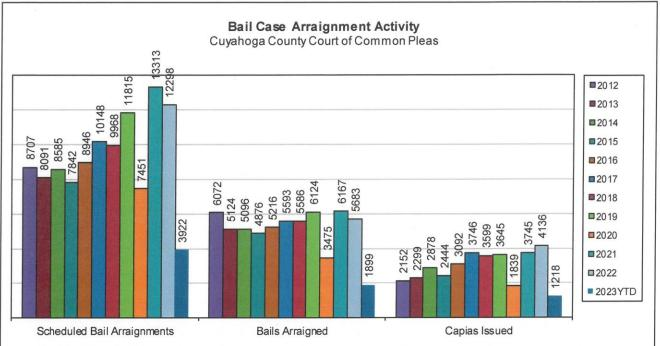
The following charts are reflective of Indictments and Informations filed with the Criminal Clerk of Courts from 2010. The source for this information was the Criminal Clerk's Office.

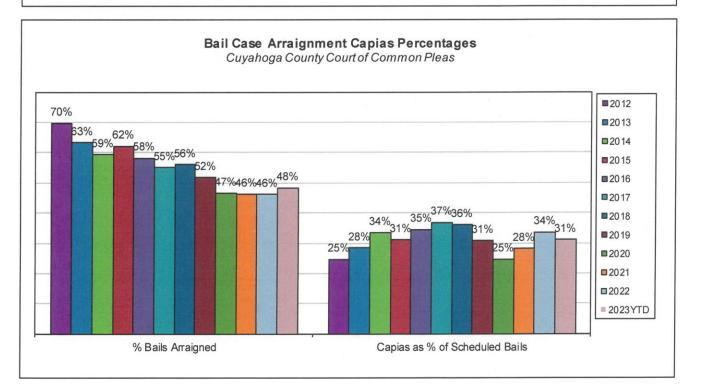




## **Bail Case Arraignment Activity**

The following charts are reflective of arraignment activity where the defendant was not incarcerated at the time of arraignment. The source for this information was the Criminal Records Department.

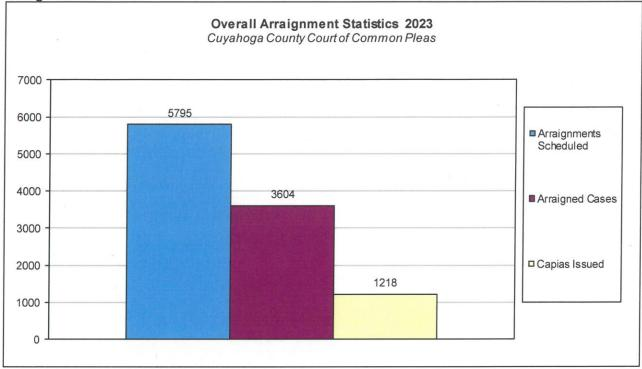


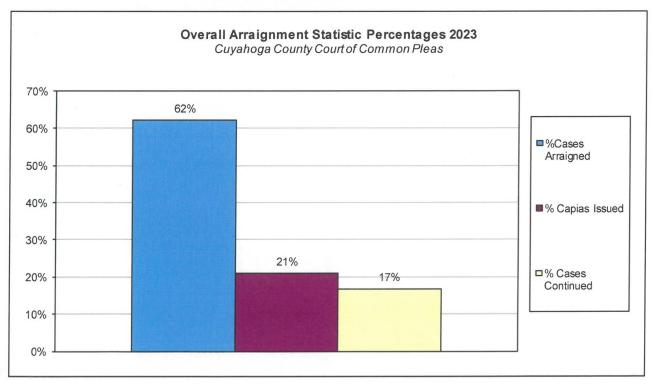




#### **Overall Arraignment Statistics**

The arraignment statistics were provided by the Criminal Records Department. They are provided to give a representation of arraignment activity in the Court in 2023. These statistics include jail and non – jail arraignments.





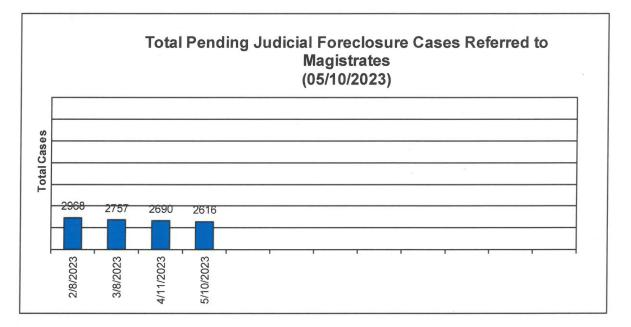


# Judicial Foreclosure Statistics

<sup>1</sup> For clarification purposes, Foreclosure cases in this report are identified as Judicial Foreclosure filings (filing codes 1460 (Foreclosure Marsh. Of Lien), 1465(Tax Lien), 1466 (Tax Certificate), 1470 (Quiet Title), and 1480 (Partition)). These cases are different from Board of Revision Foreclosures, which are not reported here.

## Total Pending Judicial Foreclosure Cases Referred to Magistrates


The following chart is a display of the total number of pending Judicial Foreclosure cases referred to the Magistrates on specific dates. The table below shows the number of these cases pending from each year since 2012.



	As of:	2/8/2023	3/8/2023	4/11/2023	5/10/2023				
Year									
2010		1	0	1	1				
2013		1	0	0	1				
2014		0	0	0	0				
2015	-	4	3	2	2				
2016		7	5	4	3				
2017		5	5	5	4				
2018		14	14	10	7				
2019		48	35	28	24				
2020		52	38	30	27				
2021		249	167	111	92				
2022		2173	1764	1394	1090				
2023		414	726	1105	1365				
Total		2968	2757	2690	2616				

#### Total Pending Tax Lien & Certificate Cases Referred to Magistrates

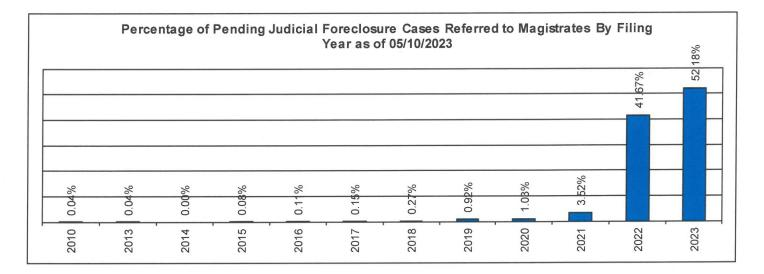
The following chart is a display of the number of pending tax Judicial Foreclosure cases referred to the Magistrates on specific dates. The table below shows the number of pending tax Judicial Foreclosure cases in each year since 2010.



	As of:	2/8/2023	3/8/2023	4/11/2023	5/10/2023					
Year							1.00			
2010		1	1	1	1					
2013		1	0	0	1					
2014		0	0	0	0					
2015		4	4	3	3					
2016		3	2	2	1					
2017		0	0	0	0					
2018		5	5	4	1					
2019		6	5	4	4					
2020	Ŷ	21	16	12	13					
2021		150	91	52	41					
2022		755	584	436	312					
2023		159	264	376	460					
Total		1105	972	890	837					

## Percentage of Pending Judicial Foreclosure Cases By Filing Year

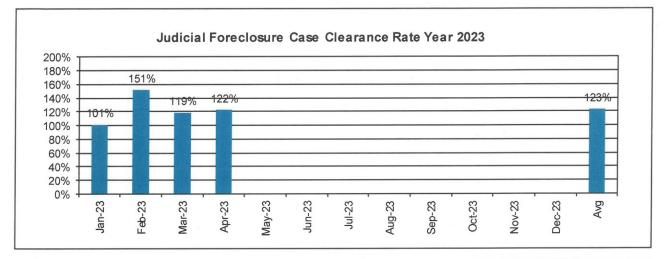
The following chart is a representation of the total number of pending Judicial Foreclosure cases by filing year expressed as a percentage on a specific date. The table below is the supporting data for this chart.

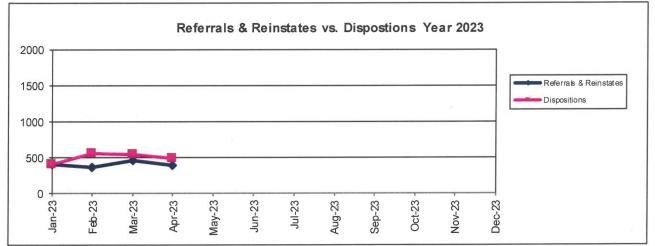


	As of:	5/10/2023	% of Total
Year			
2010		1	0.04%
2013		1	0.04%
2014		0	0.00%
2015		2	0.08%
2016		3	0.11%
2017		4	0.15%
2018		7	0.27%
2019		24	0.92%
2020		27	1.03%
2021		92	3.52%
2022		1090	41.67%
2023		1365	52.18%
Total		2616	100.00%

## Judicial Foreclosure Clearance Rate Year 2023

The Clearance Rate is the number of outgoing cases as a percentage of the number of incoming cases. Clearance rate measures whether the court is keeping up with its incoming caseload. If cases are not disposed in a timely manner, a backlog of cases awaiting disposition will grow. A Clearance Rate of 100% indicates that at least as many cases as have been filed, reopened, or reactivated in a period have been disposed.



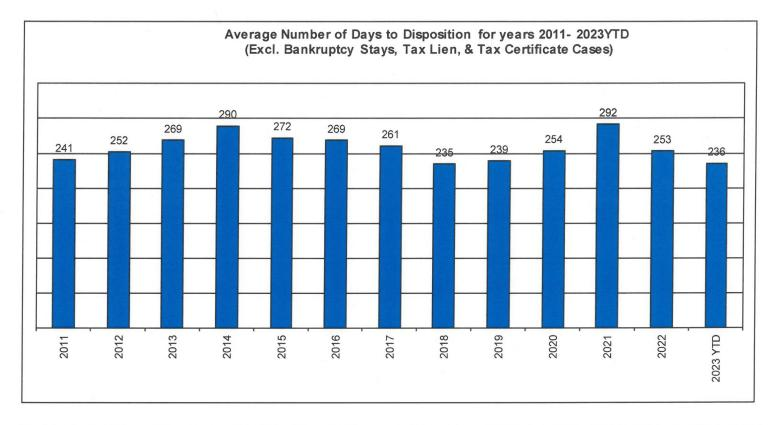



	Referrals &		Clearance
	Reinstates	Dispositions	Rate
Jan-23	403	408	101%
Feb-23	369	559	151%
Mar-23	458	544	119%
Apr-23	395	483	122%
May-23			
Jun-23			
Jul-23			
Aug-23			
Sep-23			
Oct-23			
Nov-23			
Dec-23			
Avg	406	499	123%
Total	1625	1994	



#### Avg. Number of Days to Disp. (Excl. Bank. Stays & Tax Lien & Tax Cert.)

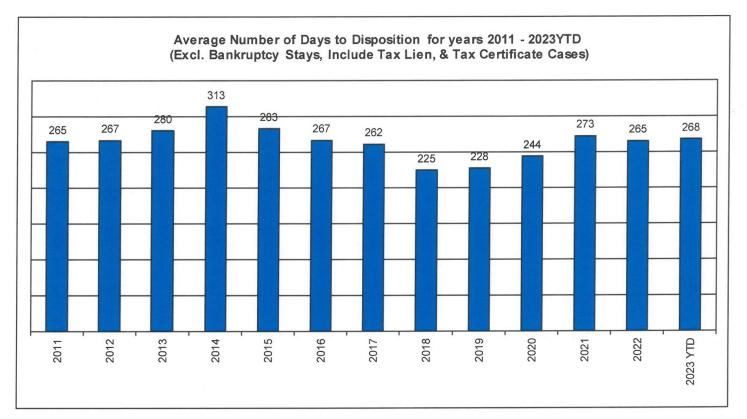
The average number of days to disposition is the number of days from filing to a final disposition entry being filed with the Clerk of Court. The data sample is based on all judicial foreclosure cases terminated by decree or dismissal (cases terminated by bankruptcy are not included) in a month. Each case is examined to determine the number of days between filing and termination with the periods that a case may have been in bankruptcy subtracted. Adding the total days of all of the cases minus bankruptcy periods and dividing by the total number of cases calculates the average. In the following chart, tax judicial foreclosure cases are excluded.

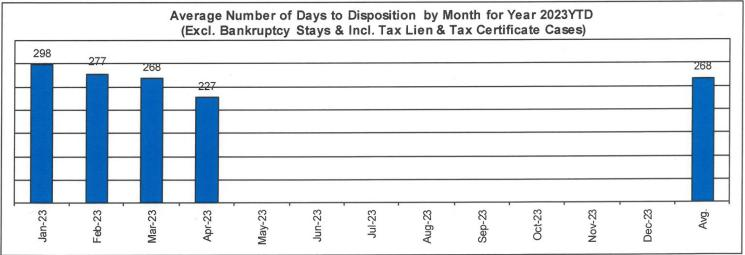




#### Avg. Number of Days to Disp. (Excl. Bank. Stays & Incl. Tax Lien & Tax Cert.)

The average number of days to disposition is the number of days from filing to a final disposition entry being filed with the Clerk of Court. The data sample is based on all Judicial Foreclosure cases terminated by decree or dismissal (cases terminated by bankruptcy are not included) in a month. Each case is examined to determine the number of days between filing and termination with the periods that a case may have been in bankruptcy subtracted. Adding the total days of all of the cases minus bankruptcy periods and dividing by the total number of cases calculates the average. In the following chart, all types of Judicial Foreclosure cases are included.

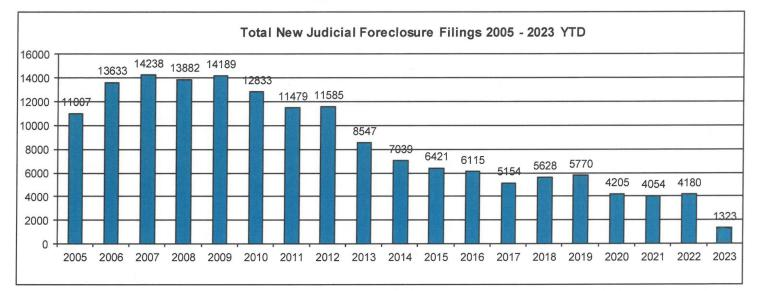




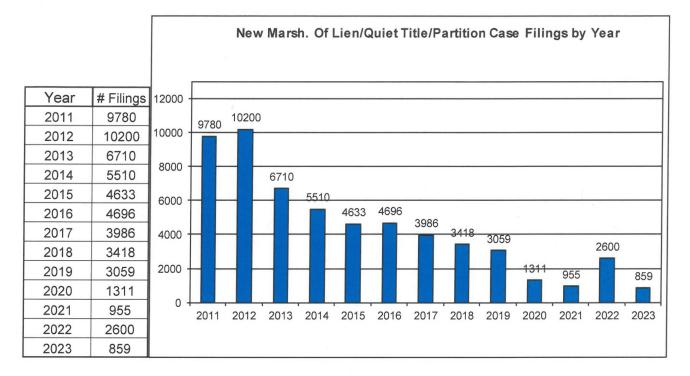
### **Total New Judicial Foreclosure Filings**

The following charts are provided as a historical view of new judicial foreclosure filings.

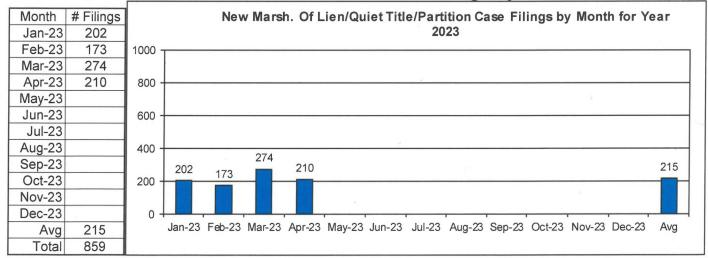
- 1. Total New Judicial Foreclosure Filings from 2005 2023 by year
- 2. Total New Marsh of Lien/Quiet Title/Partition Filings from 2011 2023 by month
- 3. Total New Tax Lien & Tax Certificate Filings for 2011 2023 by month
- 4. Total New Judicial Foreclosure Filings from 2011 2023 by month

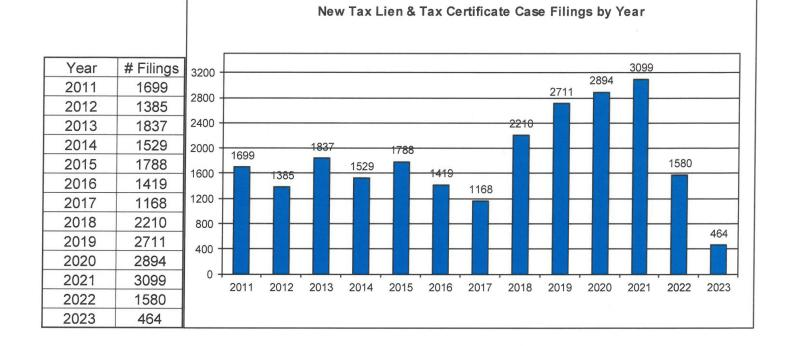


New Marsh of Lien/Quiet Title/Partition Case Filings for Years 2011 – 2023 YTD



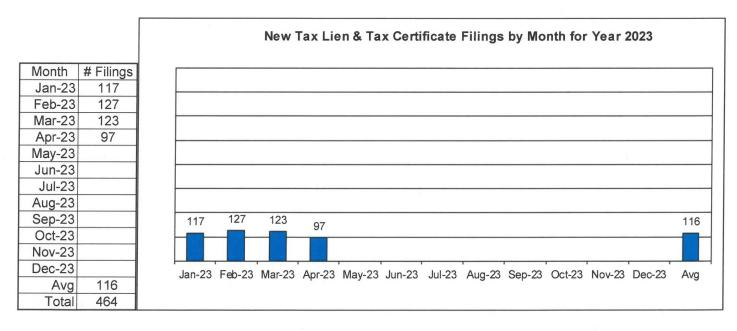
#### New Marsh of Lien/Quiet Title/Partition Case Filings by month for 2023 YTD





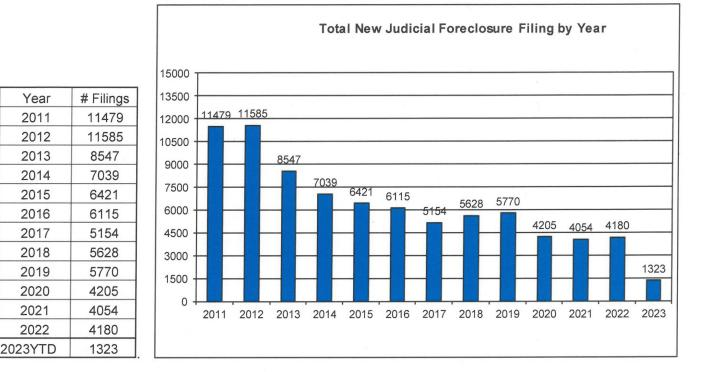
New Tax Lien & Certificate Filings for Years 2011 – 2023 YTD

New Tax Lien & Certificate Filings by Month for Year 2023 YTD

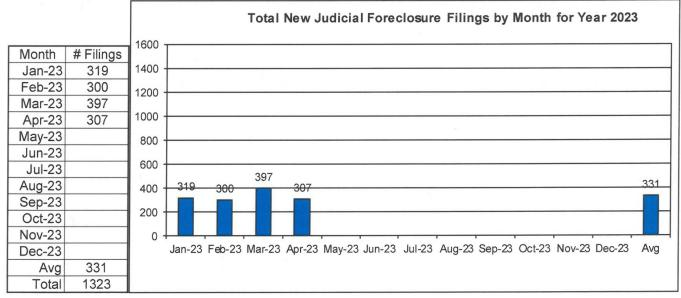








## Total New Judicial Foreclosure Filings by Month for Year 2023 YTD



## Magistrate's Monthly Reports

The Magistrates' Monthly Report consists of 5 reports. Below is a description of each.

#### Magistrate's Monthly Supplemental Journal Entry Report (R415)

Retrieves total number of supplemental entries and Decrees of Confirmation of Sheriff's sale created during a specific period. A supplemental entry is any journal created by a magistrate, which does not close out a case. For example, any magistrate's order (MG) setting a hearing, any journal entry (JE) ruling on a motion, journals confirming Sheriff's sales, etc.).

#### Magistrate's Full Disposition Count by Magistrate Report (R413)

Retrieves total number of cases disposed of during a specific period. The dispositions are grouped by Magistrate and then broken down by the type of disposition (i. e. Default, Dismissed with Prejudice, Dismissed without Prejudice, etc.) This report can be printed three different ways. Including tax cases (Full Dispositions), excluding tax cases (Non-Tax Dispositions), and Tax cases only (Tax Dispositions).

#### Magistrate's Monthly Cases Referred/Reinstated Report (R418)

Retrieves newly filed cases referred to the Magistrates Dept. and cases previously disposed by the Magistrates Dept. that are reinstated and re-referred to the magistrates. The cases are separated by Tax (filing code 1465; Tax Judicial Foreclosure & 1466; Tax Certificate Judicial Foreclosure) and Non-Tax (1460; Judicial Foreclosure Marsh. Of Lien, 1480; Partition, 1470; Quiet Title, misc. (i. e. 1391; Contract Other, etc.).

#### Magistrate's Monthly Hearing Totals Report (R3146)

Retrieves total number of hearings held during one month. The hearings are grouped by Magistrate and then broken down by what type hearing was held (i. e. Default, Pretrial, etc.).

#### Magistrate's Monthly Case Load Report (R3147)

Retrieves individual caseload totals for individual magistrates during a specific period. The cases are grouped by magistrate and then broken down by case type (i. e. tax judicial foreclosure, tax certificate judicial foreclosure and non-tax judicial foreclosure).

DATE: 05/10/2023 TIME: 7:10 AM

#### OFFICE OF THE MAGISTRATES MAGISTRATE'S MONTHLY SUPPLEMENTALS BY CASE REPORTING PERIOD: APRIL 2023

PAGE: 1 CMSR415D

#### SUPPLEMENTALS

AUGUSTYN		161
BUCHA		180
DAY		254
DYKE		172
GOZELANCZYK	-	212
HEGYES		183
JACKSON		169
JACKSON		173
KLEIN		161
LUCAS		141
LUNSFORD		227
UNACCOUNTED	FOR	0
	TOTAL	2033

TOTAL

#### CONFIRMATIONS

1

#### DATE: 05/10/2023

TIME: 7:11 AM

#### CUYAHOGA COUNTY COURT OF COMMON PLEAS OFFICE OF THE MAGISTRATES Full Disposition Count by Magistrate REPORTING PERIOD: FROM 04/01/2023 TO 04/30/2023

PAGE: 1 CMSR413

MagID	Dispose Type	Tax Cert.	Tax Treas.	Total
KCA MAG'S 1	Bank Def Dism Ref. Vacate Court Trial Other OTAL	0 0 0 0 0 0 0	0 0 4 0 0 12 16	0 6 10 0 1 15 <b>32</b>
MAGBI		v	10	<u>57</u>
SMB <u>MAG'S T</u>	Bank Def Dism Ref. Vacate Court Trial Other OTAL	0 0 0 0 0 0 0 0 0	1 0 3 0 0 11 15	1 8 13 0 0 13 <b>35</b>
CD <u>MAG'S T</u>	Bank Def Dism Ref. Vacate Court Trial Other OTAL	0 0 0 0 0 0 0 0	0 0 2 0 0 6 <b>8</b>	1 10 20 0 1 11 <b>43</b>
JTD <u>Mag's t</u>	Bank Def Dism Ref. Vacate Court Trial Other OTAL	0 0 0 0 1 <b>1</b>	0 0 1 0 9 <b>10</b>	0 3 14 0 0 16 <b>33</b>
BSG <u>MAG'S T</u>	Bank Def Dism Ref. Vacate Court Trial Other <u>OTAL</u>	0 0 0 0 1 1 1	0 0 1 0 0 15 16	3 15 10 0 0 19 <b>47</b>
DKH <u>MAG'S T</u>	Bank Def Dism Ref. Vacate Court Trial Other <u>OTAL</u>	0 0 0 0 2 <b>2</b>	0 0 2 0 0 32 <b>34</b>	2 19 21 0 39 <b>81</b>
ARJ <u>MAG'S T</u> O	Bank Def Dism Ref. Vacate Court Trial Other OTAL	0 1 0 0 0 0 1	0 0 1 0 0 12 <b>13</b>	0 7 10 0 0 19 <b>36</b>
<b>JLJ</b> RE 1997 - 2023	Bank Def Dism	0 0 0	0 0 6	2 9 26

Decrees Defaults Other Court Trial Dismissals	312 98 208 6 158
Bankruptcy	13
Ref. Vacated	0
Grand Total	483

#### DATE: 05/10/2023

TIME: 7:11 AM

#### CUYAHOGA COUNTY COURT OF COMMON PLEAS OFFICE OF THE MAGISTRATES Full Disposition Count by Magistrate REPORTING PERIOD: FROM 04/01/2023 TO 04/30/2023

MagID	Dispose Type	Tax Cert.	Tax Treas.	Total
	Ref. Vacate	0	0	0
	<b>Court Trial</b>	0	0	0
	Other	0	13	18
<u>MAG'S 1</u>	OTAL	0	19	<u>55</u>
MK				
1. LANK	Bank	0	0	0
	Def	Õ	Õ	5
	Dism	0	5	17
	Ref. Vacate	0	0	0
	Court Trial	0	0	0
	Other	0	9	12
MAG'S T	OTAL	0	14	34
PL	Bank Def Dism	0 1 0	0 0 2	1 13 6
	Ref. Vacate	0	0	0
	Court Trial	0	0	2
	Other	0	17	26
MAG'S T		ĭ	19	<u>48</u>
GL				
	Bank	0	2	3
	Def	1	0	3
	Dism	0	6	11
	Ref. Vacate	0	0	0
	<b>Court Trial</b>	0	0	2
	Other	0	11	20
MAG'S T	OTAL	1	19	<u>39</u>

**DATE:** 05/10/2023 **TIME:** 07:11 AM

#### OFFICE OF THE MAGISTRATES MAGISTRATE'S MONTHLY REF/REIN CASES FROM 04/01/2023 TO 04/30/2023

**CMSR418** 

MAGISTRATE		NEW REFERRALS				REINSTATED			
1	Tax Treas.	Tax Cert.	Non-Tax	Total	Tax Treas.	Tax Cert.	Non-Tax	Total	
AUGUSTYN/KEVIN/C	4	0	21	25	0	0	2	2	
BUCHA/STEPHEN/M	5	0	24	29	0	0	1	1	
DAY/CHRISTOPHER/	6	0	40	46	0	0	1	1	
DYKE/JOHN/T	7	1	23	31	0	0	1	1	
GOZELANCZYK/BRIAN/S	4	0	31	35	0	0	1	1	
HEGYES/DEAN/K	9	1	27	37	0	0	1	1	
JACKSON/AMY/R	7	0	28	35	0	0	0	0	
JACKSON/JIM/L	13	0	18	31	0	0	0	0	
KLEIN/MONICA/	10	2	21	33	1	0	0	1	
LUCAS/PAUL/	14	0	30	44	0	0	2	2	
LUNSFORD/GINA/	13	0	25	38	1	0	0	1	
			200	20.4			0	11	
TOTAL	92	4	288	384	2	0	9	11	
COMBINED TOTAL 39	95								

DATE: 05/10/2023 TIME: 07:11 AM

#### OFFICE OF THE MAGISTRATES MAG MONTHLY HEARING TOTALS Reporting Period: April 2023

456

PAGE: 1 CMSR3146

		Monthly Hearing Total
AUGUSTYN		
Default Hearings	0	
Tax Hearings	0	
Pretrials	25	
TOTAL:	25	
BUCHA		
Default Hearings	0	
Tax Hearings	0	
Pretrials	43	
TOTAL:	43	
DAY		
Default Hearings	0	
Tax Hearings	0	
Pretrials	34	
TOTAL:	34	
DYKE		
Default Hearings	12	
Tax Hearings	6	
Pretrials	17	
TOTAL:	35	
GOZELANCZYK		
Default Hearings	0	
Tax Hearings	0	
Pretrials	53	
TOTAL:	53	
HEGYES		
Default Hearings	0	
Tax Hearings	0	
Pretrials	28	
TOTAL:	28	
JACKSON		
Default Hearings	18	
Tax Hearings	11	
Pretrials	41	
TOTAL:	70	
JACKSON		
Default Hearings	14	
Tax Hearings	14	
Pretrials	15	
TOTAL:	43	
KLEIN		
Default Hearings	0	
Tax Hearings	0	
Pretrials	37	
TOTAL:	37	
LUCAS		
Default Hearings	0	
Tax Hearings	0	
Pretrials	44	

DATE: 05/10/2023 TIME: 07:11 AM

#### OFFICE OF THE MAGISTRATES MAG MONTHLY HEARING TOTALS Reporting Period: April 2023

TOTAL:	44
LUNSFORD	
Default Hearings	0
Tax Hearings	1
Pretrials	43
TOTAL:	44

DATE: 05/10/2023 TIME: 7:12 AM

# Office of the Magistrates Magistrate's Monthly Case Load MONTH: APRIL 2023

PAGE: 1 CMSR3147

		MONTH: 2	APRIL 2023		
Magistrate Name	Non Tax Total	Tax Cert.	Tax Treas.	Total Tax	Total Cases
AUGUSTYN	91	4	51	55	146
BUCHA	112	4	34	38	150
DAY	155	4	57	61	216
DYKE	127	4	64	68	195
GOZELANCZYK	225	5	95	100	325
HEGYES	235	8	84	92	327
JACKSON	188	7	69	76	264
JACKSON	176	6	72	78	254
KLEIN	151	5	74	79	230
LUCAS	210	4	89	93	303
LUNSFORD	157	5	79	84	241
WEISS	0	0	1	1	1
Non Ta	ax Total: 1827 Ce	rt.Tax Total: 56 Tax	Treas. Total: 769 Tota	l Tax: 825 To	tal Cases: 2652

© PROWARE 1997 - 2023



#### Report CMSR1062 - Judicial Foreclosure Statistics by Judge

Report CMSR1062 provides a list of judicial foreclosure case activity for each Judge. The report identifies how many cases were pending at the beginning of the period. The new cases filed and cases that were transferred in or reactivated are added to the number pending at the beginning of the period. It then shows the type and number of terminations for the period. The total terminations are subtracted from the total pending which provides the pending at the end of the period.

Foreclosure Statistics by Judge

DATE: 05/10/2023 TIME: 07:08 AM

Reporting Period: April 2023

PAGE: 1 CMSR1062

Judge								
AMBROSE, DICK Pending at Beg of Period 1		New Cases Filed 0	Cases Tra	nsferred In / Reactiv	vated	Total 1		
Terminations Bankruptcy 0	Default 0	RefVacated 0	Court Trial 0	Dismiss 0	Other 0	Total 0		
				Total Pending at 1	End of Period	1		
BELL, RICHARD A Pending at Beg of Period 89		New Cases Filed 4	Cases Tra	nsferred In / Reactiv 0	vated	Total 93		
Terminations Bankruptcy 0	Default 4	RefVacated 0	Court Trial 0	Dismiss 3	Other 10	Total 17		
				End of Period	76			
CALABRESE, DEENA R Pending at Beg of Period 87 Terminations		New Cases Filed 8						
Bankruptcy 0	Default 2	RefVacated 0	Court Trial 0	Dismiss 4	Other 3	Total 9		
				Total Pending at I	End of Period	88		
CLANCY, MAUREEN Pending at Beg of Period 60		New Cases Filed 11	Cases Trar	nsferred In / Reactiv 1	rated	Total 72		
Terminations Bankruptcy 2	Default 0	RefVacated 0	Court Trial 0	Dismiss 2	Other 3	Total 7		
				Total Pending at H	End of Period	65		
COLLIER-WILLIAMS, CASSANDRA Pending at Beg of Period 67		New Cases Filed Cases Transferred In / Reactivated 6 2						
Terminations Bankruptcy 0	Default 2	RefVacated 0	Court Trial 0	Dismiss 4	Other 2	Total 8		
				Total Pending at E	End of Period	67		
CORRIGAN, PETER J Pending at Beg of Period 46		New Cases Filed 8	Cases Tran	sferred In / Reactive 0	ated	Total 54		
Terminations Bankruptcy 0	Default 0	RefVacated 0	Court Trial 0	Dismiss 2	Other 1	Total 3		
				Total Pending at E	nd of Period	51		
UERST, NANCY A Pending at Beg of Period 78		New Cases Filed 11	Cases Tran	ated	Total 89			
Terminations Bankruptcy 1	Default 2	RefVacated 0	Court Trial 0	Dismiss 3	Other 6	Total 12		
				Total Pending at E	nd of Period	77		

GALL, STEVEN E

DATE: 05/10/2023 TIME: 07:08 AM

#### Foreclosure Statistics by Judge Reporting Period: April 2023

Judge										
Pending at Beg of Period 84		New Cases Filed 13	Cases Tra	nsferred In / Reactiv 1	vated	Total 98				
Terminations Bankruptcy 0	Default 1	RefVacated 0	Court Trial 0	Dismiss 8	Other 7	Total 16				
				Total Pending at I	End of Period	82				
GALLAGHER, HOLLIE L Pending at Beg of Period 61		New Cases Filed 12	Cases Tra	Cases Transferred In / Reactivated						
Terminations Bankruptcy 0	Default 1	RefVacated 0	Court Trial 0	Dismiss 6	Other 6	Total 13				
	5			Total Pending at H	End of Period	61				
GALLAGHER, KELLY ANN Pending at Beg of Period 116 Terminations		New Cases Filed 3	Cases Tra	Cases Transferred In / Reactivated						
Bankruptcy	Default 2	RefVacated 0	Court Trial 0	Dismiss 3	Other 4	Total 10				
				Total Pending at E	End of Period	110				
GALLAGHER, SHANNON M Pending at Beg of Period 63		New Cases Filed 12	Cases Tra	nsferred In / Reactiv	ated	Total 75				
Terminations Bankruptcy 0	Default 3	RefVacated 0	Court Trial 0	Dismiss 7	Other 7	Total 17				
				Total Pending at E	and of Period	58				
GAUL, DANIEL Pending at Beg of Period 81		New Cases Filed 8	Cases Tran	ated	Total 89					
Terminations Bankruptcy 1	Default 4	RefVacated 0	Court Trial 0	Dismiss 8	Other 5	Total 18				
				Total Pending at E	nd of Period	71				
HAGAN, EMILY Pending at Beg of Period 70		New Cases Filed 15	Cases Tran	nsferred In / Reactiva 0	ated	Total 85				
Terminations Bankruptcy 0	Default 3	RefVacated 0	Court Trial 0	Dismiss 2	Other 6	Total 11				
				Total Pending at E	nd of Period	74				
KELLEY, KEVIN J Pending at Beg of Period 77		New Cases Filed 12	Cases Tran	Cases Transferred In / Reactivated						
Terminations Bankruptcy 0	Default 2	RefVacated 0	Court Trial 0	Dismiss 3	Other 8	Total 13				
				Total Pending at E	nd of Period	76				

KILBANE, ASHLEY

DATE: 05/10/2023 TIME: 07:08 AM

#### Foreclosure Statistics by Judge Reporting Period: April 2023

Judge										
Pending at Beg o	f Period 86		New Cases Filed 8	Cases Tra	nsferred In / Reactiv 0	rated	Tota 94			
Terminations Ban	kruptcy 1	Default 4	RefVacated 0	Court Trial 0	Dismiss 3	Other 4	Total 12			
					Total Pending at I	End of Period	82			
MATIA, DAVID T Pending at Beg o Terminations	f Period 104		New Cases Filed 8	Cases Tra	nsferred In / Reactiv 0	ated	Total 112			
	kruptcy 0	Default 5	RefVacated 0	Court Trial 0	Dismiss 7	Other 11	Total 23			
					Total Pending at End of Period					
MCCORMICK, TIMOTHY Pending at Beg of Terminations	f Period 74		New Cases Filed Cases Transferred In / Reactivated 11 2							
	kruptcy 0	Default 1	RefVacated 0	Court Trial 0	Dismiss 5	Other 7	Total 13			
					Total Pending at E	nd of Period	74			
ACDONNELL, NANCY R Pending at Beg of Period 4			New Cases Filed 0	Cases Trar	ated	Total 4				
Terminations Ban	kruptcy 0	Default 0	RefVacated 0	Court Trial 0	Dismiss 0	Other 0	Total 0			
					Total Pending at E	nd of Period	4			
MCGINTY, WILLIAM T Pending at Beg of Terminations	Period 67	]	New Cases Filed 12	Cases Tran	ated	Total 79				
	kruptcy 0	Default 1	RefVacated 0	Court Trial 0	Dismiss 6	Other 7	Total 14			
					Total Pending at E	nd of Period	65			
MIDAY, SHERRIE Pending at Beg of	Period 79	1	New Cases Filed 5	Cases Tran	sferred In / Reactiva 0	ited	Total 84			
Terminations Bank	cruptcy 0	Default 3	RefVacated 0	Court Trial 0	Dismiss 8	Other 7	Total 18			
					nd of Period	66				
AOONEY, BRIAN Pending at Beg of	Period 84	1	New Cases Filed 12	Cases Tran	Cases Transferred In / Reactivated 0					
Terminations Bank	cruptcy 1	Default 2	RefVacated 0	Court Trial 0	Dismiss 1	Other 4	Total 8			
					nd of Period	88				

O'DONNELL, JENNIFER

DATE: 05/10/2023 TIME: 07:08 AM Foreclosure Statistics by Judge Reporting Period: April 2023

PAGE: 4 CMSR1062

Judge	5								
Pendin	g at Beg of Period 99		New Cases Filed 8	Cases Tra	nsferred In / Reactiv 1	vated	Total 108		
Terminations	Bankruptcy	Default 6	RefVacated 0	Court Trial 0	Dismiss 9	Other 8	Total 24		
					Total Pending at I	End of Period	84		
	g at Beg of Period 62		New Cases Filed	Cases Tra	nsferred In / Reactiv 2	ated	Total 72		
Terminations	Bankruptcy 0	Default 2	RefVacated 0	Court Trial 0	Dismiss 4	Other 1	Total 7		
					Total Pending at H	End of Period	65		
RUSSO, JOHN J Pendin Terminations	g at Beg of Period 73		New Cases Filed Cases Transferred In / Reactivated 12 1						
Terminations	Bankruptcy 1	Default 4	RefVacated 0	Court Trial 0	Dismiss 3	Other 8	Total 16		
		T			Total Pending at E	End of Period	70		
RUSSO, MICHAEL J Pending at Beg of Period 65			New Cases Filed 8	Cases Tran	ated	Total 75			
Terminations	Bankruptcy 0	Default 2	RefVacated 0	Court Trial 0	Dismiss 1	Other 4	Total 7		
					Total Pending at E	nd of Period	68		
	CGARET g at Beg of Period 56		New Cases Filed 7	Cases Trar	ated	Total 64			
Terminations	Bankruptcy 0	Default 2	RefVacated 0	Court Trial 0	Dismiss 3	Other 3	Total 8		
					Total Pending at E	nd of Period	56		
	g at Beg of Period 59		New Cases Filed 9	Cases Tran	ated	Total 68			
Terminations	Bankruptcy 1	Default 6	RefVacated 0	Court Trial 0	Dismiss 3	Other 0	Total 10		
					Total Pending at E	nd of Period	58		
	STRICKLAND g at Beg of Period 97		New Cases Filed 13	Cases Tran	ited	Total 110			
Terminations	Bankruptcy	Default 7	RefVacated 0	Court Trial 0	Dismiss 4	Other 16	Total 28		
					Total Pending at E	nd of Period	82		

SANTOLI, ANDREW J.

DATE: 05/10/2023 TIME: 07:08 AM Foreclosure Statistics by Judge

Reporting Period: April 2023

PAGE: 5 CMSR1062

Judge							
Pending at Beg of Period 86		New Cases Filed 8	Cases Tra	nsferred In / Reactiv 0	vated	Total 94	
Terminations Bankruptcy 0	Default 5	RefVacated 0	Court Trial 0	Dismiss 0	Other 10	Total 15	
				Total Pending at 1	End of Period	79	
SHAUGHNESSY, MICHAEL P Pending at Beg of Period 80		New Cases Filed 6	Cases Tra	Total 86			
Terminations Bankruptcy 0	Default 5	RefVacated 0	Court Trial 0	Dismiss 1	Other 8	Total 14	
				Total Pending at End of Period			
SHEEHAN, BRENDAN J Pending at Beg of Period 41		New Cases Filed 7	Cases Tran	ated	Total 48		
Terminations Bankruptcy 0	Default 0	RefVacated 0	Court Trial 0	Dismiss 4	Other 3	Total 7	
				Total Pending at I	End of Period	41	
SUTULA, JOHN D Pending at Beg of Period 103		New Cases Filed 10	Cases Trar	nsferred In / Reactiv 0	ated	Total 113	
Terminations Bankruptcy 1	Default 7	RefVacated 0	Court Trial 0	Dismiss 1	Other 10	Total 19	
				Total Pending at E	End of Period	94	
SUTULA, KATHLEEN ANN Pending at Beg of Period 71		New Cases Filed 10	Cases Tran	Total 83			
Terminations Bankruptcy 0	Default 1	RefVacated 0	Court Trial 0	Dismiss 6	Other 8	Total 15	
				Total Pending at E	and of Period	68	
SYNENBERG, JOAN Pending at Beg of Period 81		New Cases Filed 4	Cases Tran	nsferred In / Reactive 0	ated	Total 85	
Terminations Bankruptcy 1	Default 3	RefVacated 0	Court Trial 0	Dismiss 3	Other 5	Total 12	
				Total Pending at E	nd of Period	73	
URNER, DEBORAH M Pending at Beg of Period 83		New Cases Filed 8	Cases Tran	ated	Total 92		
Terminations Bankruptcy 0	Default 2	RefVacated 0	Court Trial 0	Dismiss 0	Other 6	Total 8	
				Total Pending at E	nd of Period	84	

VODREY, WILLIAM F. B.

Foreclosure Statistics by Judge

Reporting Period: April 2023

PAGE: 6 CMSR1062

DATE:	05/10/2023	Foreclosu
TIME:	07:08 AM	Reporting
Judge		

Pendin	Pending at Beg of Period 88		New Cases Filed 10	Cases Tran	Cases Transferred In / Reactivated 1					
Terminations		Default 4	RefVacated 0	Court Trial 0	Dismiss 0	Other 8	Total 13			
					Total Pending at E	and of Period	86			



# Monthly Summary

# MONTHLY SUMMARY April 2023

						1										
		ī						ALS	<u>ימ</u> זזר	r	i i					
NT A MAT			SIGN		CU	JU			OUR		DICD	CU	PEND		TOT	+
NAME	PEND	CV	CR	ΤΟΤ	CV	CR	ΤΟΤ	CV		ΤΟΤ	DISP	CV	FR	CR	ΤΟΤ	
Richard A. Bell	395	45	29	74	0	4	4	0	0	0	79	202	75	113	390	+ 5
Deena R. Calabrese	387	45	33	78	0	0	0	0	0	0	73	190	88	114	392	- 5
Maureen Clancy	353	43	37	80	2	2	4	0	0	0	59	189	65	120	374	- 21
Cassandra Collier-Willia	507	46	33	79	0	0	0	0	1	1	75	233	63	215	511	- 4
Peter J. Corrigan	498	41	24	65	0	0	0	0	0	0	64	283	51	165	499	- 1
Nancy A. Fuerst	396	46	33	79	1	1	2	0	0	0	66	233	77	99	409	- 13
Steven E. Gall	502	40	40	80	0	2	2	0	0	0	90	221	80	191	492	+ 10
Hollie L. Gallagher	376	41	28	69	0	0	0	0	0	0	69	212	60	104	376	0
Kelly A. Gallagher	435	45	30	75	0	0	0	0	0	0	71	238	109	92	439	- 4
Shannon M. Gallagher	363	41	25	66	0	0	0	0	0	0	59	212	58	100	370	- 7
Daniel Gaul	473	40	35	75	0	0	0	0	0	0	79	233	71	165	469	+ 4
Emily Hagan	384	41	37	78	0	0	0	0	2	2	90	198	74	100	372	+ 12
Kevin J. Kelley	513	46	38	84	0	1	1	0	0	0	63	212	75	247	534	- 21
Ashley Kilbane	435	43	31	74	0	0	0	0	1	1	91	199	82	137	418	+ 17
David T. Matia	428	42	29	71	0	0	0	0	0	0.	71	238	89	101	428	0
Timothy McCormick	384	46	32	78	0	1	1	1	0	1	79	216	73	94	383	+ 1
William T. McGinty	486	42	34	76	0	0	0	0	1	1	86	261	65	150	476	+ 10
Sherrie Miday	446	42	26	68	0	2	2	0	0	0	78	248	65	123	436	+ 10
Brian Mooney	432	45	30	75	0	0	0	0	0	0	61	221	88	137	446	- 14
Jennifer O'Donnell	487	45	25	70	0	0	0	0	0	0	80	201	83	193	477	+ 10
John P. O'Donnell	377	46	36	82	0	1	1	0	1	1	53	214	64	128	406	- 29
John J. Russo	366	44	27	71	0	0	0	0	0	0	77	174	70	116	360	+ 6
Michael J. Russo	390	45	24	69	0	0	0	0	0	0	61	219	67	112	398	- 8
Nancy Margaret Russo	235	48	25	73	0	0	0	0	0	0	77	119	56	56	231	+ 4
Jeffrey P. Saffold	553	42	31	73	0	1	1	0	1	1	77	281	56	212	549	+ 4
Shirley Strickland Saffold	494	47	26	73	0	1	1	0	0	0	109	219	82	157	458	+ 36
Andrew J. Santoli	415	47	28	75	0	0	0	0	0	0	90	244	79	77	400	+ 15
Michael P. Shaughnessy	406	44	32	76	0	0	0	0	0	0	89	198	70	125	393	+ 13
Brendan J. Sheehan	151	23	6	29	0	0	0	0	0	0	34	93	39	14	146	+ 5
John D. Sutula	725	43	34	77	1	0	1	1	1	2	99	320	92	291	703	+ 22
Kathleen Ann Sutula	550	43	35	78	0	1	1	0	0	0	109	231	67	221	519	+ 31
Joan Synenberg	508	43	26	69	0	1	1	0	0	0	74	249	71	183	503	+ 5
Deborah M. Turner	544	45	37	82	1	0	1	0	0	0	81	282	84	179	545	- 1
William F.B. Vodrey	544	45	34	79	0	1	1	0	0	0	84	235	84	220	539	+ 5
TOTALS	14938	1470	1030	2500	5	19	24		8	40	2597	7540	2472	4054	14841	+ 07
				2000				2		10		7518		4851		+ 97



# Year to Date Summary

# SUMMARY FOR THE COURT January - April 2023

		TRIALS JURY COURT															
NAME	PEND	AS CV	SIGN. CR	ED TOT	CV	CR	ΤΟΤ	CV	CR		DISP	CV	PEND FR	CR	тот	+ -	
Richard A. Bell	388	188	127	315	0	4	4	1	0	101	313	202	75	113	390	- 2	
Deena R. Calabrese	300 451				0	4	4	0	0	0	366	190	88	114	390	+ 59	
Maureen Clancy	373	183 177	124 118	307	2	5	7	1	0	1	294	189	65	120	374	- 1	
Cassandra Collier-Willia	511	172	149	295 321	2	3	3	0	1	1	321	233	63	215	511	0	
Peter J. Corrigan	489	168	115	283	1	3	4	0	0	0	273	283	51	165	499	- 10	
Nancy A. Fuerst	409	203	125	328	2	3	5	1	0	1	328	233	77	99	409	0	
Steven E. Gall	488	184	152	336	0	4	4	2	2	4	332	233	80	191	492	- 4	
Hollie L. Gallagher	387	179	115	294	2	. <del>"</del> 1	3	0	2	2	305	212	60	104	376	+ 11	
Kelly A. Gallagher	417	181	122	303	1	3	4	0	0	0	281	238	109	92	439	- 22	
Shannon M. Gallagher	417	182	122	305	0	0	4	1	0	1	371	212	58	100	370	+ 65	
Daniel Gaul	499	173	152	325	0	4	4	0	0	0	355	233	71	165	469	+ 30	
Emily Hagan	461	176	152	329	0	3	3	0	2	2	418	198	74	100	372	+ 89	
Kevin J. Kelley	525	184	161	345	0	1	1	0	0	0	336	212	75	247	534	- 9	
Ashley Kilbane	438	185	129	314	0	1	1	0	1	1	334	199	82	137	418	+ 20	
David T. Matia	422	179	114	293	0	2	2	0	1	1	287	238	89	107	428	- 6	
Timothy McCormick	403	182	120	302	1	1	2	2	1	3	322	216	73	94	383	+ 20	
William T. McGinty	472	179	145	324	0	3	3	0	2	2	320	261	65	150	476	- 4	
Sherrie Miday	501	182	117	299	0	2	2	2	1	3	364	248	65	123	436	+ 65	
Brian Mooney	405	197	149	346	0	2	2	0	0	0	305	240	88	137	446	- 41	
Jennifer O'Donnell	494	197	145	315	0	0	0	1	0	1	332	201	83	193	477	+ 17	
John P. O'Donnell	372	167	118	285	2	2	4	0	1	1	251	214	64	128	406	- 34	
John J. Russo	356	183	133	316	2	2	3	1	0	1	312	174	70	116	360	- 4	
Michael J. Russo	390	174	89	263	1	4	5	0	0	0	255	219	67	112	398	- 8	
Nancy Margaret Russo	253	197	101	203	0	4	1	0	0	0	320	119	56	56	231	+ 22	
Jeffrey P. Saffold	568	184	157	341	0	2	2	0	3	3	360	281	56	212	549	+ 19	
Shirley Strickland Saffold	525	191	127	318	0	5	5	1	0	1	385	219	82	157	458	+ 67	
Andrew J. Santoli	443	182	116	298	1	4	5	0	0	0	341	244	79	77	400	+ 43	
Michael P. Shaughnessy	373	181	148	329	0	3	3	1	2	3	309	198	70	125	393	- 20	
Brendan J. Sheehan	149	94	31	125	0	0	0	2	0	2	128	93	39	14	146	+ 3	
John D. Sutula	744	182	169	351	1	2	3	3	2	5	392	320	92	291	703	+ 41	
Kathleen Ann Sutula	525	184	136	320	0	1	1	1	1	2	326	231	67	221	519	+ 6	
Joan Synenberg	564	230	165	395	0	3	3	4	0	4	456	249	71	183	503	+ 61	
Deborah M. Turner	534	230	148	365	2	2	4	2	1	3	354	282	84	179	545	- 11	
William F.B. Vodrey	571	182	142	324	0	4	4	0	1	1	356	235	84	220	539	+ 32	
TOTALS	15335		4416		16		98		24		11102	200	2472	-20	14841		
LUIALD		6192	ANT 10177-584	10608	260 ( <sup>11</sup> )	82		26		50		7518		4851		+ 494	



# **Corrections/Adjustments**