

Statistics Report August 2023

Brendan J. Sheehan
Administrative and Presiding Judge

TABLE OF CONTENTS

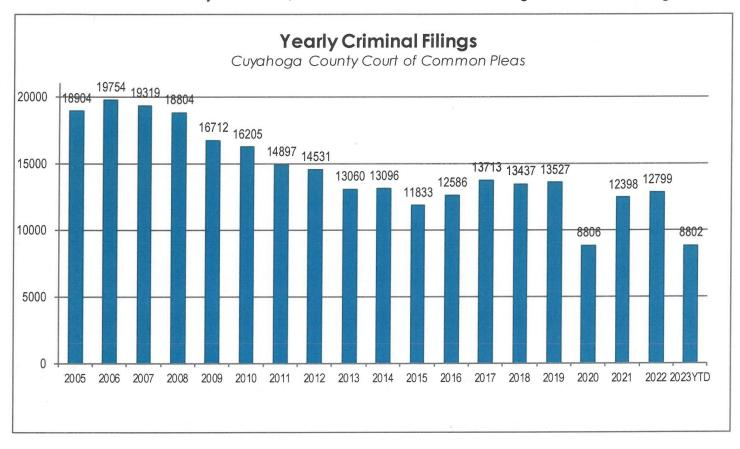
Criminal Statistics

Newly Filed, Re-Activated and Transferred in Cases	4
Yearly Criminal Terminations	
Pending Criminal Cases End of Period	6
Clearance Rate	7
Arrest to Disposition Timeline	8
Average Arrest to Disposition Timeline (Jail Cases)	9
Average Arrest to Disposition Timeline (Non-Jail Cases)	10
Average Arrest to Disposition Timeline (Jail and Non-Jail Cases)	11
Yearly Average Arrest to Disposition Timeline	12
Indictments and Informations Filed With the Clerk of Courts	13
Bail Case Arraignment Activity	14
Overall Arraignment Statistics	15
Foreclosure Statistics	
Total Pending Judicial Foreclosure Cases Referred to Magistrates	17
Total Pending Tax Lien & Certificate Cases Referred to Magistrates	18
Percentage of Pending Judicial Foreclosure Cases By Filing Year	19
Judicial Foreclosure Clearance Rate Year 2023	20
Avg. Number of Days to Disp. (Excl. Bank. Stays & Tax Lien & Tax Cert.)	21
Avg. Number of Days to Disp. (Excl. Bank. Stays & Incl. Tax Lien & Tax Cert.)	22
Total New Judicial Foreclosure Filings	23
New Marsh of Lien/Quiet Title/Partition Case Filings for Years 2011 – 2023 YTD	24
New Marsh of Lien/Quiet Title/Partition Case Filings by month for 2023 YTD	24
New Tax Lien & Certificate Filings for Years 2011 – 2023 YTD	25
New Tax Lien & Certificate Filings by Month for Year 2023 YTD	25
Total New Judicial Foreclosure Filings Years 2011 – 2023 YTD	26
Total New Judicial Foreclosure Filings by Month for Year 2023 YTD	26
Magistrate's Monthly Reports	27
Report CMSR1062 - Judicial Foreclosure Statistics by Judge	35
Monthly Summary	41
Year to Date Summary	43
Corrections/Adjustments	45

Criminal Case Statistics

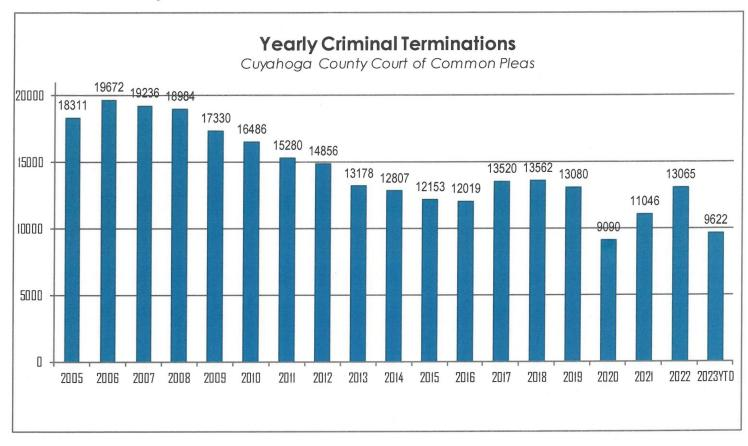
Newly Filed, Re-Activated and Transferred in Cases

The following chart is a representation of all filed cases in Cuyahoga County Court of Common Pleas from 2005 – August 2023. Newly filed cases are defined as having been arraigned and assigned to a Judge. Re-activated cases are defined as cases where a defendant was unavailable for trial and has now become ready to proceed. Transferred cases are defined as cases moved from one judge's docket to another. This could be due to re-assignment to a Mental Health Judge or after additional information indicates that by Court rule, the case should have been assigned to another Judge.



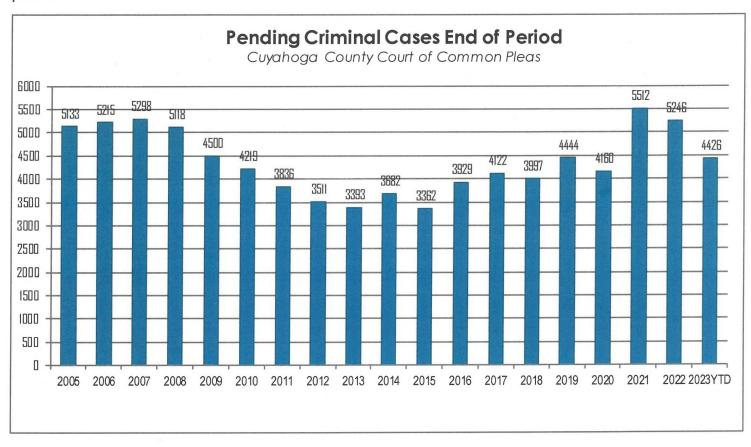
Yearly Criminal Terminations

The following chart represents cases that have been terminated by the court from 2005 – August 2023. These cases have been terminated either by trial; plea, dismissal or a defendant is unavailable for trial or sentencing.



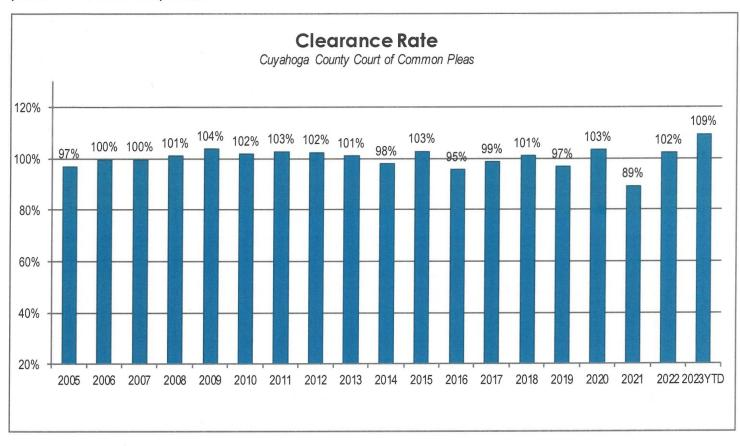
Pending Criminal Cases End of Period

The following chart represents the total number of cases pending at the end of the reporting period from 2005 – August 2023. Pending criminal cases at the end of the period is determined by adding the total number of pending cases at the beginning of the reporting period, and all newly filed, reactivated and transferred in cases. The total number of cases terminated in the period is subtracted from the sum total pending at the beginning of the period to give the value pending at the end of the period.



Clearance Rate

The Clearance Rate is the total number of outgoing cases as a percentage of the number of incoming cases. Clearance rate measures whether the court is keeping up with its incoming caseload. If cases are not disposed in a timely manner, a backlog of cases awaiting disposition will grow. A Clearance Rate of 100% indicates that at least as many cases have been filed, reopened, or reactivated in a period have been disposed.



Arrest to Disposition Timeline

Arrest to disposition timeline is a method to measure how felony cases flow through the Cuyahoga County Criminal Justice System. By capturing how long a case takes to move from stage to stage, we can examine where problems may exist and where potential improvements in case processing can be made.

The source data was extracted from the Cuyahoga County Court of Common Pleas Case Management System. The overall population of sample data was based on cases terminated in a given month excluding cases that have gone through diversion programs. A case is defined as a defendant and all charges involved in a single incident. The period for the extracted data is from August 2023.

The stages examined were:

Arrest to Indictment
Indictment to Arraignment
Arraignment to 1st Pre-Trial
1st Pre-Trial to Plea/Trial
Plea/Trial to Termination

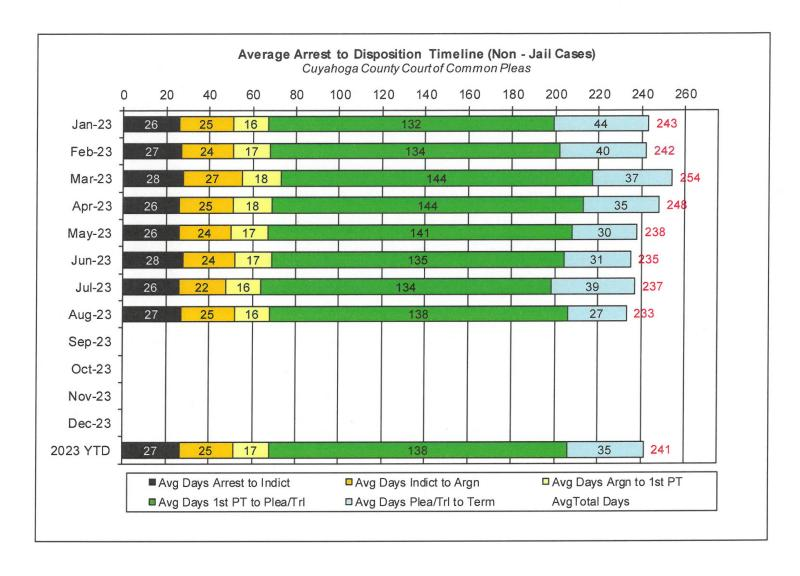
Due to the fact that each case may or may not have all of the stage date elements, a method to arrive at stage averages was applied. For a case to be included in the average for a stage there would need to be both dates for the given stage. A case would be included in the Arrest to Indictment stage if both arrest date and indictment date were available. This method was applied to each of the five stages. Next we calculated the total number of cases that met the date criteria for each of the ranges and also the total number of days between each date. To arrive at an average, the total number of days for each case in each range was calculated and divided by the total number of cases that met the date criteria. If a case had a time period or periods where the defendant was capiased or referred to the Psych Clinic, that amount of time was subtracted from the appropriate range. For re-indicted cases, the original arrest date is used.

The following three charts are for Jail, Non-Jail and combined Jail and Non-Jail cases. Jail and Non-Jail cases are defined by the posting of bond prior to plea or trial.

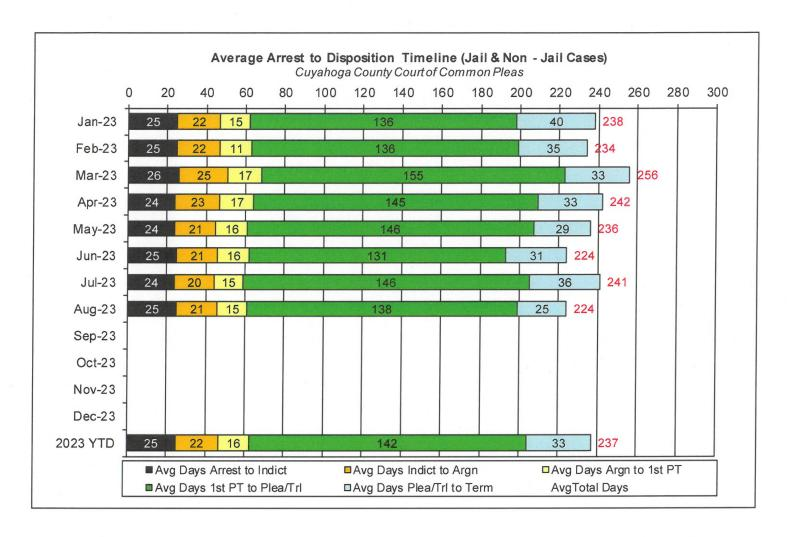
Average Arrest to Disposition Timeline (Jail Cases)



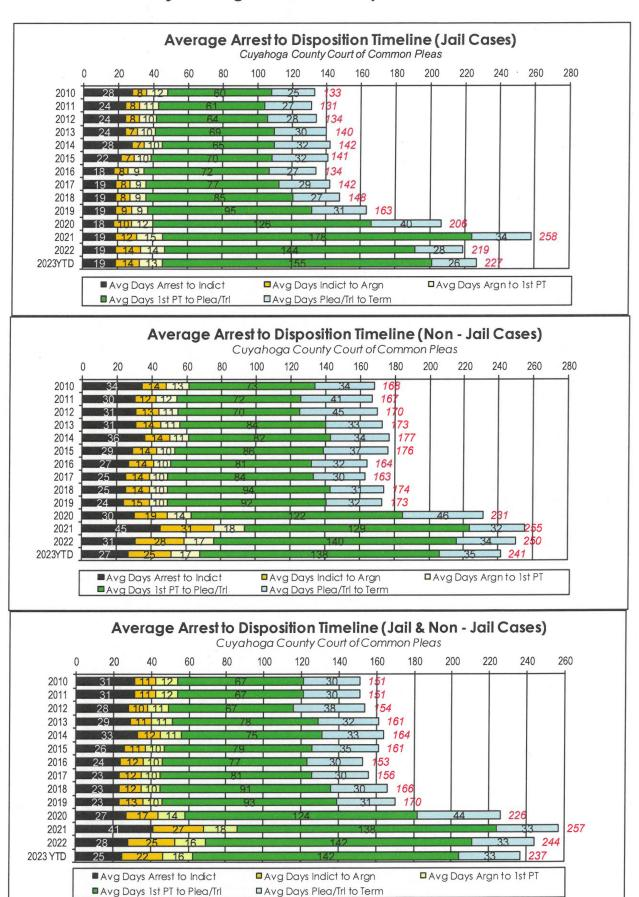
Average Arrest to Disposition Timeline (Non-Jail Cases)



Average Arrest to Disposition Timeline (Jail and Non-Jail Cases)

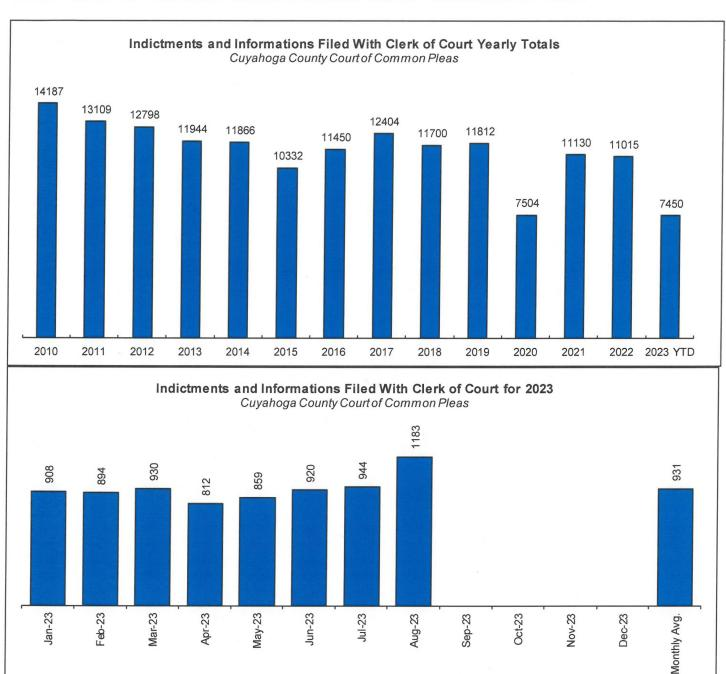


Yearly Average Arrest to Disposition Timeline



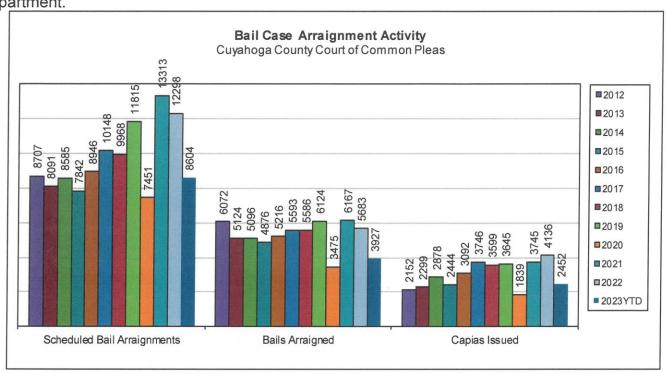
Indictments and Informations Filed With the Clerk of Courts

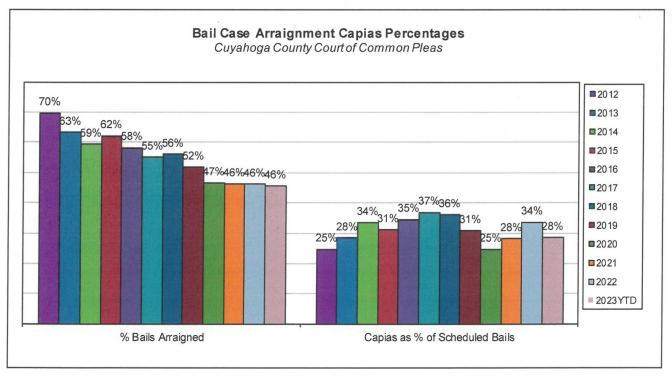
The following charts are reflective of Indictments and Informations filed with the Criminal Clerk of Courts from 2010. The source for this information was the Criminal Clerk's Office.



Bail Case Arraignment Activity

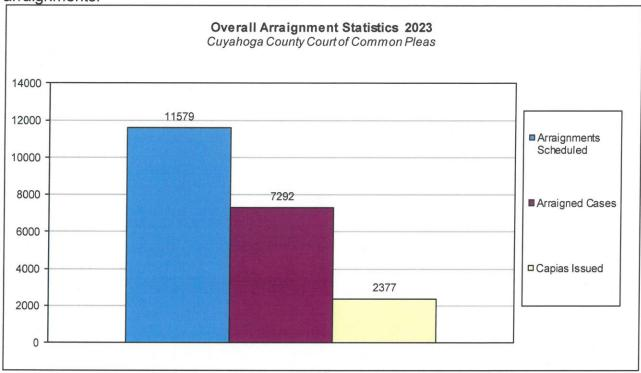
The following charts are reflective of arraignment activity where the defendant was not incarcerated at the time of arraignment. The source for this information was the Criminal Records Department.

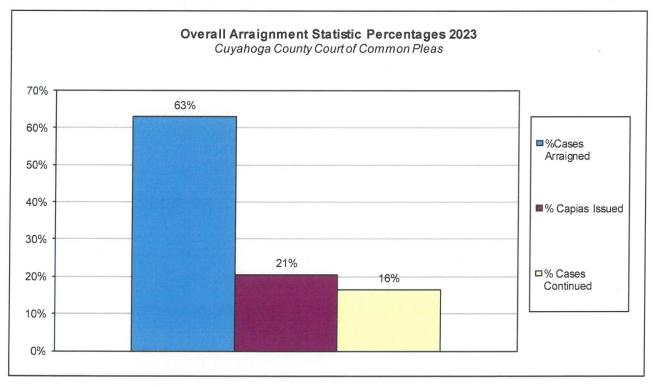




Overall Arraignment Statistics

The arraignment statistics were provided by the Criminal Records Department. They are provided to give a representation of arraignment activity in the Court in 2023. These statistics include jail and non – jail arraignments.



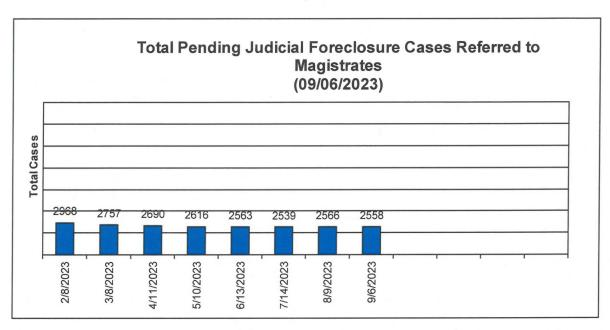


Judicial Foreclosure Statistics

¹ For clarification purposes, Foreclosure cases in this report are identified as Judicial Foreclosure filings (filing codes 1460 (Foreclosure Marsh. Of Lien), 1465(Tax Lien), 1466 (Tax Certificate), 1470 (Quiet Title), and 1480 (Partition)). These cases are different from Board of Revision Foreclosures, which are not reported here.

Total Pending Judicial Foreclosure Cases Referred to Magistrates

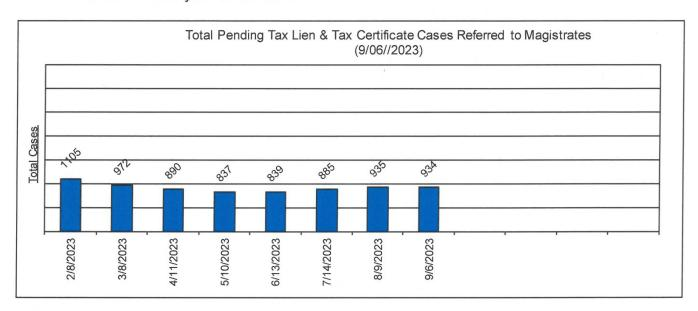
The following chart is a display of the total number of pending Judicial Foreclosure cases referred to the Magistrates on specific dates. The table below shows the number of these cases pending from each year since 2012.



	As of:	2/8/2023	3/8/2023	4/11/2023	5/10/2023	6/13/2023	7/14/2023	8/9/2023	9/6/2023			
Year												
2003		0	0	0	0	0	0	1	0			
2010		1	0	1	1	1	1	1	1			
2011		0	0	0	0	0	0	0	1			
2012		0	0	0	0	0	1	0	0	u.		
2013		1	0	0	1	1	0	0	0			
2015		4	3	2	2	2	2	2	1			
2016		7	5	4	3	4	3	4	4			
2017		5	5	5	4	4	4	4	3			
2018		14	14	10	7	9	9	7	8			
2019		48	35	28	24	18	15	11	9			
2020		52	38	30	27	21	19	18	13			
2021		249	167	111	92	62	47	43	39			
2022		2173	1764	1394	1090	830	620	532	454			
2023		414	726	1105	1365	1611	1818	1943	2025			
Total		2968	2757	2690	2616	2563	2539	2566	2558			

Total Pending Tax Lien & Certificate Cases Referred to Magistrates

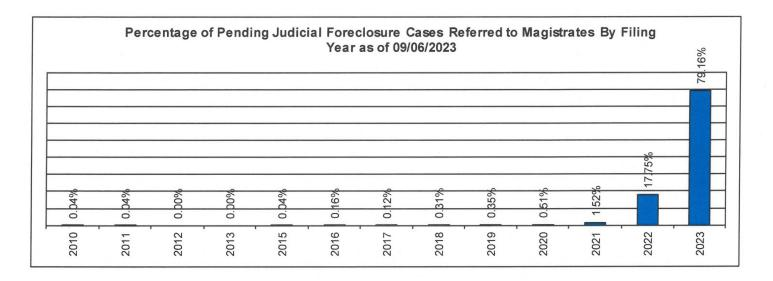
The following chart is a display of the number of pending tax Judicial Foreclosure cases referred to the Magistrates on specific dates. The table below shows the number of pending tax Judicial Foreclosure cases in each year since 2010.



	As of:	2/8/2023	3/8/2023	4/11/2023	5/10/2023	6/13/2023	7/14/2023	8/9/2023	9/6/2023		
Year											
2010		1	1	1	1	1	1	1	1		
2011		0	0	0	0	0	0	0	1	ж	
2012		0	0	0	0	0	1	0	0		
2013		1	0	0	1	1	0	0	0		
2015		4	4	3	3	3	3	3	2		
2016		3	2	2	1	1	1	2	2		
2017		0	0	0	0	0	0	0	0		
2018		5	5	4	1	1	1	1	1		
2019		6	5	4	4	4	2	2	2		
2020		21	16	12	13	11	9	10	6		
2021		150	91	52	41	25	17	15	16		
2022		755	584	436	312	203	138	105	82		
2023		159	264	376	460	589	712	796	821		
Total	107.2321	1105	972	890	837	839	885	935	934		

Percentage of Pending Judicial Foreclosure Cases By Filing Year

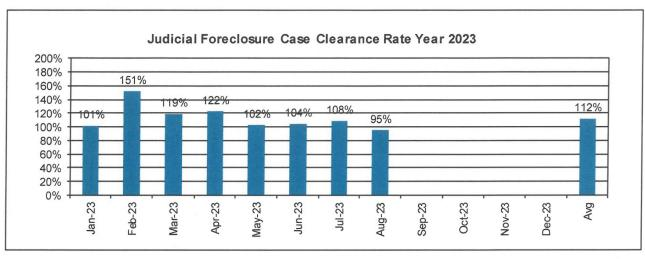
The following chart is a representation of the total number of pending Judicial Foreclosure cases by filing year expressed as a percentage on a specific date. The table below is the supporting data for this chart.

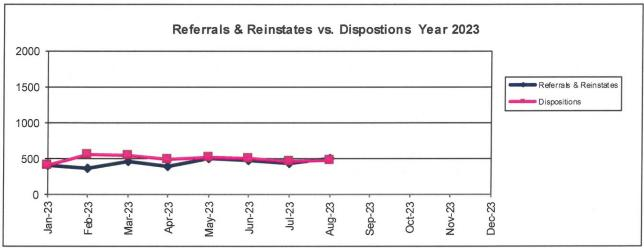


	As of:	9/6/2023	% of Total
Year			
2003		0	0.00%
2010		1	0.04%
2011		1	0.04%
2012		0	0.00%
2013		0	0.00%
2015		1	0.04%
2016		4	0.16%
2017		3	0.12%
2018		8	0.31%
2019		9	0.35%
2020		13	0.51%
2021		39	1.52%
2022		454	17.75%
2023		2025	79.16%
Total		2558	100.00%

Judicial Foreclosure Clearance Rate Year 2023

The Clearance Rate is the number of outgoing cases as a percentage of the number of incoming cases. Clearance rate measures whether the court is keeping up with its incoming caseload. If cases are not disposed in a timely manner, a backlog of cases awaiting disposition will grow. A Clearance Rate of 100% indicates that at least as many cases as have been filed, reopened, or reactivated in a period have been disposed.

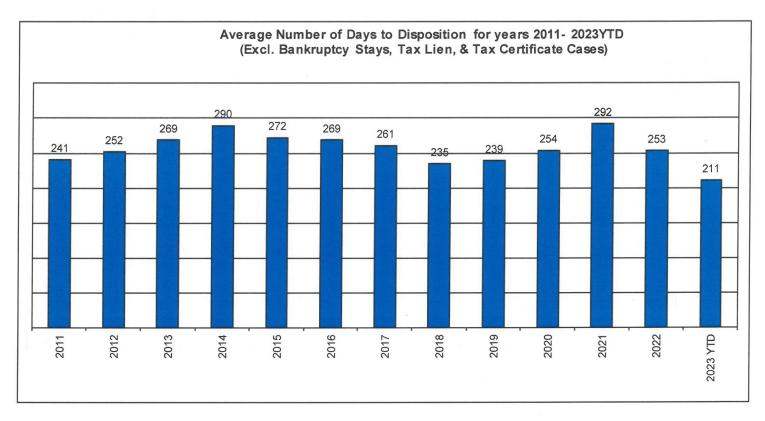


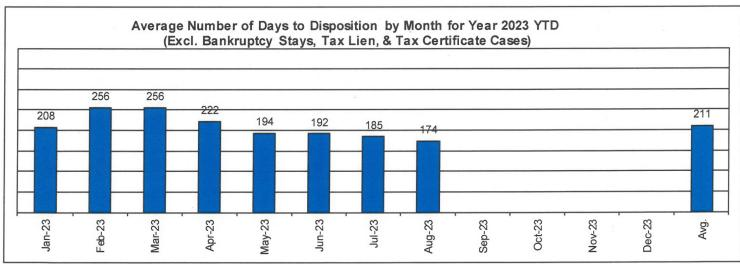


	Referrals &		Clearance
	Reinstates	Dispositions	Rate
Jan-23	403	408	101%
Feb-23	369	559	151%
Mar-23	458	544	119%
Apr-23	395	483	122%
May-23	503	514	102%
Jun-23	476	495	104%
Jul-23	430	466	108%
Aug-23	501	474	95%
Sep-23			
Oct-23			
Nov-23			
Dec-23			
Avg	442	493	112%
Total	3535	3943	

Avg. Number of Days to Disp. (Excl. Bank. Stays & Tax Lien & Tax Cert.)

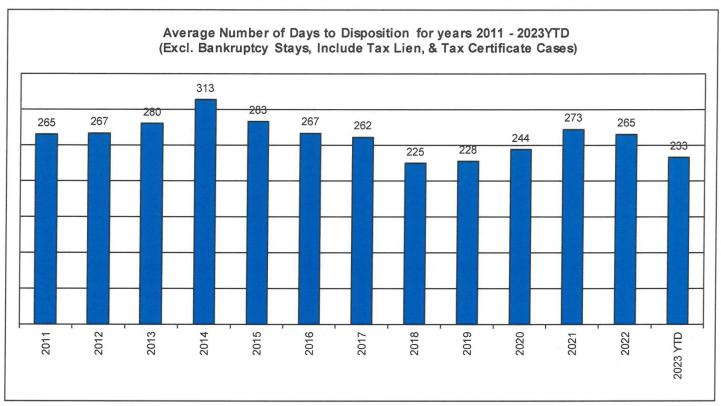
The average number of days to disposition is the number of days from filing to a final disposition entry being filed with the Clerk of Court. The data sample is based on all judicial foreclosure cases terminated by decree or dismissal (cases terminated by bankruptcy are not included) in a month. Each case is examined to determine the number of days between filing and termination with the periods that a case may have been in bankruptcy subtracted. Adding the total days of all of the cases minus bankruptcy periods and dividing by the total number of cases calculates the average. In the following chart, tax judicial foreclosure cases are excluded.

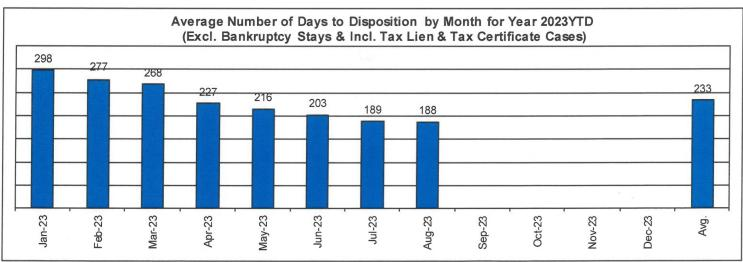




Avg. Number of Days to Disp. (Excl. Bank. Stays & Incl. Tax Lien & Tax Cert.)

The average number of days to disposition is the number of days from filing to a final disposition entry being filed with the Clerk of Court. The data sample is based on all Judicial Foreclosure cases terminated by decree or dismissal (cases terminated by bankruptcy are not included) in a month. Each case is examined to determine the number of days between filing and termination with the periods that a case may have been in bankruptcy subtracted. Adding the total days of all of the cases minus bankruptcy periods and dividing by the total number of cases calculates the average. In the following chart, all types of Judicial Foreclosure cases are included.

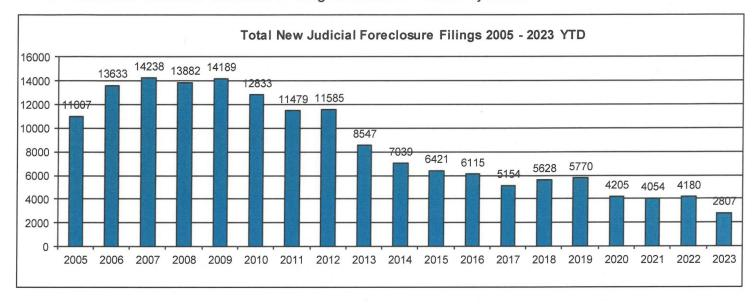




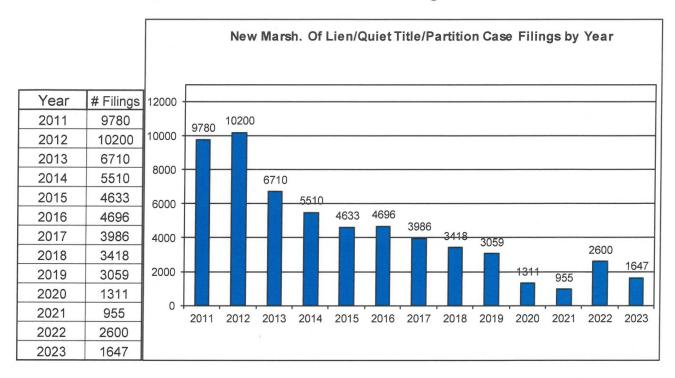
Total New Judicial Foreclosure Filings

The following charts are provided as a historical view of new judicial foreclosure filings.

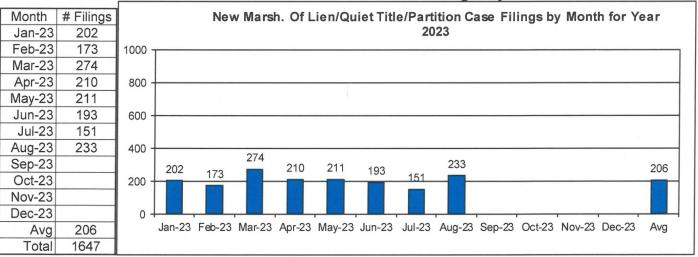
- 1. Total New Judicial Foreclosure Filings from 2005 2023 by year
- 2. Total New Marsh of Lien/Quiet Title/Partition Filings from 2011 2023 by month
- 3. Total New Tax Lien & Tax Certificate Filings for 2011 2023 by month
- 4. Total New Judicial Foreclosure Filings from 2011 2023 by month



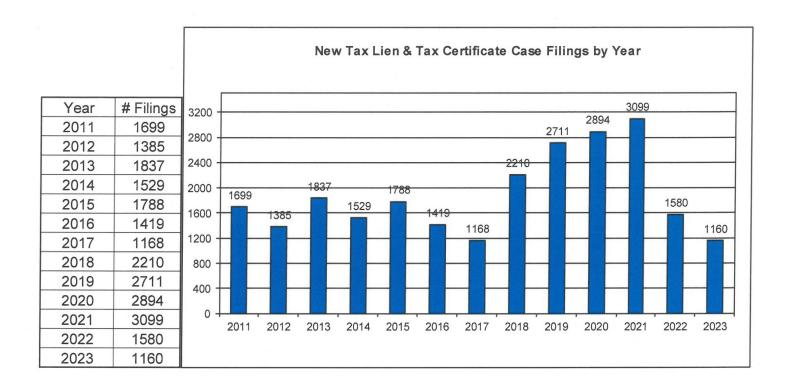
New Marsh of Lien/Quiet Title/Partition Case Filings for Years 2011 - 2023 YTD



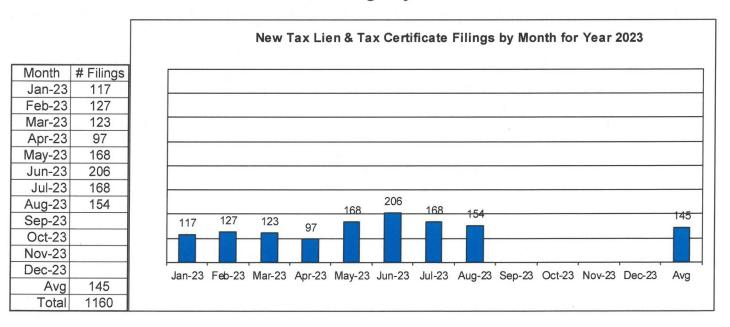
New Marsh of Lien/Quiet Title/Partition Case Filings by month for 2023 YTD



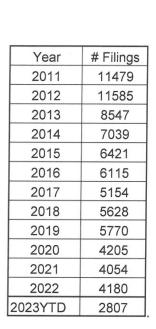
New Tax Lien & Certificate Filings for Years 2011 - 2023 YTD

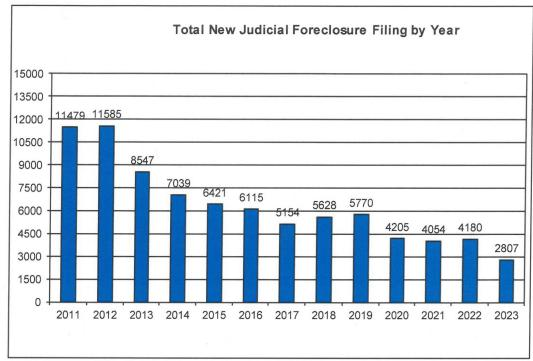


New Tax Lien & Certificate Filings by Month for Year 2023 YTD

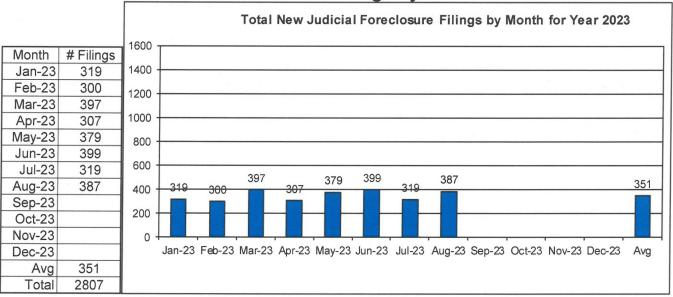


Total New Judicial Foreclosure Filings Years 2011 – 2023 YTD





Total New Judicial Foreclosure Filings by Month for Year 2023 YTD



Magistrate's Monthly Reports

The Magistrates' Monthly Report consists of 5 reports. Below is a description of each.

Magistrate's Monthly Supplemental Journal Entry Report (R415)

Retrieves total number of supplemental entries and Decrees of Confirmation of Sheriff's sale created during a specific period. A supplemental entry is any journal created by a magistrate, which does not close out a case. For example, any magistrate's order (MG) setting a hearing, any journal entry (JE) ruling on a motion, journals confirming Sheriff's sales, etc.).

Magistrate's Full Disposition Count by Magistrate Report (R413)

Retrieves total number of cases disposed of during a specific period. The dispositions are grouped by Magistrate and then broken down by the type of disposition (i. e. Default, Dismissed with Prejudice, Dismissed without Prejudice, etc.) This report can be printed three different ways. Including tax cases (Full Dispositions), excluding tax cases (Non-Tax Dispositions), and Tax cases only (Tax Dispositions).

Magistrate's Monthly Cases Referred/Reinstated Report (R418)

Retrieves newly filed cases referred to the Magistrates Dept. and cases previously disposed by the Magistrates Dept. that are reinstated and re-referred to the magistrates. The cases are separated by Tax (filing code 1465; Tax Judicial Foreclosure & 1466; Tax Certificate Judicial Foreclosure) and Non-Tax (1460; Judicial Foreclosure Marsh. Of Lien, 1480; Partition, 1470; Quiet Title, misc. (i. e. 1391; Contract Other, etc.).

Magistrate's Monthly Hearing Totals Report (R3146)

Retrieves total number of hearings held during one month. The hearings are grouped by Magistrate and then broken down by what type hearing was held (i. e. Default, Pretrial, etc.).

Magistrate's Monthly Case Load Report (R3147)

Retrieves individual caseload totals for individual magistrates during a specific period. The cases are grouped by magistrate and then broken down by case type (i. e. tax judicial foreclosure, tax certificate judicial foreclosure and non-tax judicial foreclosure).

DATE: 09/06/2023 TIME: 7:16 AM OFFICE OF THE MAGISTRATES
MAGISTRATE'S MONTHLY SUPPLEMENTALS BY CASE
REPORTING PERIOD: AUGUST 2023

PAGE: 1 CMSR415D

SUPPLEMENTALS		
AUGUSTYN		238
BUCHA		196
DAY		273
DYKE		199
GOZELANCZYK		242
HEGYES		245
JACKSON		197
JACKSON		181
KLEIN		206
LUCAS		252
LUNSFORD		211
UNACCOUNTED	FOR	0
	TOTAL	2440
CONFIRMATIONS		
	TOTAL	0

© PROWARE 1997 - 2023

OFFICE OF THE MAGISTRATES

Full Disposition Count by Magistrate REPORTING PERIOD: FROM 08/01/2023 TO 08/31/2023

Decrees Defaults

Other Court Trial

Dismissals

Bankruptcy Ref. Vacated

Grand Total

249 65 153

31

218 7

0

474

PAGE: 1 CMSR413

MagID	Dispose Type	Tax Cert.	Tax Treas.	Total
KCA MAG'S T	Bank Def Dism Ref. Vacate Court Trial Other	0 0 0 0 0 0	0 0 3 0 0 7 10	0 2 9 0 4 12 27
SMB	Bank Def Dism Ref. Vacate Court Trial Other	0 0 1 0 0 0	0 0 2 0 0 6 8	1 7 18 0 8 10 44
CD MAG'S T	Bank Def Dism Ref. Vacate Court Trial Other	0 0 0 0 0 0	0 0 2 0 0 6 8	1 5 23 0 9 9
JTD MAG'S T	Bank Def Dism Ref. Vacate Court Trial Other	0 0 0 0 0 1	0 0 4 0 0 12 16	0 9 26 0 0 18 53
BSG MAG'S T	Bank Def Dism Ref. Vacate Court Trial Other	0 1 0 0 0 0	1 0 8 0 0 10 19	2 13 23 0 0 20 58
DKH MAG'S T	Bank Def Dism Ref. Vacate Court Trial Other	0 0 2 0 0 1 3	0 0 8 0 0 8 16	1 5 29 0 3 18 56
ARJ MAG'S T	Bank Def Dism Ref. Vacate Court Trial Other	0 0 1 0 0 0	0 0 0 0 0 0 4 4	0 6 18 0 0 11 35
JLJ PROWARE 1997 - 2023	Bank Def Dism	0 0 0	0 0 3	0 9 14

DATE: 09/06/2023

TIME: 7:20 AM

OFFICE OF THE MAGISTRATES Full Disposition Count by Magistrate REPORTING PERIOD: FROM 08/01/2023 TO 08/31/2023

PAGE: 2

CMSR413

MagID	Dispose Type	Tax Cert.	Tax Treas.	Total
	Ref. Vacate	0	0	0
	Court Trial	0	0	1
	Other	0	14	15
MAG'S T	OTAL	0	17	<u>39</u>
MK				
IVIK	Bank	0	0	1
	Def	0	0	0
	Dism	0	1	14
	Ref. Vacate	0	0	0
	Court Trial	0	0	3
	Other	ŏ	4	7
MAG'S T		0	5	<u>25</u>
PL			Υ.	
IL	Bank	0	0	0
	Def	0	1	2
	Dism	0	2	21
	Ref. Vacate	0	0	0
	Court Trial	0	0	2
	Other	0	8	14
MAG'S T	OTAL	0	11	<u>39</u>
GL				
	Bank	0	0	1
	Def	2	0	7
	Dism	0	6	23
	Ref. Vacate	0	0	0
	Court Trial	0	0	1
	Other	0	14	19
MAG'S T	OTAL	2	20	<u>51</u>

DATE: 09/06/2023

TIME: 7:20 AM

DATE: 09/06/2023 **TIME:** 07:20 AM

OFFICE OF THE MAGISTRATES MAGISTRATE'S MONTHLY REF/REIN CASES FROM 08/01/2023 TO 08/31/2023

CMSR418

MAGISTRATE			NEW REFE				REINSTATED			
		Tax Treas.	Tax Cert.	Non-Tax	Total	Tax Treas.	Tax Cert.	Non-Tax	Total	
AUGUSTYN/KEVIN/C		7	0	23	30	1	0	1	2	
BUCHA/STEPHEN/M		10	0	26	36	1	0	1	2	
DAY/CHRISTOPHER/		14	1	29	44	0	0	1	1	
DYKE/JOHN/T		10	0	43	53	0	0	0	0	
GOZELANCZYK/BRIAN/S		13	0	32	45	2	0	0	2	
HEGYES/DEAN/K		20	0	21	41	1	0	4	5	
JACKSON/AMY/R		10	0	33	43	0	0	0	0	
JACKSON/JIM/L		22	0	25	47	0	0	0	0	
KLEIN/MONICA/		19	1	19	39	0	0	1	1	
LUCAS/PAUL/		19	0	38	57	0	1	1	2	
LUNSFORD/GINA/		19	0	31	50	1	0	0	1	
TOTAL		163	2	320	485	6	1	9	16	
COMBINED TOTAL	501									

COMBINED TOTAL

501

OFFICE OF THE MAGISTRATES MAG MONTHLY HEARING TOTALS

Reporting Period: August 2023

PAGE: 1 CMSR3146

		Monthly Hearing Total
		Wolling Hearing Total
AUGUSTYN		
Default Hearings	0	
Tax Hearings Pretrials	0 31	
Freuriais		
TOTAL:	31	
DIJOHA		
BUCHA Default Hearings	0	
Tax Hearings	0	
Pretrials	49	
TOTAL:	49	
DAY		
Default Hearings	0	
Tax Hearings	0	
Pretrials	41	
TOTAL:	41	
DVWE		
DYKE Default Hearings	11	
Tax Hearings	12	
Pretrials	16	
TOTAL:	39	
GOZELANCZYK	1	
Default Hearings Tax Hearings	1 0	
Pretrials	45	
TOTAL:	46	
· · ·		
HEGYES Default Hearings	0	
Tax Hearings	0	
Pretrials	39	
TOTAL:	39	
JACKSON		
Default Hearings	21	
Tax Hearings	21	
Pretrials	37	
TOTAL:	79	
JACKSON		
Default Hearings	10	
Tax Hearings	9	
Pretrials	27	
TOTAL:	46	
KLEIN		
Default Hearings	0	
Tax Hearings	0	
Pretrials	46	
TOTAL:	46	
LUCAS		
Default Hearings	0	
Tax Hearings	0	
Pretrials	54	

DATE: 09/06/2023

TIME: 07:20 AM

OFFICE OF THE MAGISTRATES MAG MONTHLY HEARING TOTALS Reporting Period: August 2023

50

TIME: 07:20 AM Reports

TOTAL: 54

LUNSFORD

Default Hearings 0

Tax Hearings 0

Pretrials 50

TOTAL:

DATE: 09/06/2023

PAGE: 2 CMSR3146

DATE: 09/06/2023 TIME: 7:21 AM Office of the Magistrates Magistrate's Monthly Case Load MONTH: AUGUST 2023 PAGE: 1 CMSR3147

Magistrate Name	Non Tax T	Total Tax Co	ert. Tax Trea	s. Total Ta	ax Total Cases
AUGUSTYN	90	3	55	58	148
BUCHA	93	1	40	41	134
DAY	144	3	68	71	215
DYKE	119	2	78	80	199
GOZELANCZYK	187	6	102	108	295
HEGYES	192	6	99	105	297
JACKSON	189	3	79	82	271
JACKSON	170	3	86	89	259
KLEIN	148	4	86	90	238
LUCAS	212	5	109	114	326
LUNSFORD	138	0	88	88	226
	Non Tax Total: 1682	Cert.Tax Total: 36	Tax Treas. Total: 890	Total Tax: 926	Total Cases: 2608

Report CMSR1062 - Judicial Foreclosure Statistics by Judge

Report CMSR1062 provides a list of judicial foreclosure case activity for each Judge. The report identifies how many cases were pending at the beginning of the period. The new cases filed and cases that were transferred in or reactivated are added to the number pending at the beginning of the period. It then shows the type and number of terminations for the period. The total terminations are subtracted from the total pending which provides the pending at the end of the period.

DATE: 09/06/2023 TIME: 07:13 AM Foreclosure Statistics by Judge Reporting Period: August 2023

PAGE: 1 CMSR1062

Judge AMBROSE, DICK Pending at Beg of Period New Cases Filed Cases Transferred In / Reactivated Total 1 Terminations Bankruptcy Default RefVacated Court Trial Dismiss Other Total 0 0 0 Total Pending at End of Period 1 BELL, RICHARD A Pending at Beg of Period New Cases Filed Cases Transferred In / Reactivated Total 82 **Terminations** Default Court Trial Other Total Bankruptcy RefVacated **Dismiss** 12 Total Pending at End of Period 70 CALABRESE, DEENA R New Cases Filed Cases Transferred In / Reactivated Total Pending at Beg of Period 92 **Terminations** Bankruptcy Default RefVacated Court Trial Other Total Dismiss 4 88 Total Pending at End of Period CLANCY, MAUREEN Pending at Beg of Period New Cases Filed Cases Transferred In / Reactivated Total 12 87 Terminations Default RefVacated Court Trial Dismiss Other Total Bankruptcy 12 Total Pending at End of Period 75 COLLIER-WILLIAMS, CASSANDRA Pending at Beg of Period New Cases Filed Cases Transferred In / Reactivated Total 67 56 11 Terminations Bankruptcy Default RefVacated Court Trial Dismiss Other Total 6 Total Pending at End of Period 61 CORRIGAN, PETER J Pending at Beg of Period Cases Transferred In / Reactivated Total New Cases Filed 63 **Terminations** Court Trial Total Default Other Bankruptcy RefVacated **Dismiss** 6 18 Total Pending at End of Period 45 FUERST, NANCY A Cases Transferred In / Reactivated Total Pending at Beg of Period New Cases Filed 87 **Terminations** RefVacated Court Trial Other Total Default Dismiss Bankruptcy 6 81 Total Pending at End of Period

DATE: 09/06/2023 TIME: 07:13 AM Foreclosure Statistics by Judge Reporting Period: August 2023

PAGE: 2 CMSR1062

Judge							
	g at Beg of Period 71		New Cases Filed 15	Cases Tra	nsferred In / Reactiv	vated	Total 87
Terminations	Bankruptcy 0	Default 4	RefVacated 0	Court Trial 0	Dismiss 6	Other 5	Total 15
					Total Pending at 1	End of Period	72
	E L g at Beg of Period 64		New Cases Filed 5	Cases Trai	nsferred In / Reactiv 0	vated	Total 69
Terminations	Bankruptcy 0	Default 2	RefVacated 0	Court Trial 0	Dismiss 6	Other 3	Total 11
		22	2		Total Pending at I	End of Period	58
GALLAGHER, KELLY ANN Pending at Beg of Period 98 Terminations			New Cases Filed 12	Cases Trai	nsferred In / Reactiv 2	rated	Total 112
101111111111111111111111111111111111111	Bankruptcy 1	Default 4	RefVacated 0	Court Trial 0	Dismiss 10	Other 5	Total 20
					Total Pending at F	End of Period	92
GALLAGHER, SHANNON M Pending at Beg of Period 52			New Cases Filed 16	Cases Tran	Cases Transferred In / Reactivated 2		Total 70
Terminations	Bankruptcy 0	Default 2	RefVacated 0	Court Trial	Dismiss 6	Other 4	Total 12
					Total Pending at E	End of Period	58
	at Beg of Period 82		New Cases Filed 14	Cases Tran	sferred In / Reactive	ated	Total 96
Terminations	Bankruptcy 0	Default 5	RefVacated 0	Court Trial 0	Dismiss 5	Other 2	Total 12
					Total Pending at E	and of Period	84
	at Beg of Period 74		New Cases Filed 12	Cases Tran	sferred In / Reactiva	ated	Total 87
Terminations	Bankruptcy 0	Default 0	RefVacated 0	Court Trial 0	Dismiss 3	Other 0	Total 3
					Total Pending at E	nd of Period	84
	at Beg of Period		New Cases Filed	Cases Trans	sferred In / Reactive	ated	Total 87
Terminations	Bankruptcy 0	Default 1	RefVacated 0	Court Trial 0	Dismiss 5	Other 2	Total 8
					Total Pending at E	nd of Period	79

DATE: 09/06/2023 TIME: 07:13 AM Foreclosure Statistics by Judge Reporting Period: August 2023

PAGE: 3 CMSR1062

Judge New Cases Filed Cases Transferred In / Reactivated Pending at Beg of Period Total 91 12 **Terminations** Default Bankruptcy RefVacated Court Trial **Dismiss** Other Total 13 78 Total Pending at End of Period MATIA, DAVID T Cases Transferred In / Reactivated Pending at Beg of Period New Cases Filed Total 101 Terminations Bankruptcy Default RefVacated Court Trial **Dismiss** Other Total 19 11 Total Pending at End of Period 82 MCCORMICK, TIMOTHY Pending at Beg of Period New Cases Filed Cases Transferred In / Reactivated Total 87 Terminations Bankruptcy Default RefVacated Court Trial Dismiss Other Total 10 Total Pending at End of Period 77 MCDONNELL, NANCY R Pending at Beg of Period New Cases Filed Cases Transferred In / Reactivated Total Terminations Default RefVacated Court Trial Dismiss Other Total Bankruptcy 0 0 Total Pending at End of Period 4 MCGINTY, WILLIAM T Pending at Beg of Period New Cases Filed Cases Transferred In / Reactivated Total 77 15 Terminations Court Trial Other Total Bankruptcy Default RefVacated **Dismiss** 11 1 Total Pending at End of Period 66 MIDAY, SHERRIE Total Cases Transferred In / Reactivated Pending at Beg of Period New Cases Filed 12 76 **Terminations** Court Trial Other Total Default RefVacated **Dismiss** Bankruptcy 11 17 3 59 Total Pending at End of Period MOONEY, BRIAN Cases Transferred In / Reactivated Total New Cases Filed Pending at Beg of Period 111 16 Terminations Default RefVacated Court Trial Dismiss Other Total Bankruptcy 12 99 Total Pending at End of Period

DATE: 09/06/2023 TIME: 07:13 AM Foreclosure Statistics by Judge Reporting Period: August 2023

PAGE: 4 CMSR1062

Judge							
	g at Beg of Period 67		New Cases Filed 10	Cases Tra	vated	Total 79	
Terminations	Bankruptcy 0	Default 2	RefVacated 0	Court Trial 0	Dismiss 6	Other 7	Total 15
					Total Pending at 1	End of Period	64
	g at Beg of Period 61]	New Cases Filed 9	Cases Tra	nsferred In / Reactiv	rated	Total 72
Terminations	Bankruptcy 0	Default 1	RefVacated 0	Court Trial 0	Dismiss 3	Other 2	Total 6
					Total Pending at I	End of Period	66
RUSSO, JOHN J Pending at Beg of Period 60		1	New Cases Filed 14	Cases Trai	Total 75		
Terminations	Bankruptcy 1	Default 4	RefVacated 0	Court Trial 0	Dismiss 8	Other 7	Total 20
					Total Pending at F	End of Period	55
RUSSO, MICHAEL J Pending at Beg of Period 73		1	New Cases Filed 6	Cases Tran	ated	Total 80	
Terminations	Bankruptcy 0	Default 1	RefVacated 0	Court Trial 0	Dismiss 5	Other 3	Total 9
					Total Pending at E	and of Period	71
	GARET g at Beg of Period 57	1	New Cases Filed	Cases Tran	nsferred In / Reactive	ated	Total 76
Terminations	Bankruptcy 0	Default 1	RefVacated 0	Court Trial 0	Dismiss 5	Other 4	Total 10
					Total Pending at E	nd of Period	66
	g at Beg of Period 59	1	New Cases Filed	Cases Tran	sferred In / Reactive	ated	Total 73
Terminations	Bankruptcy 1		RefVacated 0	Court Trial 0	Dismiss 7	Other 3	Total 12
					Total Pending at E	nd of Period	61
	STRICKLAND g at Beg of Period 76	N	New Cases Filed	Cases Tran	sferred In / Reactive	nted	Total 88
Terminations	Bankruptcy 1	Default 2	RefVacated 0	Court Trial	Dismiss 8	Other 4	Total 15
					Total Pending at E	nd of Period	73

DATE: 09/06/2023 TIME: 07:13 AM Foreclosure Statistics by Judge Reporting Period: August 2023

PAGE: 5 CMSR1062

Judge New Cases Filed Cases Transferred In / Reactivated Total Pending at Beg of Period 95 12 **Terminations** RefVacated Court Trial Other Total Bankruptcy Default **Dismiss** 86 Total Pending at End of Period SHAUGHNESSY, MICHAEL P Pending at Beg of Period New Cases Filed Cases Transferred In / Reactivated Total 78 **Terminations** Default RefVacated Court Trial **Dismiss** Other Total Bankruptcy 13 65 Total Pending at End of Period SHEEHAN, BRENDAN J Cases Transferred In / Reactivated Total Pending at Beg of Period New Cases Filed 44 Terminations Bankruptcy Default RefVacated Court Trial **Dismiss** Other Total 9 Total Pending at End of Period 35 SUTULA, JOHN D Pending at Beg of Period New Cases Filed Cases Transferred In / Reactivated Total 97 Terminations Bankruptcy Default RefVacated Court Trial **Dismiss** Other Total 14 4 83 Total Pending at End of Period SUTULA, KATHLEEN ANN New Cases Filed Cases Transferred In / Reactivated Total Pending at Beg of Period 77 **Terminations** RefVacated Court Trial Dismiss Other Total Bankruptcy Default 13 3 64 Total Pending at End of Period SYNENBERG, JOAN Total Pending at Beg of Period New Cases Filed Cases Transferred In / Reactivated 72 13 Terminations Default RefVacated Court Trial **Dismiss** Other Total Bankruptcy 2 15 57 Total Pending at End of Period TURNER, DEBORAH M Total New Cases Filed Cases Transferred In / Reactivated Pending at Beg of Period 92 Terminations Total Default RefVacated Court Trial Dismiss Other Bankruptcy 13 Total Pending at End of Period 79

DATE: 09/06/2023 TIME: 07:13 AM Foreclosure Statistics by Judge

Reporting Period: August 2023

PAGE: 6 CMSR1062

udge							
	g at Beg of Period 88	1	New Cases Filed	Cases Tran	Total 104		
Terminations	Bankruptcy 0	Default 2	RefVacated 0	Court Trial 0	Dismiss 0	Other 4	Total 6
					Total Pending at E	and of Period	98

Monthly Summary

MONTHLY SUMMARY August 2023

TRIALS

	ASSIGNED JURY COURT PEND									OING		+				
NAME	PEND	CV	CR	TOT	CV	CR	TOT	CV	CR	TOT	DISP	CV	FR	CR	TOT	
Richard A. Bell	359	54	31	85	1	4	5	1	0	1	86	206	69	83	358	+ 1
Deena R. Calabrese	401	50	39	89	0	0	0	0	0	0	87	204	88	111	403	- 2
Maureen Clancy	360	56	36	92	0	0	0	0	2	2	83	192	75	102	369	- 9
Cassandra Collier-Willia	486	50	40	90	0	1	1	0	0	0	89	250	59	178	487	- 1
Peter J. Corrigan	461	50	39	89	0	0	0	1	0	1	66	274	44	166	484	- 23
Nancy A. Fuerst	399	52	36	88	0	0	0	1	0	1	86	221	80	100	401	- 2
Steven E. Gall	463	48	39	87	0	1	1	0	1	1	93	235	71	151	457	+6
Hollie L. Gallagher	378	49	33	82	0	1	1	1	1	2	82	219	57	102	378	0
Kelly A. Gallagher	437	50	37	87	0	1	1	0	0	0	88	247	91	98	436	+ 1
Shannon M. Gallagher	343	57	33	90	0	0	0	0	0	0	65	201	58	109	368	- 25
Daniel Gaul	480	52	39	91	0	0	0	0	0	0	97	218	84	172	474	+ 6
Emily Hagan	357	54	42	96	0	0	0	0	0	0	61	210	84	98	392	- 35
Kevin J. Kelley	520	54	25	79	0	1	1	0	0	0	76	233	78	212	523	- 3
Ashley Kilbane	408	58	38	96	0	0	0	1	0	1	83	215	77	129	421	- 13
David T. Matia	421	55	34	89	0	0	0	0	0	0	88	242	82	98	422	- 1
Timothy McCormick	401	53	35	88	1	0	1	0	1	1	85	229	77	98	404	- 3
William T. McGinty	465	50	34	84	1	1	2	0	0	0	70	279	65	135	479	- 14
Sherrie Miday	424	49	31	80	0	0	0	0	0	0	110	239	59	96	394	+ 30
Brian Mooney	443	54	44	98	0	0	0	0	1	1	66	223	99	153	475	- 32
Jennifer O'Donnell	465	54	44	98	0	1	1	0	0	0	80	218	63	202	483	- 18
John P. O'Donnell	401	50	51	101	0	1	1	0	1	1	69	226	65	142	433	- 32
John J. Russo	364	48	37	85	0	0	0	0	0	0	89	202	54	104	360	+ 4
Michael J. Russo	413	53	32	85	0	2	2	0	0	0	66	232	70	130	432	- 19
Nancy Margaret Russo	212	60	30	90	0	0	0	1	2	3	79	107	66	50	223	- 11
Jeffrey P. Saffold	532	50	47	97	0	0	0	0	2	2	118	299	59	153	511	+ 21
Shirley Strickland Saffold	446	54	31	85	0	1	1	0	0	0	100	225	73	133	431	+ 15
Andrew J. Santoli	432	53	40	93	0	1	1	0	2	2	91	252	86	96	434	- 2
Michael P. Shaughnessy	371	55	40	95	1	0	1	0	0	0	109	180	63	114	357	+ 14
Brendan J. Sheehan	163	25	11	36	0	0	0	0	0	0	45	90	35	29	154	+ 9
John D. Sutula	599	54	48	102	0	0	0	0	0	0	101	292	81	227	600	- 1
Kathleen Ann Sutula	497	54	38	92	0	0	0	1	0	1	82	243	63	201	507	- 10
Joan Synenberg	415	57	44	101	0	0	0	0	0	0	86	248	56	126	430	- 15
Deborah M. Turner	511	52	26	78	0	0	0	1	0	1	103	274	78	134	486	+ 25
William F.B. Vodrey	521	55	33	88	0	1	1	1	0	1	82	236	97	194	527	- 6
TOTALS	14348	1769	1237	3006	4	17	21	9	13	22	2861	7661	2406	4426	14493	- 145

Year to Date Summary

SUMMARY FOR THE COURT January - August 2023

THE	70	W 4	Y	9
- //	w	1 4		

		A	SSIGN	ED	JURY C			COURT			PENDING				+	
NAME	PEND	CV	CR	TOT	CV	CR	TOT	CV	CR	TOT	DISP	CV	FR	CR	TOT	
Richard A. Bell	388	389	252	641	1	8	9	4	0	4	671	206	69	83	358	+ 30
Deena R. Calabrese	451	- 387	265	652	0	3	3	0	0	0	700	204	88	111	403	+ 48
Maureen Clancy	373	377	246	623	4	12	16	2	2	4	627	192	75	102	369	+ 4
Cassandra Collier-Willia	511	363	296	659	0	4	4	0	3	3	683	250	59	178	487	+ 24
Peter J. Corrigan	489	359	246	605	1	7	8	1	0	1	610	274	44	166	484	+ 5
Nancy A. Fuerst	409	403	260	663	2	4	6	3	1	4	671	221	80	100	401	+ 8
Steven E. Gall	488	378	301	679	0	9	9	3	3	6	710	235	71	151	457	+ 31
Hollie L. Gallagher	387	382	222	604	2	4	6	1	3	4	613	219	57	102	378	+ 9
Kelly A. Gallagher	417	378	242	620	1	7	8	0	2	2	601	247	91	98	436	- 19
Shannon M. Gallagher	435	382	260	642	0	0	0	2	0	2	709	201	58	109	368	+ 67
Daniel Gaul	499	375	302	677	1	4	5	1	1	2	702	218	84	172	474	+ 25
Emily Hagan	461	382	277	659	1	5	6	0	2	2	728	210	84	98	392	+ 69
Kevin J. Kelley	525	388	283	671	0	7	7	0	0	0	673	233	78	212	523	+ 2
Ashley Kilbane	438	388	256	644	0	4	4	1	1	2	661	215	77	129	421	+ 17
David T. Matia	422	381	238	619	0	2	2	0	1	1	619	242	82	98	422	0
Timothy McCormick	403	385	256	641	2	3	5	4	2	6	640	229	77	98	404	- 1
William T. McGinty	472	370	281	651	2	6	8	0	5	5	644	279	65	135	479	- 7
Sherrie Miday	501	383	240	623	0	3	3	2	2	4	730	239	59	96	394	+ 107
Brian Mooney	405	396	269	665	0	4	4	2	2	4	595	223	99	153	475	- 70
Jennifer O'Donnell	494	389	260	649	0	4	4	2	0	2	660	218	63	202	483	+ 11
John P. O'Donnell	372	352	252	604	3	5	8	2	4	6	543	226	65	142	433	- 61
John J. Russo	356	380	259	639	1	3	4	2	0	2	635	202	54	104	360	- 4
Michael J. Russo	390	364	205	569	1	6	7	2	1	3	527	232	70	130	432	- 42
Nancy Margaret Russo	253	406	212	618	0	2	2	2	3	5	648	107	66	50	223	+ 30
Jeffrey P. Saffold	568	386	304	690	0	2	2	0	8	8	747	299	59	153	511	+ 57
Shirley Strickland Saffold	525	400	258	658	0	14	14	2	0	2	752	225	73	133	431	+ 94
Andrew J. Santoli	443	379	255	634	1	6	7	0	2	2	643	252	86	96	434	+ 9
Michael P. Shaughnessy	373	382	278	660	2	4	6	3	3	6	676	180	63	114	357	+ 16
Brendan J. Sheehan	149	191	87	278	0	1	1	3	2	5	273	90	35	29	154	- 5
John D. Sutula	744	385	322	707	2	4	6	3	2	5	851	292	81	227	600	+ 144
Kathleen Ann Sutula	525	387	275	662	0	5	5	3	1	4	680	243	63	201	507	+ 18
Joan Synenberg	564	435	300	735	0	3	3	5	4	9	869	248	56	126	430	+ 134
Deborah M. Turner	534	417	273	690	3	7	10	5	1	6	738	274	78	134	486	+ 48
William F.B. Vodrey	571	380	270	650	1	7	8	2	1	3	694	236	97	194	527	+ 44
TOTALS	15335	12879	8802	21681	31	169	200	62	62	124	22523	7661	2406	4426	14493	+ 842

Corrections/Adjustments