

## Statistics Report November 2023

Brendan J. Sheehan Administrative and Presiding Judge

## **TABLE OF CONTENTS**

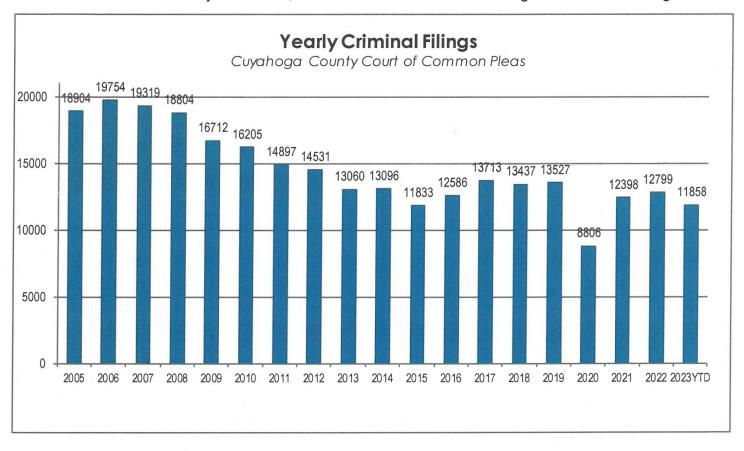
#### **Criminal Statistics**

Newly Filed, Re-Activated and Transferred in Cases	4
Yearly Criminal Terminations	5
Pending Criminal Cases End of Period	6
Clearance Rate	7
Arrest to Disposition Timeline	8
Average Arrest to Disposition Timeline (Jail Cases)	9
Average Arrest to Disposition Timeline (Non-Jail Cases)	
Average Arrest to Disposition Timeline (Jail and Non-Jail Cases)	
Yearly Average Arrest to Disposition Timeline	
Indictments and Informations Filed With the Clerk of Courts	13
Bail Case Arraignment Activity	14
Overall Arraignment Statistics	15
Foreclosure Statistics	
Total Pending Judicial Foreclosure Cases Referred to Magistrates	17
Total Pending Tax Lien & Certificate Cases Referred to Magistrates	
Percentage of Pending Judicial Foreclosure Cases By Filing Year	
Judicial Foreclosure Clearance Rate Year 2023	20
Avg. Number of Days to Disp. (Excl. Bank. Stays & Tax Lien & Tax Cert.)	
Avg. Number of Days to Disp. (Excl. Bank. Stays & Incl. Tax Lien & Tax Cert.)	
Total New Judicial Foreclosure Filings	
New Marsh of Lien/Quiet Title/Partition Case Filings for Years 2011 – 2023 YTD	24
New Marsh of Lien/Quiet Title/Partition Case Filings by month for 2023 YTD	24
New Tax Lien & Certificate Filings for Years 2011 – 2023 YTD	25
New Tax Lien & Certificate Filings by Month for Year 2023 YTD	25
Total New Judicial Foreclosure Filings Years 2011 – 2023 YTD	
Total New Judicial Foreclosure Filings by Month for Year 2023 YTD	26
Magistrate's Monthly Reports	27
Report CMSR1062 - Judicial Foreclosure Statistics by Judge	35
Monthly Summary	41
Year to Date Summary	43
Corrections/Adjustments	45

## Criminal Case Statistics

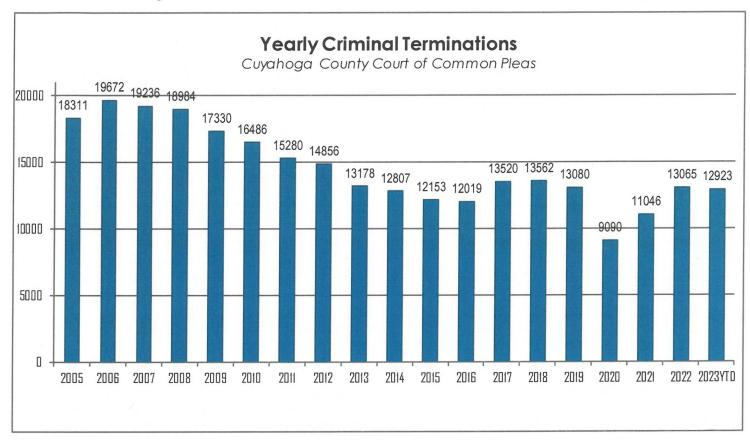
#### Newly Filed, Re-Activated and Transferred in Cases

The following chart is a representation of all filed cases in Cuyahoga County Court of Common Pleas from 2005 – November 2023. Newly filed cases are defined as having been arraigned and assigned to a Judge. Re-activated cases are defined as cases where a defendant was unavailable for trial and has now become ready to proceed. Transferred cases are defined as cases moved from one judge's docket to another. This could be due to re-assignment to a Mental Health Judge or after additional information indicates that by Court rule, the case should have been assigned to another Judge.



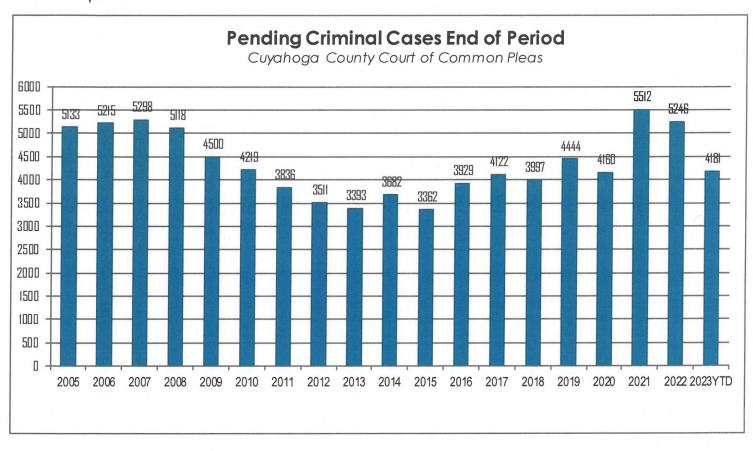
#### **Yearly Criminal Terminations**

The following chart represents cases that have been terminated by the court from 2005 – November 2023. These cases have been terminated either by trial; plea, dismissal or a defendant is unavailable for trial or sentencing.



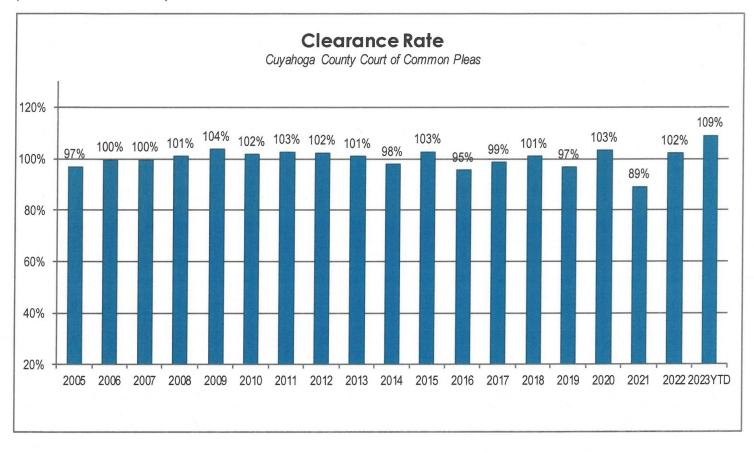
#### Pending Criminal Cases End of Period

The following chart represents the total number of cases pending at the end of the reporting period from 2005 – November 2023. Pending criminal cases at the end of the period is determined by adding the total number of pending cases at the beginning of the reporting period, and all newly filed, re-activated and transferred in cases. The total number of cases terminated in the period is subtracted from the sum total pending at the beginning of the period to give the value pending at the end of the period.



#### Clearance Rate

The Clearance Rate is the total number of outgoing cases as a percentage of the number of incoming cases. Clearance rate measures whether the court is keeping up with its incoming caseload. If cases are not disposed in a timely manner, a backlog of cases awaiting disposition will grow. A Clearance Rate of 100% indicates that at least as many cases have been filed, reopened, or reactivated in a period have been disposed.



#### Arrest to Disposition Timeline

Arrest to disposition timeline is a method to measure how felony cases flow through the Cuyahoga County Criminal Justice System. By capturing how long a case takes to move from stage to stage, we can examine where problems may exist and where potential improvements in case processing can be made.

The source data was extracted from the Cuyahoga County Court of Common Pleas Case Management System. The overall population of sample data was based on cases terminated in a given month excluding cases that have gone through diversion programs. A case is defined as a defendant and all charges involved in a single incident. The period for the extracted data is from November 2023.

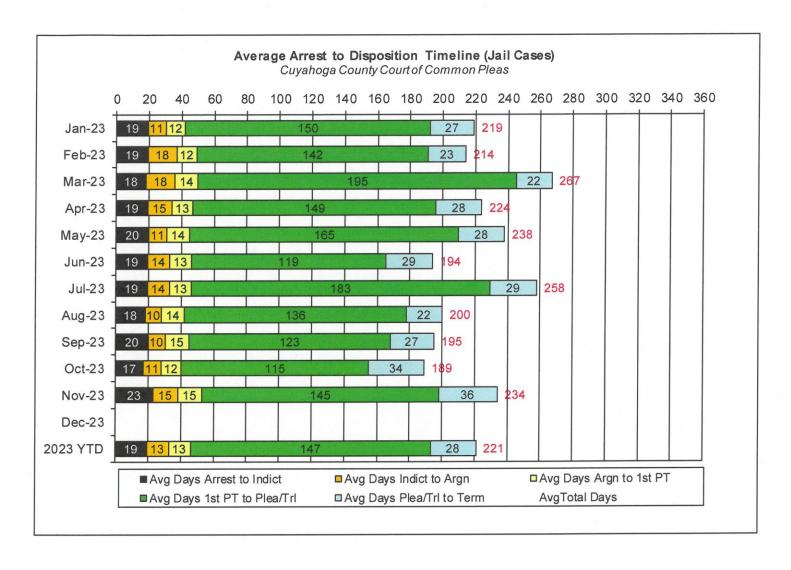
The stages examined were:

Arrest to Indictment
Indictment to Arraignment
Arraignment to 1st Pre-Trial
1st Pre-Trial to Plea/Trial
Plea/Trial to Termination

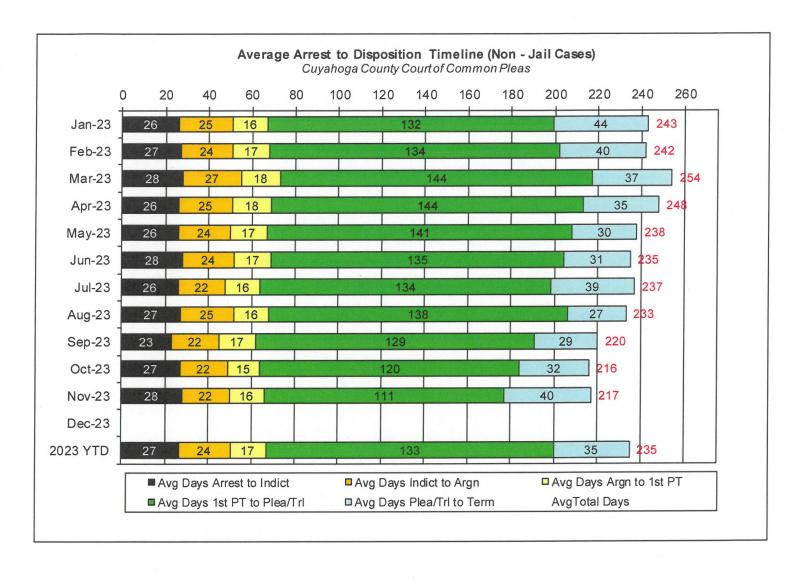
Due to the fact that each case may or may not have all of the stage date elements, a method to arrive at stage averages was applied. For a case to be included in the average for a stage there would need to be both dates for the given stage. A case would be included in the Arrest to Indictment stage if both arrest date and indictment date were available. This method was applied to each of the five stages. Next we calculated the total number of cases that met the date criteria for each of the ranges and also the total number of days between each date. To arrive at an average, the total number of days for each case in each range was calculated and divided by the total number of cases that met the date criteria. If a case had a time period or periods where the defendant was capiased or referred to the Psych Clinic, that amount of time was subtracted from the appropriate range. For re-indicted cases, the original arrest date is used.

The following three charts are for Jail, Non-Jail and combined Jail and Non-Jail cases. Jail and Non-Jail cases are defined by the posting of bond prior to plea or trial.

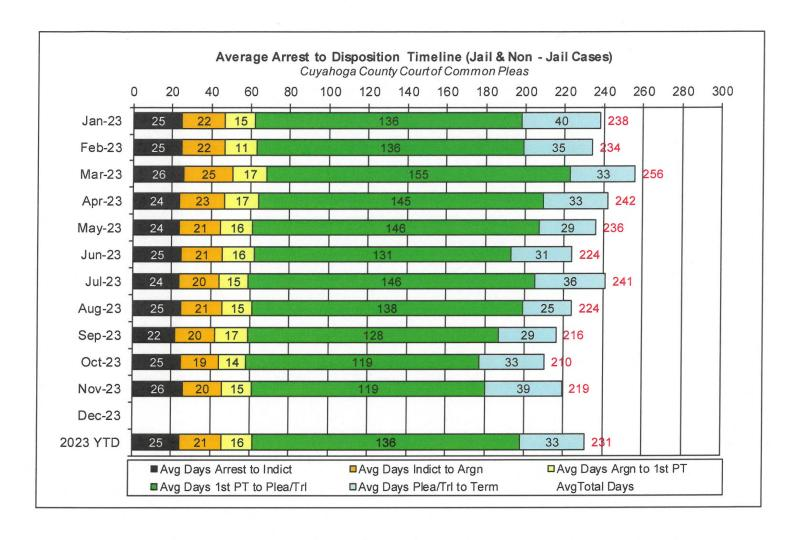
## Average Arrest to Disposition Timeline (Jail Cases)



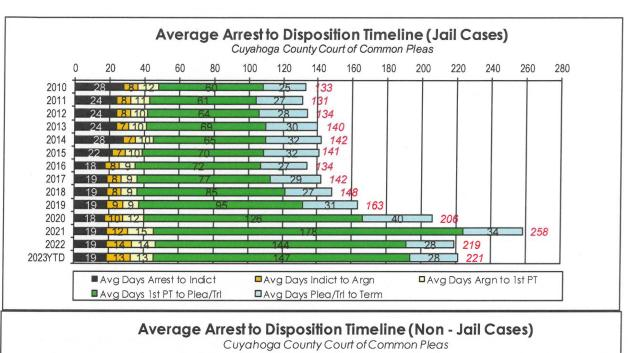
### Average Arrest to Disposition Timeline (Non-Jail Cases)

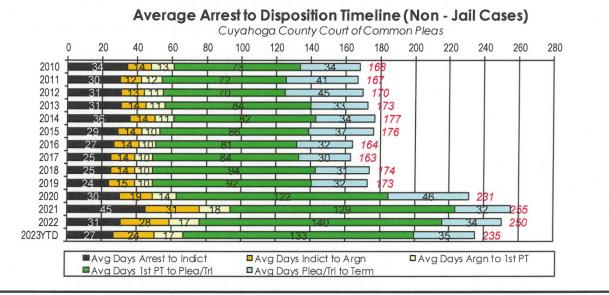


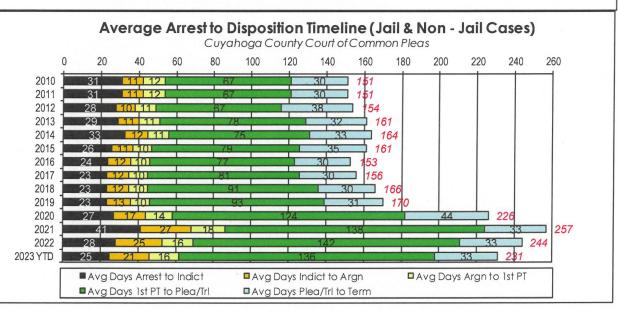
## Average Arrest to Disposition Timeline (Jail and Non-Jail Cases)



## Yearly Average Arrest to Disposition Timeline

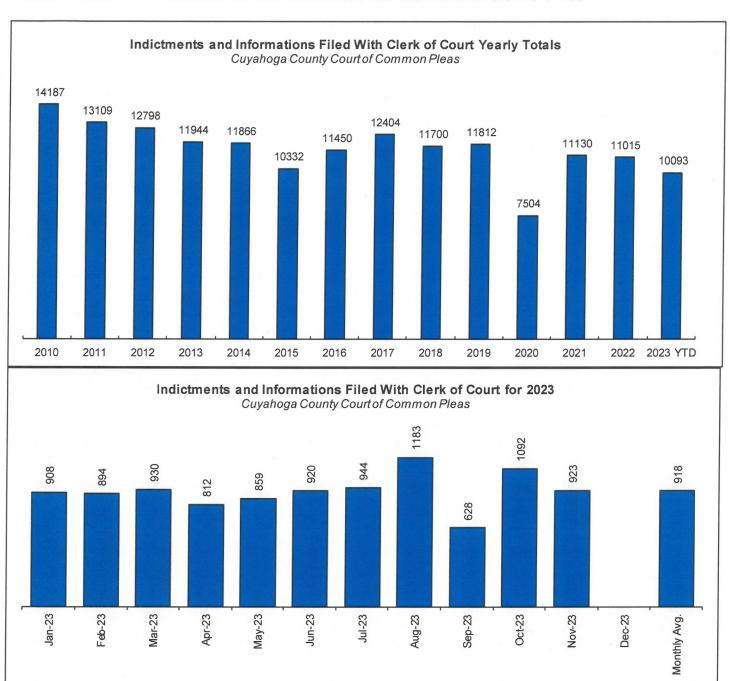






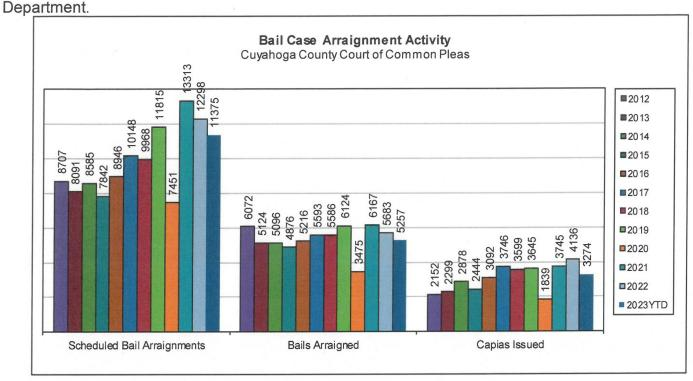
#### Indictments and Informations Filed With the Clerk of Courts

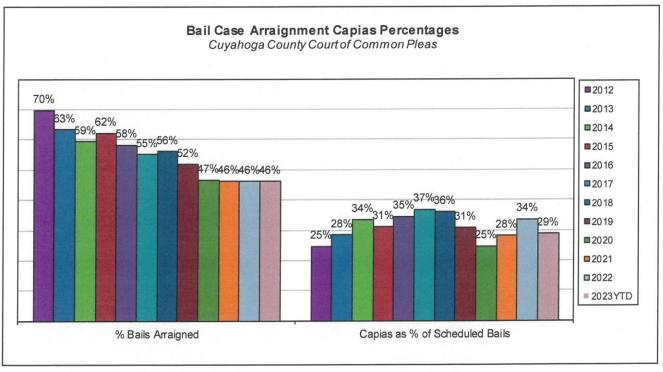
The following charts are reflective of Indictments and Informations filed with the Criminal Clerk of Courts from 2010. The source for this information was the Criminal Clerk's Office.



#### Bail Case Arraignment Activity

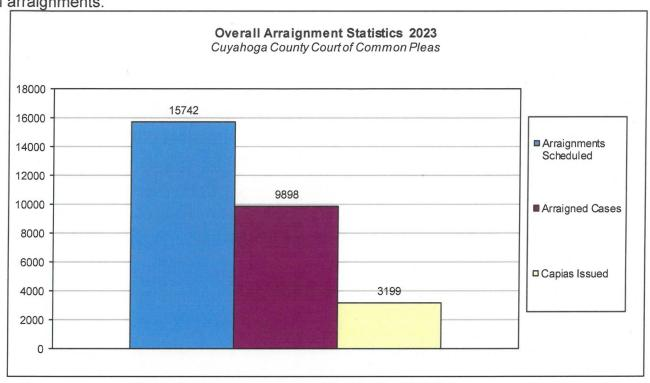
The following charts are reflective of arraignment activity where the defendant was not incarcerated at the time of arraignment. The source for this information was the Criminal Records

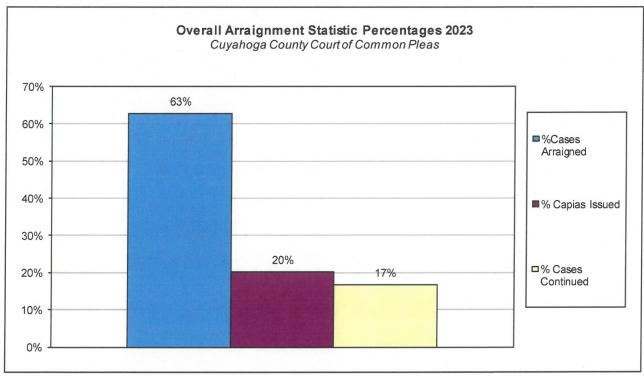




#### **Overall Arraignment Statistics**

The arraignment statistics were provided by the Criminal Records Department. They are provided to give a representation of arraignment activity in the Court in 2023. These statistics include jail and non – jail arraignments.



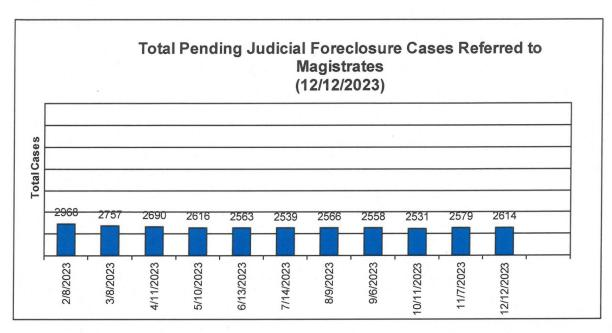


## Judicial Foreclosure Statistics

<sup>&</sup>lt;sup>1</sup> For clarification purposes, Foreclosure cases in this report are identified as Judicial Foreclosure filings (filing codes 1460 (Foreclosure Marsh. Of Lien), 1465(Tax Lien), 1466 (Tax Certificate), 1470 (Quiet Title), and 1480 (Partition)). These cases are different from Board of Revision Foreclosures, which are not reported here.

## Total Pending Judicial Foreclosure Cases Referred to Magistrates

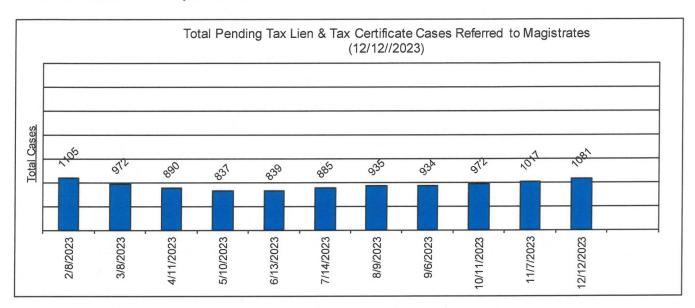
The following chart is a display of the total number of pending Judicial Foreclosure cases referred to the Magistrates on specific dates. The table below shows the number of these cases pending from each year since 2012.



	As of:	2/8/2023	3/8/2023	4/11/2023	5/10/2023	6/13/2023	7/14/2023	8/9/2023	9/6/2023	10/11/2023	11/7/2023	12/12/2023	
Year													
2003		0	0	0	0	0	0	1	0	0	0	0	
2010		1	0	1	1	1	1	1	1	0	0	0	
2011		0	0	0	0	0	0	0	1	1	0	0	
2012		0	0	0	0	0	1	0	0	0	0	0	
2013		1	0	0	1	1	0	0	0	0	0	0	
2015		4	3	2	2	2	2	2	1	1	1	1	
2016		7	5	4	3	4	3	4	4	2	2	1	
2017		5	5	5	4	4	4	4	3	2	1	1	
2018		14	14	10	7	9	9	7	8	6	6	8	
2019		48	35	28	24	18	15	11	9	10	11	10	1000
2020		52	38	30	27	21	19	18	13	9	10	9	
2021		249	167	111	92	62	47	43	39	33	26	22	
2022		2173	1764	1394	1090	830	620	532	454	318	241	173	
2023		414	726	1105	1365	1611	1818	1943	2025	2149	2281	2389	
Total		2968	2757	2690	2616	2563	2539	2566	2558	2531	2579	2614	

### Total Pending Tax Lien & Certificate Cases Referred to Magistrates


The following chart is a display of the number of pending tax Judicial Foreclosure cases referred to the Magistrates on specific dates. The table below shows the number of pending tax Judicial Foreclosure cases in each year since 2010.



	As of:	2/8/2023	3/8/2023	4/11/2023	5/10/2023	6/13/2023	7/14/2023	8/9/2023	9/6/2023	10/11/2023	11/7/2023	12/12/2023	
Year													
2010		1	1	1	1	1	1	1	1	1	1	1	
2011		0	0	0	0	0	0	0	1	1	0	0	
2012		0	0	0	0	0	1	0	0	0	0	0	
2013		1	0	0	1	1	0	0	0	0	0	0	
2015		4	4	3	3	3	3	3	2	2	2	2	
2016		3	2	2	1	1	1	2	2	3	3	2	
2017		0	0	0	0	0	0	0	0	1	0	0	
2018		5	5	4	1	1	1	1	1	1	1	2	
2019		6	5	4	4	4	2	2	2	3	2	3	
2020		21	16	12	13	11	9	10	6	3	4	4	
2021		150	91	52	41	25	17	15	16	14	10	9	
2022		755	584	436	312	203	138	105	82	56	32	25	
2023		159	264	376	460	589	712	796	821	887	962	1033	
Total		1105	972	890	837	839	885	935	934	972	1017	1081	

## Percentage of Pending Judicial Foreclosure Cases By Filing Year

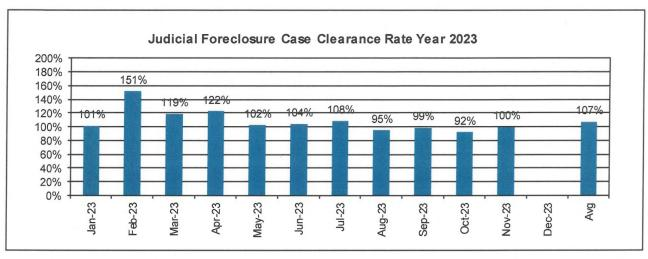
The following chart is a representation of the total number of pending Judicial Foreclosure cases by filing year expressed as a percentage on a specific date. The table below is the supporting data for this chart.

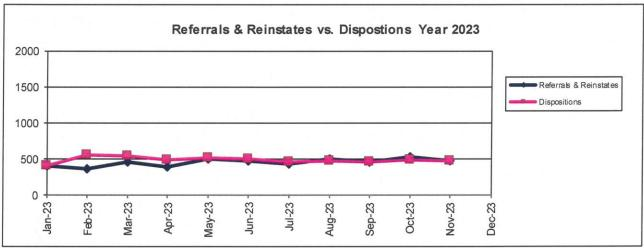


9	As of:	12/12/2023	% of Total
Year			
2003		0	0.00%
2010		0	0.00%
2011		0	0.00%
2012		0	0.00%
2013		0	0.00%
2015		1	0.04%
2016		1	0.04%
2017		1	0.04%
2018		8	0.31%
2019		10	0.38%
2020		9	0.34%
2021		22	0.84%
2022	7 1	173	6.62%
2023		2389	91.39%
Total		2614	100.00%

#### Judicial Foreclosure Clearance Rate Year 2023

The Clearance Rate is the number of outgoing cases as a percentage of the number of incoming cases. Clearance rate measures whether the court is keeping up with its incoming caseload. If cases are not disposed in a timely manner, a backlog of cases awaiting disposition will grow. A Clearance Rate of 100% indicates that at least as many cases as have been filed, reopened, or reactivated in a period have been disposed.

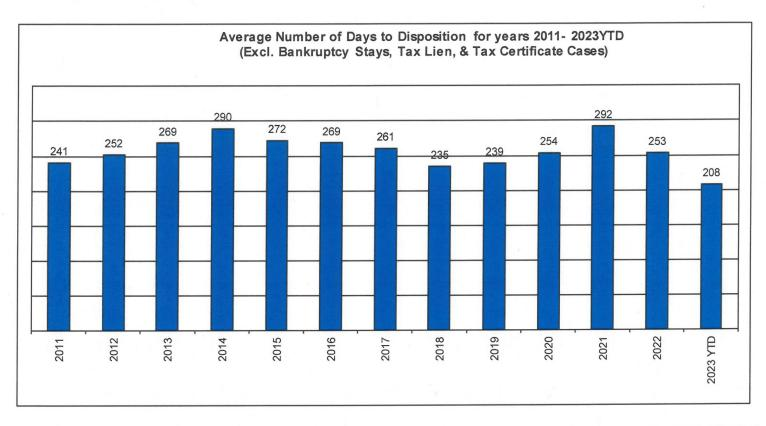


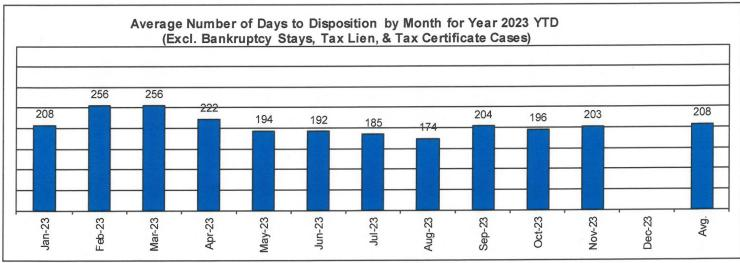


	Referrals &		Clearance
	Reinstates	Dispositions	Rate
Jan-23	403	408	101%
Feb-23	369	559	151%
Mar-23	458	544	119%
Apr-23	395	483	122%
May-23	503	514	102%
Jun-23	476	495	104%
Jul-23	430	466	108%
Aug-23	501	474	95%
Sep-23	467	461	99%
Oct-23	530	487	92%
Nov-23	476	474	100%
Dec-23			
Avg	455	488	107%
Total	5008	5365	

### Avg. Number of Days to Disp. (Excl. Bank. Stays & Tax Lien & Tax Cert.)

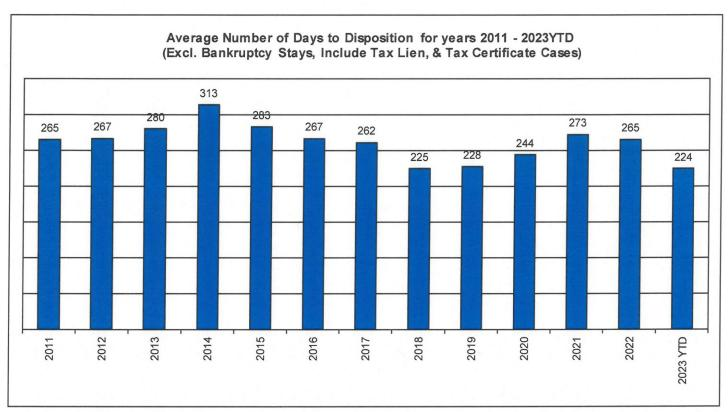
The average number of days to disposition is the number of days from filing to a final disposition entry being filed with the Clerk of Court. The data sample is based on all judicial foreclosure cases terminated by decree or dismissal (cases terminated by bankruptcy are not included) in a month. Each case is examined to determine the number of days between filing and termination with the periods that a case may have been in bankruptcy subtracted. Adding the total days of all of the cases minus bankruptcy periods and dividing by the total number of cases calculates the average. In the following chart, tax judicial foreclosure cases are excluded.

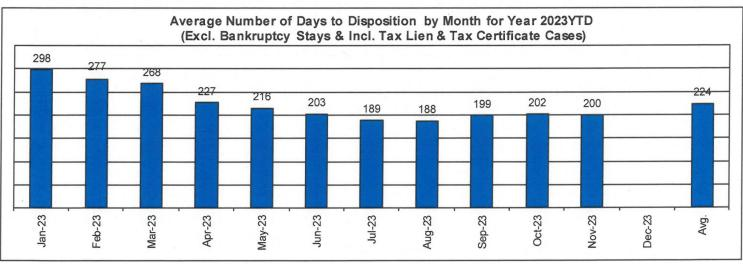




#### Avg. Number of Days to Disp. (Excl. Bank. Stays & Incl. Tax Lien & Tax Cert.)

The average number of days to disposition is the number of days from filing to a final disposition entry being filed with the Clerk of Court. The data sample is based on all Judicial Foreclosure cases terminated by decree or dismissal (cases terminated by bankruptcy are not included) in a month. Each case is examined to determine the number of days between filing and termination with the periods that a case may have been in bankruptcy subtracted. Adding the total days of all of the cases minus bankruptcy periods and dividing by the total number of cases calculates the average. In the following chart, all types of Judicial Foreclosure cases are included.

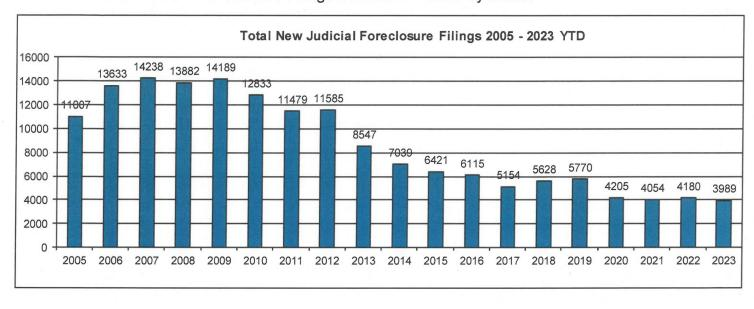




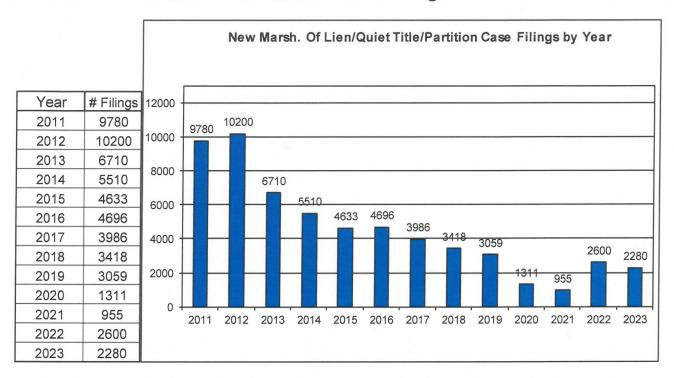
## Total New Judicial Foreclosure Filings

The following charts are provided as a historical view of new judicial foreclosure filings.

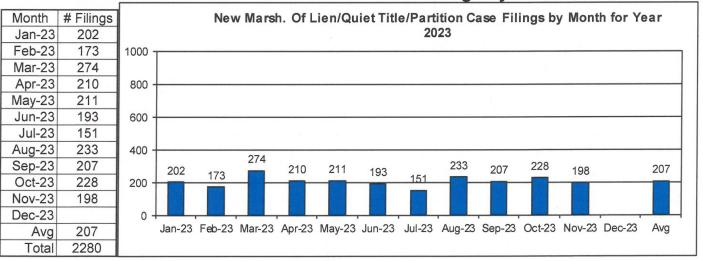
- 1. Total New Judicial Foreclosure Filings from 2005 2023 by year
- 2. Total New Marsh of Lien/Quiet Title/Partition Filings from 2011 2023 by month
- 3. Total New Tax Lien & Tax Certificate Filings for 2011 2023 by month
- 4. Total New Judicial Foreclosure Filings from 2011 2023 by month



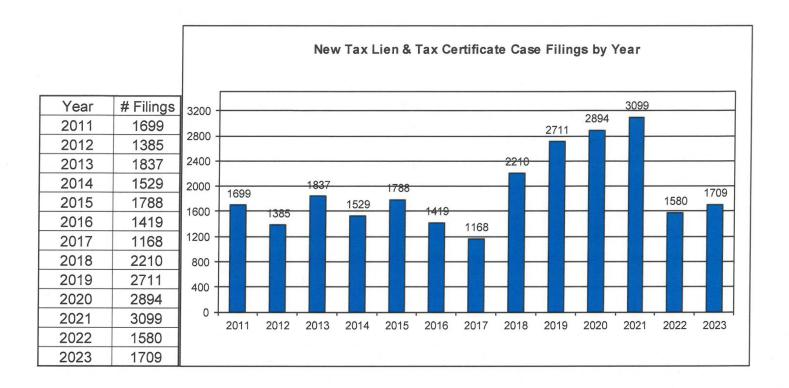
#### New Marsh of Lien/Quiet Title/Partition Case Filings for Years 2011 - 2023 YTD



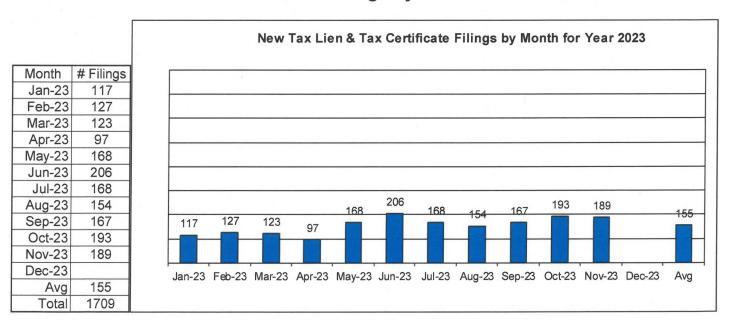
### New Marsh of Lien/Quiet Title/Partition Case Filings by month for 2023 YTD



#### New Tax Lien & Certificate Filings for Years 2011 - 2023 YTD

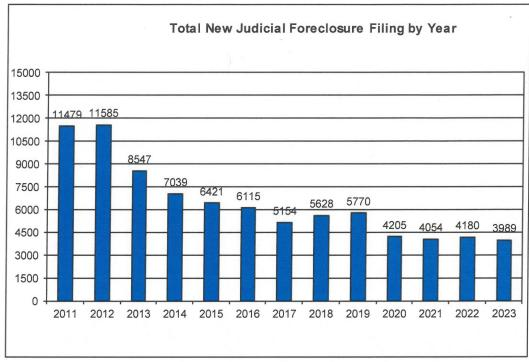


#### New Tax Lien & Certificate Filings by Month for Year 2023 YTD

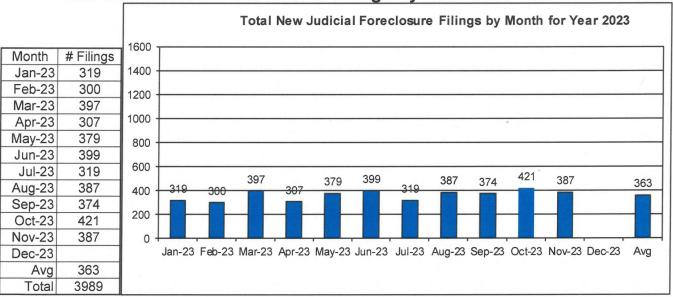


## Total New Judicial Foreclosure Filings Years 2011 – 2023 YTD





Total New Judicial Foreclosure Filings by Month for Year 2023 YTD



### Magistrate's Monthly Reports

The Magistrates' Monthly Report consists of 5 reports. Below is a description of each.

#### Magistrate's Monthly Supplemental Journal Entry Report (R415)

Retrieves total number of supplemental entries and Decrees of Confirmation of Sheriff's sale created during a specific period. A supplemental entry is any journal created by a magistrate, which does not close out a case. For example, any magistrate's order (MG) setting a hearing, any journal entry (JE) ruling on a motion, journals confirming Sheriff's sales, etc.).

#### Magistrate's Full Disposition Count by Magistrate Report (R413)

Retrieves total number of cases disposed of during a specific period. The dispositions are grouped by Magistrate and then broken down by the type of disposition (i. e. Default, Dismissed with Prejudice, Dismissed without Prejudice, etc.) This report can be printed three different ways. Including tax cases (Full Dispositions), excluding tax cases (Non-Tax Dispositions), and Tax cases only (Tax Dispositions).

#### Magistrate's Monthly Cases Referred/Reinstated Report (R418)

Retrieves newly filed cases referred to the Magistrates Dept. and cases previously disposed by the Magistrates Dept. that are reinstated and re-referred to the magistrates. The cases are separated by Tax (filing code 1465; Tax Judicial Foreclosure & 1466; Tax Certificate Judicial Foreclosure) and Non-Tax (1460; Judicial Foreclosure Marsh. Of Lien, 1480; Partition, 1470; Quiet Title, misc. (i. e. 1391; Contract Other, etc.).

#### Magistrate's Monthly Hearing Totals Report (R3146)

Retrieves total number of hearings held during one month. The hearings are grouped by Magistrate and then broken down by what type hearing was held (i. e. Default, Pretrial, etc.).

### Magistrate's Monthly Case Load Report (R3147)

Retrieves individual caseload totals for individual magistrates during a specific period. The cases are grouped by magistrate and then broken down by case type (i. e. tax judicial foreclosure, tax certificate judicial foreclosure and non-tax judicial foreclosure).

DATE: 12/12/2023 TIME: 9:24 AM OFFICE OF THE MAGISTRATES
MAGISTRATE'S MONTHLY SUPPLEMENTALS BY CASE
REPORTING PERIOD: NOVEMBER 2023

PAGE: 1 CMSR415D

<b>SUPPLEMENTALS</b>		
AUGUSTYN		130
BUCHA		203
DAY		398
DYKE		231
GOZELANCZYK		218
HEGYES		141
JACKSON		171
JACKSON		193
KLEIN		144
LUCAS		218
LUNSFORD		127
UNACCOUNTED	FOR	0
	TOTAL	2174
<b>CONFIRMATIONS</b>		
	TOTAL	0

#### OFFICE OF THE MAGISTRATES

## Full Disposition Count by Magistrate REPORTING PERIOD: FROM 11/01/2023 TO 11/30/2023

Decrees

Dismissals

Bankruptcy Ref. Vacated

**Grand Total** 

Defaults Other

**Court Trial** 

284

89 166

29

180 10

0

474

PAGE: 1 CMSR413

MagID	Dispose Type	Tax Cert.	Tax Treas.	Total
KCA			_	
	Bank Def	0	0	0 10
	Dism	0	3	7
	Ref. Vacate	0	0	0
	Court Trial	0	0	2
MAG'S T	Other	0 <b>0</b>	8 11	11 <b>30</b>
MAGSI	OTAL			<u>50</u>
SMB				
Sivile	Bank	0	0	0
	Def	0	0	3
	Dism Ref. Vacate	0	1	15 0
	Court Trial	0	0	8
	Other	0	2	4
MAG'S T	OTAL	0	3	<u>30</u>
CD				
CD	Bank	0	1	3
	Def	Ö	0	9
	Dism	1	5	25
	Ref. Vacate	0	0	0
	Court Trial Other	0	7	14
MAG'S T		1	13	<u>55</u>
EED				
JTD	Bank	0	0	1
	Def	Ö	0	3
	Dism	0	3	20
	Ref. Vacate	0	0	0
	Court Trial Other	0	0 6	0 18
MAG'S T		0	9	<u>42</u>
200				
BSG	Bank	0	0	0
	Def	1	0	17
	Dism	0	1	15
	Ref. Vacate	0	0	0
	Court Trial Other	0	0 11	0 20
MAG'S T	OTAL	1	12	<u>52</u>
			0	
DKH	Bank	0	0	1
	Def	1	0	7
	Dism	0	2	12
	Ref. Vacate Court Trial	0	0	0
	Other	0	14	16
MAG'S T		1	16	<u>36</u>
ARJ	7			
	Bank	0	0	0
	Def	0	0	2
	Dism Def Vecete	0	3	12
	Ref. Vacate Court Trial	0	0	0
	Other	Ő	3	11
MAG'S TO		0	6	<u>25</u>
лл				
JLJ	Bank	0	0	0
JLJ	Bank Def Dism	0 1 0	0 0 5	0 10 19

DATE: 12/12/2023

TIME: 9:25 AM

L	J.	10	)

#### OFFICE OF THE MAGISTRATES

## Full Disposition Count by Magistrate REPORTING PERIOD: FROM 11/01/2023 TO 11/30/2023

PAGE: 2 CMSR413

MagID	Dispose Type	Tax Cert.	Tax Treas.	Total
	Ref. Vacate	0	0	0
	Court Trial	0	0	4
	Other	1	11	19
MAG'S	<b>FOTAL</b>	2	16	<u>52</u>
MK				
	Bank	0	0	1
	Def	0	0	6
	Dism	0	1	7
	Ref. Vacate	0	0	0
	<b>Court Trial</b>	0	0	5
	Other	0	7	7
MAG'S	<u>rotal</u>	0	8	<u>26</u>
PL				
	Bank	0	2	3
	Def	1	3	17
	Dism	0	6	38
	Ref. Vacate	0	0	0
	<b>Court Trial</b>	0	0	6
	Other	0	10	18
MAG'S 7	TOTAL	1	21	<u>82</u>
$\mathbf{GL}$		0		
	Bank	0	1	1
	Def	0	0	5
	Dism	0	4	10
	Ref. Vacate	0	0	0
	Court Trial	0	19	28
MACIET	Other	0	24	
MAG'S T	UIAL	U	24	<u>44</u>

DATE: 12/12/2023

TIME: 9:25 AM

**DATE:** 12/12/2023 **TIME:** 09:25 AM

OFFICE OF THE MAGISTRATES
MAGISTRATE'S MONTHLY REF/REIN CASES
FROM 11/01/2023 TO 11/30/2023

CMSR418

MAGISTRATE		NEW REFERRALS				REINSTA	ATED	
	Tax Treas.	Tax Cert.	Non-Tax	Total	Tax Treas.	Tax Cert.	Non-Tax	Total
AUGUSTYN/KEVIN/C	15	0	18	33	0	0	0	0
BUCHA/STEPHEN/M	11	1	16	28	0	0	1	1
DAY/CHRISTOPHER/	24	0	31	55	0	0	0	0
DYKE/JOHN/T	17	0	27	44	0	0	1	1
GOZELANCZYK/BRIAN/S	19	0	30	49	1	0	1	2
HEGYES/DEAN/K	22	0	25	47	0	0	3	3
JACKSON/AMY/R	12	0	25	37	0	0	2	2
JACKSON/JIM/L	21	0	26	47	0	0	0	0
KLEIN/MONICA/	15	1	24	40	0	0	1	1
LUCAS/PAUL/	18	0	26	44	4	0	2	6
LUNSFORD/GINA/	18	0	17	35	0	1	0	1
TOTAL	192	2	265	459	5	1	11	17
COMBINED TOTAL 476								

**COMBINED TOTAL** 

476

OFFICE OF THE MAGISTRATES MAG MONTHLY HEARING TOTALS Reporting Period: November 2023

IEARING TOTALS PAGE: 1 November 2023 CMSR3146

		Monthly Hearing Total	487	
AUGUSTYN				
Default Hearings	0			
Tax Hearings	0			
Pretrials	44			
TOTAL:	44			
BUCHA				
Default Hearings	0			
Tax Hearings	0			
Pretrials	46			
TOTAL:	46			
DAY				
Default Hearings	0			
Tax Hearings	0			
Pretrials	54			
TOTAL:	54			
DYKE				
Default Hearings	8			
Tax Hearings	24			
Pretrials	22			
8				
TOTAL:	54			
GOZELANCZYK				
Default Hearings	1			
Tax Hearings	0			
Pretrials	70			
TOTAL:	71			
HEGYES				
Default Hearings	0			
Tax Hearings	0			
Pretrials	32			
TOTAL:	32			
JACKSON				
Default Hearings	15			
Tax Hearings	11			
Pretrials	25			
TOTAL:	51			
JACKSON				
Default Hearings	18			
Tax Hearings	8			
Pretrials	14			
TOTAL:	40			
KIEDI				
KLEIN Default Hearings	0			
Tax Hearings	0			
Pretrials	33			
TOTAL:	33			
	33			
LUCAS				
Default Hearings	0			
Tax Hearings	0			

50

Pretrials

DATE: 12/12/2023

TIME: 09:26 AM

**OFFICE OF THE MAGISTRATES** MAG MONTHLY HEARING TOTALS

DATE: 12/12/2023 Reporting Period: November 2023 TIME: 09:26 AM

PAGE: 2 **CMSR3146** 

TOTAL:	50
LUNSFORD	
Default Hearings	0
Tax Hearings	0
Pretrials	12
TOTAL:	12

DATE: 12/12/2023 TIME: 9:26 AM Office of the Magistrates Magistrate's Monthly Case Load MONTH: NOVEMBER 2023 PAGE: 1 CMSR3147

Magistrate Name	Non Tax Total	Tax Cert.	Tax Treas.	Total Tax	<b>Total Cases</b>
AUGUSTYN	90	1	64	65	155
BUCHA	96	1	60	61	157
DAY	122	1	101	102	224
DYKE	114	0	85	85	199
GOZELANCZYK	174	6	113	119	293
HEGYES	173	2	113	115	288
ACKSON	185	1	93	94	279
ACKSON	150	0	97	97	247
LLEIN	162	5	89	94	256
UCAS	169	2	123	125	294
UNSFORD	140	1	90	91	231
Non Ta	x Total: 1575 Cert.Ta	x Total: 20 Tax Tr	eas. Total: 1028 Tot	tal Tax: 1048 Tota	al Cases: 2623

#### Report CMSR1062 - Judicial Foreclosure Statistics by Judge

Report CMSR1062 provides a list of judicial foreclosure case activity for each Judge. The report identifies how many cases were pending at the beginning of the period. The new cases filed and cases that were transferred in or reactivated are added to the number pending at the beginning of the period. It then shows the type and number of terminations for the period. The total terminations are subtracted from the total pending which provides the pending at the end of the period.

**DATE:** 12/12/2023 TIME: 09:20 AM Foreclosure Statistics by Judge Reporting Period: November 2023

PAGE: 1 CMSR1062

Judge								
AMBROSE, DICK Pending at Beg of Period		New Cases Filed	Cases Tra	rated	Total 1			
Terminations Bankruptcy 0	Default 0	RefVacated 0	Court Trial	Dismiss 0	Other 0	Total 0		
				Total Pending at I	End of Period	1		
BELL, RICHARD A Pending at Beg of Period 74		New Cases Filed	Cases Tra	nsferred In / Reactiv	ated	Total 90		
Terminations Bankruptcy 3	Default 2	RefVacated 0	Court Trial 0	Dismiss 4	Other 10	Total 19		
				Total Pending at I	End of Period	71		
CALABRESE, DEENA R Pending at Beg of Period 89		New Cases Filed 17				Total 108		
Terminations Bankruptcy 0	Default 2	RefVacated 0	Court Trial	Dismiss 0	Other 2	Total 4		
				Total Pending at E	and of Period	104		
CLANCY, MAUREEN Pending at Beg of Period 74		New Cases Filed	Cases Trai	nsferred In / Reactiv	ated	Total 90		
Terminations Bankruptcy 0	Default 2	RefVacated 0	Court Trial 0	Dismiss 3	Other 13	Total 18		
				Total Pending at E	and of Period	72		
COLLIER-WILLIAMS, CASSANDRA Pending at Beg of Period 58		New Cases Filed	Cases Tran	nsferred In / Reactive	ated	Total 70		
Terminations Bankruptcy 0	Default 1	RefVacated 0	Court Trial	Dismiss 4	Other 2	Total 7		
				Total Pending at E	nd of Period	63		
CORRIGAN, PETER J Pending at Beg of Period 49		New Cases Filed 7	Cases Tran	nsferred In / Reactiva	nted	Total 57		
Terminations Bankruptcy 0	Default 0	RefVacated 0	Court Trial 0	Dismiss 5	Other 3	Total 8		
				Total Pending at E	nd of Period	49		
FUERST, NANCY A Pending at Beg of Period 72		New Cases Filed	Cases Tran	Cases Transferred In / Reactivated				
Terminations Bankruptcy 0	Default 3	RefVacated 0	Court Trial	Dismiss 6	Other 8	Total 17		
				Total Pending at E	nd of Period	65		

GALL, STEVEN E

DATE: 12/12/2023 TIME: 09:20 AM Foreclosure Statistics by Judge Reporting Period: November 2023

PAGE: 2 CMSR1062

Judge							
Pending	g at Beg of Period 74		New Cases Filed 8	Cases Tra	unsferred In / Reactiv	vated	Total 82
Terminations	Bankruptcy 0	Default 1	RefVacated 0	Court Trial	Dismiss 6	Other 4	Total 11
					Total Pending at	End of Period	71
	E L g at Beg of Period 59		New Cases Filed	Cases Tra	nsferred In / Reactiv	vated	Total 73
Terminations	Bankruptcy 0	Default 2	RefVacated 0	Court Trial 0	Dismiss 5	Other 7	Total 14
					Total Pending at 1	End of Period	59
GALLAGHER, KELLY ANN Pending at Beg of Period 96 Terminations			New Cases Filed Cases Transferred In / Reactivated 12 1				Total 109
Terminations	Bankruptcy 0	Default 10	RefVacated 0	Court Trial 0	Dismiss 4	Other 3	Total 17
					Total Pending at I	End of Period	92
GALLAGHER, SHANNON M Pending at Beg of Period 74			New Cases Filed 17	Cases Tran	ated	Total 93	
Terminations	Bankruptcy 0	Default 1	RefVacated 0	Court Trial 0	Dismiss 7	Other 3	Total 11
					Total Pending at E	End of Period	82
	at Beg of Period		New Cases Filed 8	Cases Tran	Total 89		
Terminations	Bankruptcy 0	Default 4	RefVacated 0	Court Trial 0	Dismiss 2	Other 9	Total 15
					Total Pending at E	nd of Period	74
	at Beg of Period 82	1	New Cases Filed 10	Cases Tran	nsferred In / Reactive	ated	Total 92
Terminations	Bankruptcy 0	Default 2	RefVacated 0	Court Trial 0	Dismiss 5	Other 2	Total 9
					Total Pending at E	nd of Period	83
	at Beg of Period 81	]	New Cases Filed 10	Cases Tran	asferred In / Reactive	nted	Total 94
Terminations	Bankruptcy 0	Default 0	RefVacated 0	Court Trial 0	Dismiss 4	Other 4	Total 8
					Total Pending at E	nd of Period	86

DATE: 12/12/2023 TIME: 09:20 AM Foreclosure Statistics by Judge Reporting Period: November 2023

PAGE: 3 CMSR1062

Judge						
Pending at Beg of Period 71		New Cases Filed 10	Cases Tra	nsferred In / Reactiv	vated	Total 82
Terminations Bankruptcy 0	Default 5	RefVacated 0	Court Trial 0	Dismiss 3	Other 3	Total 11
				Total Pending at	End of Period	71
MATIA, DAVID T Pending at Beg of Period 68		New Cases Filed	Cases Tra	nsferred In / Reactiv	vated	Total 82
Terminations Bankruptcy 0	Default 2	RefVacated 0	Court Trial 0	Dismiss 3	Other 4	Total 9
		4		Total Pending at I	End of Period	73
MCCORMICK, TIMOTHY Pending at Beg of Period 75 Terminations		New Cases Filed	Cases Trai	nsferred In / Reactiv 0	rated	Total 86
Bankruptcy 0	Default 4	RefVacated 0	Court Trial 0	Dismiss 1	Other 6	Total 11
				Total Pending at I	End of Period	75
MCDONNELL, NANCY R Pending at Beg of Period 4		New Cases Filed 0	Cases Trai	nsferred In / Reactiv 0	ated	Total 4
Terminations Bankruptcy 0	Default 0	RefVacated 0	Court Trial 0	Dismiss 0	Other 0	Total 0
				Total Pending at F	End of Period	4
MCGINTY, WILLIAM T Pending at Beg of Period 81		New Cases Filed	Cases Tran	Cases Transferred In / Reactivated		
Terminations Bankruptcy 1	Default 1	RefVacated 0	Court Trial	Dismiss 5	Other 8	Total 15
				Total Pending at E	End of Period	77
MIDAY, SHERRIE Pending at Beg of Period 68		New Cases Filed	Cases Tran	nsferred In / Reactive 2	ated	Total 88
Terminations Bankruptcy 0	Default 3	RefVacated 0	Court Trial	Dismiss 4	Other 1	Total 8
				Total Pending at E	and of Period	80
MOONEY, BRIAN Pending at Beg of Period 104		New Cases Filed 8	Cases Tran	nsferred In / Reactive 2	ated	Total 114
Terminations Bankruptcy 1	Default 6	RefVacated 0	Court Trial	Dismiss 15	Other 6	Total 28
				Total Pending at E	and of Period	86

O'DONNELL, JENNIFER

DATE: 12/12/2023 TIME: 09:20 AM Foreclosure Statistics by Judge Reporting Period: November 2023

PAGE: 4 CMSR1062

Judge								
Pending at Beg of l	Period 67		New Cases Filed 10	Cases Tra	nsferred In / Reactiv 1	rated	Total 78	
Terminations Bankı	ruptcy 0	Default 1	RefVacated 0	Court Trial 0	Dismiss 4	Other 5	Total 10	
					Total Pending at I	End of Period	68	
O'DONNELL, JOHN P Pending at Beg of I	Period 66		New Cases Filed 9	Cases Tra	nsferred In / Reactiv 0	ated	Total 75	
Terminations Bankr	ruptcy 3	Default 5	RefVacated 0	Court Trial 0	Dismiss 2	Other 3	Total 13	
					Total Pending at E	and of Period	62	
RUSSO, JOHN J Pending at Beg of F Terminations	Period 60		New Cases Filed 13	Cases Trai	Cases Transferred In / Reactivated 0			
Bankr	uptcy 0	Default 2	RefVacated 0	Court Trial 0	Dismiss 5	Other 2	Total 9	
					Total Pending at E	and of Period	64	
RUSSO, MICHAEL J Pending at Beg of F	eriod 66		New Cases Filed 8	Cases Tran	nsferred In / Reactive	ated	Total 74	
Terminations Bankr	uptcy 0	Default 1	RefVacated 0	Court Trial	Dismiss 1	Other 2	Total 4	
					Total Pending at E	nd of Period	70	
RUSSO, NANCY MARGARET Pending at Beg of P	eriod 66		New Cases Filed	Cases Transferred In / Reactivated 0			Total 79	
Terminations Bankr	uptcy 0	Default 3	RefVacated 0	Court Trial	Dismiss 7	Other	Total 11	
					Total Pending at E	nd of Period	68	
SAFFOLD, JEFFREY P Pending at Beg of P	eriod 68	ı	New Cases Filed 14	Cases Tran	sferred In / Reactive	uted	Total 82	
Terminations Bankry	uptcy 0	Default 1	RefVacated 0	Court Trial	Dismiss 9	Other 5	Total 15	
					Total Pending at E	nd of Period	67	
SAFFOLD, SHIRLEY STRICKLAN Pending at Beg of P			New Cases Filed	Cases Tran	sferred In / Reactiva 2	ted	Total 89	
Terminations Bankru	iptcy	Default 2	RefVacated 0	Court Trial	Dismiss 0	Other 6	Total 9	
					Total Pending at En	nd of Period	80	

DATE: 12/12/2023 TIME: 09:20 AM Foreclosure Statistics by Judge Reporting Period: November 2023

PAGE: 5 CMSR1062

Judge							
	at Beg of Period 86		New Cases Filed 11	Cases Tra	nsferred In / Reactiv 0	vated	Total 97
Terminations	Bankruptcy 0	Default 6	RefVacated 0	Court Trial 0	Dismiss 4	Other 7	Total 17
					Total Pending at I	End of Period	80
SHAUGHNESSY, MICH Pending :	AEL P at Beg of Period 69	1	New Cases Filed 14	Cases Tra	nsferred In / Reactiv	vated	Total 85
Terminations	Bankruptcy 0	Default 6	RefVacated 0	Court Trial	Dismiss 3	Other 4	Total 13
					Total Pending at I	End of Period	72
	J at Beg of Period 39	1	New Cases Filed 6	Cases Trai	rated	Total 45	
Terminations	Bankruptcy 1	Default 2	RefVacated 0	Court Trial 0	Dismiss 1	Other 5	Total 9
					Total Pending at F	End of Period	36
SUTULA, JOHN D Pending at Beg of Period 86		1	New Cases Filed	Cases Tran	ated	Total 98	
Terminations Bankruptcy 0		Default 1	RefVacated 0	Court Trial 0	Dismiss 5	Other 8	Total 14
					Total Pending at E	End of Period	84
	NN at Beg of Period 57	1	New Cases Filed	Cases Trar	Total 68		
Terminations	Bankruptcy 0	Default 0	RefVacated 0	Court Trial	Dismiss 3	Other 2	Total 5
					Total Pending at E	and of Period	63
	t Beg of Period 64	Ν	New Cases Filed	Cases Tran	sferred In / Reactive	ated	Total 74
Terminations	Bankruptcy 0	Default 1	RefVacated 0	Court Trial	Dismiss 2	Other 6	Total 9
					Total Pending at E	and of Period	65
	t Beg of Period 82	Ν	Jew Cases Filed	Cases Tran	sferred In / Reactiva	ated	Total 96
Terminations	Bankruptcy 0	Default 1	RefVacated 0	Court Trial 0	Dismiss 3	Other 6	Total 10
					Total Pending at E	nd of Period	86

VODREY, WILLIAM F. B.

DATE: 12/12/2023 TIME: 09:20 AM Foreclosure Statistics by Judge

Reporting Period: November 2023

PAGE: 6 CMSR1062

ludge									
Pending at Beg of Period 91 Terminations		N	New Cases Filed	Cases Tran	Cases Transferred In / Reactivated 0				
Terminations	Bankruptcy 0	Default 5	RefVacated 0	Court Trial 0	Dismiss 6	Other 4	Total 15		
					Total Pending at E	85			

# Monthly Summary

## MONTHLY SUMMARY November 2023

TRIALS

		40	SSIGNI	ED		JUI		ALS CO	OUR	r	į i		PEND	INC		
NAME	PEND	CV	CR	TOT	CV	CR	TOT	CV		TOT	DISP	CV	FR	CR	TOT	+
Richard A. Bell	326	52	24	76	0	0	0	0	1	1	88	177	70	67	314	+ 12
Deena R. Calabrese	405	51	23	74	0	0	0	0	1	1	53	209	104	113	426	- 21
Maureen Clancy	386	47	35	82	0	0	0	1	0	1	96	195	72	105	372	+ 14
Cassandra Collier-Willia	503	51	30	81	0	2	2	0	1	1	102	267	62	153	482	+ 21
Peter J. Corrigan	493	47	24	71	0	2	2	0	0	0	61	299	48	156	503	- 10
Nancy A. Fuerst	369	49	39	88	0	0	0	0	0	0	96	204	65	92	361	+ 8
Steven E. Gall	458	47	30	77	0	0	0	0	1	1	83	238	70	144	452	+ 6
Hollie L. Gallagher	361	44	23	67	0	1	1	0	0	0	64	216	59	89	364	- 3
Kelly A. Gallagher	454	47	39	86	0	0	0	0	0	0	80	265	90	105	460	- 6
Shannon M. Gallagher	350	47	32	79	0	2	2	0	1	1	68	200	82	79	361	- 11
Daniel Gaul	477	48	44	92	0	0	0	0	0	0	64	249	74	182	505	- 28
Emily Hagan	398	50	35	85	1	1	2	0	1	1 .	78	207	83	115	405	- 7
Kevin J. Kelley	497	51	29	80	0	1	1	0	2	2	90	230	85	172	487	+ 10
Ashley Kilbane	415	51	33	84	0	0	0	0	0	0	69	234	70	126	430	- 15
David T. Matia	412	47	22	69	0	0	0	0	0	0	80	238	73	90	401	+ 11
Timothy McCormick	392	47	26	73	0	1	1	0	0	0	68	242	75	80	397	- 5
William T. McGinty	454	46	38	84	0	1	1	0	1	1	65	261	76	136	473	- 19
Sherrie Miday	408	45	29	74	0	0	0	0	0	0	67	229	79	107	415	- 7
Brian Mooney	493	48	32	80	0	0	0	0	0	0	120	218	86	149	453	+ 40
Jennifer O'Donnell	486	47	29	76	0	0	0	0	0	0	83	220	67	192	479	+ 7
John P. O'Donnell	445	41	35	76	0	1	1	0	1	1	105	234	62	120	416	+ 29
John J. Russo	374	47	24	71	0	1	1	0	0	0	69	220	63	93	376	- 2
Michael J. Russo	441	52	27	79	0	0	0	0	0	0	72	256	70	122	448	- 7
Nancy Margaret Russo	237	50	28	78	0	0	0	0	0	0	72	113	68	62	243	- 6
Jeffrey P. Saffold	500	45	32	77	0	0	0	0	1	1	72	304	65	136	505	- 5
Shirley Strickland Saffold	374	52	22	74	0	0	0	0	1	1	59	205	80	104	389	- 15
Andrew J. Santoli	431	47	29	76	0	0	0	0	0	0	72	257	80	98	435	- 4
Michael P. Shaughnessy	346	52	27	79	0	0	0	0	1	1	68	185	71	101	357	- 11
Brendan J. Sheehan	152	24	19	43	0	0	0	0	0	0	32	100	36	27	163	- 11
John D. Sutula	601	46	28	74	1	1	2	0	1	1	86	286	83	220	589	+ 12
Kathleen Ann Sutula	503	48	34	82	0	0	0	0	0	0	66	247	62	210	519	- 16
Joan Synenberg	431	48	38	86	0	0	0	0	0	0	83	250	64	120	434	- 3
Deborah M. Turner	469	48	34	82	1	0	1	0	0	0	76	244	86	145	475	- 6
William F.B. Vodrey	504	49	25	74	0	0	0	0	0	0	82	241	84	171	496	+ 8
TOTALS	14345	1611	1018	2629	3	14	17	1	14	15	2589	7740	2464	4181	14385	- 40

## Year to Date Summary

# **SUMMARY FOR THE COURT January - November 2023**

7	$\boldsymbol{n}$	W 4	-	67
1		. 4		
	/ N. /			

		AS	SSIGN	ED		JU	RY	C	OUR'	T			PEND	ING		+
NAME	<b>PEND</b>	CV	CR	TOT	CV	CR	TOT	CV	CR	TOT	DISP	CV	FR	CR	TOT	-
Richard A. Bell	388	542	333	875	1	11	12	5	1	6	949	177	70	67	314	+ 74
Deena R. Calabrese	451	535	361	896	0	3	3	0	1	1	921	209	104	113	426	+ 25
Maureen Clancy	373	532	374	906	5	13	18	3	2	5	907	195	72	105	372	+ 1
Cassandra Collier-Willia	511	514	409	923	0	6	6	1	5	6	952	267	62	153	482	+ 29
Peter J. Corrigan	489	497	321	818	1	9	10	2	0	2	804	299	48	156	503	- 14
Nancy A. Fuerst	409	556	353	909	3	6	9	3	2	5	957	204	65	92	361	+ 48
Steven E. Gall	488	526	399	925	0	11	11	3	4	7	961	238	70	144	452	+ 36
Hollie L. Gallagher	387	528	293	821	2	5	7	2	4	6	844	216	59	89	364	+ 23
Kelly A. Gallagher	417	523	350	873	1	8	9	1	3	4	830	265	90	105	460	- 43
Shannon M. Gallagher	435	529	352	881	0	3	3	2	1	3	955	200	82	79	361	+ 74
Daniel Gaul	499	519	408	927	1	6	7	1	1	2	921	249	74	182	505	- 6
Emily Hagan	461	528	383	911	2	6	8	1	3	4	967	207	83	115	405	+ 56
Kevin J. Kelley	525	539	361	900	0	10	10	0	4	4	938	230	85	172	487	+ 38
Ashley Kilbane	438	543	350	893	0	5	5	1	1	2	901	234	70	126	430	+ 8
David T. Matia	422	524	326	850	1	3	4	1	1	2	871	238	73	90	401	+ 21
Timothy McCormick	403	529	331	860	2	5	7	4	4	8	866	242	75	80	397	+ 6
William T. McGinty	472	517	378	895	2	7	9	0	8	8	894	261	76	136	473	- 1
Sherrie Miday	501	527	323	850	0	3	3	2	2	4	936	229	79	107	415	+ 86
Brian Mooney	405	542	363	905	1	6	7	2	3	5	857	218	86	149	453	- 48
Jennifer O'Donnell	494	532	356	888	0	4	4	2	0	2	903	220	67	192	479	+ 15
John P. O'Donnell	372	487	356	843	3	8	11	2	7	9	799	234	62	120	416	- 44
John J. Russo	356	525	337	862	2	4	6	2	0	2	842	220	63	93	376	- 20
Michael J. Russo	390	508	290	798	1	6	7	2	1	3	740	256	70	122	448	- 58
Nancy Margaret Russo	253	560	288	848	0	2	2	2	3	5	858	113	68	62	243	+ 10
Jeffrey P. Saffold	568	527	396	923	0	3	3	0	10	10	986	304	65	136	505	+ 63
Shirley Strickland Saffold	525	551	332	883	0	14	14	2	1	3	1019	205	80	104	389	+ 136
Andrew J. Santoli	443	520	343	863	1	7	8	1	2	3	871	257	80	98	435	+ 8
Michael P. Shaughnessy	373	535	355	890	2	5	7	3	4	7	906	185	71	101	357	+ 16
Brendan J. Sheehan	149	268	124	392	0	1	1	3	2	5	378	100	36	27	163	- 14
John D. Sutula	744	533	417	950	3	7	10	4	4	8	1105	286	83	220	589	+ 155
Kathleen Ann Sutula	525	540	378	918	0	8	8	3	1	4	924	247	62	210	519	+ 6
Joan Synenberg	564	586	391	977	0	4	4	5	4	9	1107	250	64	120	434	+ 130
Deborah M. Turner	534	566	361	927	5	8	13	8	2	10	986	244	86	145	475	+ 59
William F.B. Vodrey	571	531	366	897	1	7	8	2	1	3	972	241	84	171	496	+ 75
TOTALS	15335	17819	11858	29677	40	214	254	75	92	167	30627	7740	2464	4181	14385	+ 950

# Corrections/Adjustments