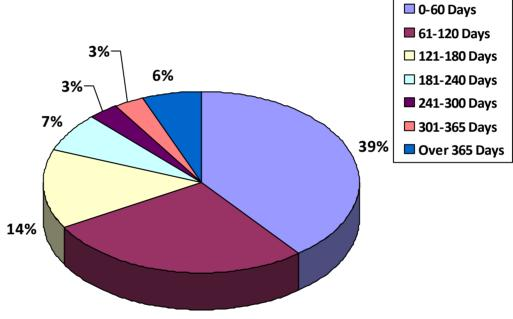


Age of Active Pending Caseloads

As of 1/29/2024 1:15:39 PM

For this measure only active pending cases are included in the analysis. An active pending case is one that is currently moving through the system toward final disposition and is not currently experiencing a period of inactivity such as bankruptcy proceedings on civil cases or where a defendant is unavailable for trial or sentencing on criminal cases due to capias or mental health treatment. For cases that have experienced a period of inactivity, the number of inactive days is removed from the age of the case. Additionally, cases that have been placed into programs such as diversion or treatment in lieu of conviction have been removed from the analysis. In the following chart, the total cumulative percentage may not always equal 100% due to rounding.

The Ohio Supreme Court time standard for criminal cases: 100% of all criminal cases disposed within 180 days from judge assignment



Criminal Pending Caseload

27%

Criminal Pending Caseload

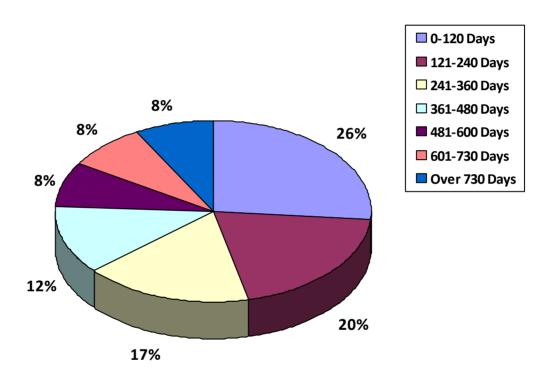
	Number of		Cumulative
Age (days)	Cases	Percent	Percent
0-60 Days	1713	39%	39%
61-120 Days	1196	27%	66%
121-180 Days	633	14%	80%
181-240 Days	302	7%	87%
241-300 Days	152	3%	90%
301-365 Days	125	3%	93%
Over 365 Days	266	6%	99%
Total	4390		



Age of Active Pending Caseloads Prof Torts As of 1/29/2024 1:15:28 PM

For this measure only active pending cases are included in the analysis. An active pending case is one that is currently moving through the system toward final disposition and is not currently experiencing a period of inactivity such as an interlocutory appeal or bankruptcy stay. For cases that have experienced a period of inactivity, the number of inactive days is removed from the age of the case. The age of an active case is measured as the number of days from filing until the time of measurement.

The Ohio Supreme Court time standard for the case type Professional Tort: 100% of all Professional Tort Cases disposed within 24 months from filing.



Prof Torts

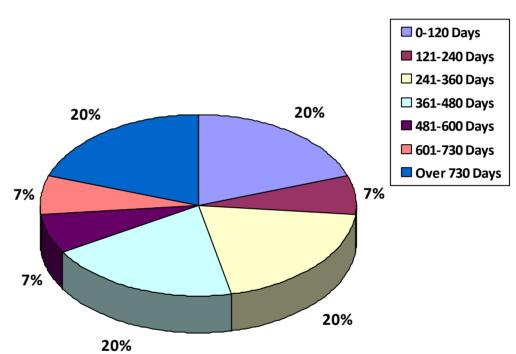
	Number of		Cumulative
Age (days)	Cases	Percent	Percent
0-120 Days	91	26%	26%
121-240 Days	70	20%	46%
241-360 Days	60	17%	63%
361-480 Days	41	12%	75%
481-600 Days	28	8%	83%
601-730 Days	29	8%	91%
Over 730 Days	27	8%	99%
Total	346		



Age of Active Pending Caseloads Prod Liab As of 1/29/2024 1:15:28 PM

For this measure only active pending cases are included in the analysis. An active pending case is one that is currently moving through the system toward final disposition and is not currently experiencing a period of inactivity such as an interlocutory appeal or bankruptcy stay. For cases that have experienced a period of inactivity, the number of inactive days is removed from the age of the case. The age of an active case is measured as the number of days from filing until the time of measurement.

The Ohio Supreme Court time standard for the case type Product Liability: 100% of all Product Liability Cases disposed within 24 months from filing.



Prod Liab

	Number of		Cumulative
Age (days)	Cases	Percent	Percent
0-120 Days	3	20%	20%
121-240 Days	1	7%	27%
241-360 Days	3	20%	47%
361-480 Days	3	20%	67%
481-600 Days	1	7%	74%
601-730 Days	1	7%	81%
Over 730 Days	3	20%	101%
Total	15		

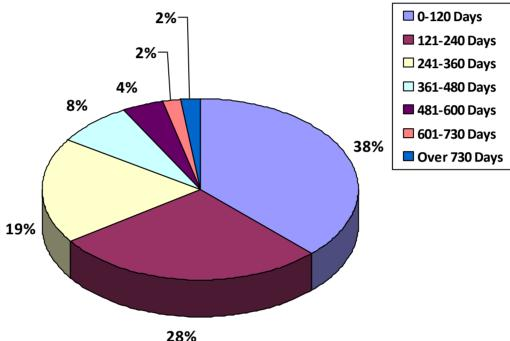


Age of Active Pending Caseloads Other Torts

As of 1/29/2024 1:15:28 PM

For this measure only active pending cases are included in the analysis. An active pending case is one that is currently moving through the system toward final disposition and is not currently experiencing a period of inactivity such as an interlocutory appeal or bankruptcy stay. For cases that have experienced a period of inactivity, the number of inactive days is removed from the age of the case. The age of an active case is measured as the number of days from filing until the time of measurement.

The Ohio Supreme Court time standard for the case type Other Torts: 100% of all Other Tort Cases disposed within 24 months from filing.



Other Torts

Age (days)	Number of Cases	Percent	Cumulative Percent
0-120 Days	841	38%	38%
121-240 Days	612	28%	66%
241-360 Days	421	19%	85%
361-480 Days	166	8%	93%
481-600 Days	79	4%	97%
601-730 Days	43	2%	99%
Over 730 Days	50	2%	101%
Total	2212		

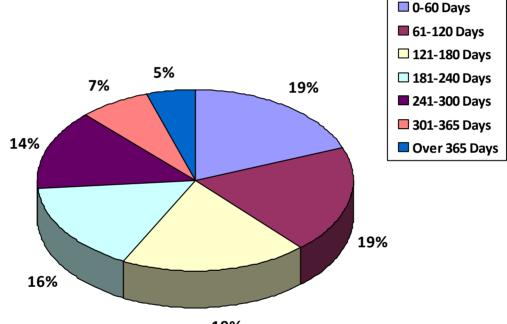


Age of Active Pending Caseloads Workers Compensation

As of 1/29/2024 1:15:28 PM

For this measure only active pending cases are included in the analysis. An active pending case is one that is currently moving through the system toward final disposition and is not currently experiencing a period of inactivity such as an interlocutory appeal or bankruptcy stay. For cases that have experienced a period of inactivity, the number of inactive days is removed from the age of the case. The age of an active case is measured as the number of days from filing until the time of measurement.

The Ohio Supreme Court time standard for case Workers Compensation Cases: 100% of all Workers Compensation Cases disposed within 12 months from filing.



Workers Compensation

19%

	Number of		Cumulative	
Age (days)	Cases	Percent	Percent	
0-60 Days	223	19%	19%	
61-120 Days	227	19%	38%	
121-180 Days	227	19%	57%	
181-240 Days	187	16%	73%	
241-300 Days	163	14%	87%	
301-365 Days	86	7%	94%	
Over 365 Days	61	5%	99%	
Total	1174			

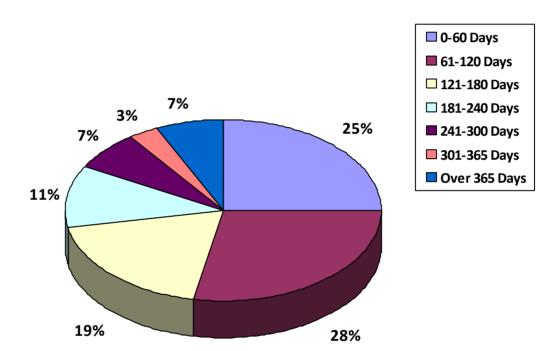


Age of Active Pending Caseloads Foreclosures

As of 1/29/2024 1:15:28 PM

For this measure only active pending cases are included in the analysis. An active pending case is one that is currently moving through the system toward final disposition and is not currently experiencing a period of inactivity such as an interlocutory appeal or bankruptcy stay. For cases that have experienced a period of inactivity, the number of inactive days is removed from the age of the case. The age of an active case is measured as the number of days from filing until the time of measurement.

The Ohio Supreme Court time standard for case type Foreclosures: 100% of all Foreclosures disposed within 12 months from filing.



Foreclosures

	Number of		Cumulative
Age (days)	Cases	Percent	Percent
0-60 Days	594	25%	25%
61-120 Days	652	28%	53%
121-180 Days	457	19%	72%
181-240 Days	257	11%	83%
241-300 Days	171	7%	90%
301-365 Days	81	3%	93%
Over 365 Days	157	7%	100%
Total	2369		

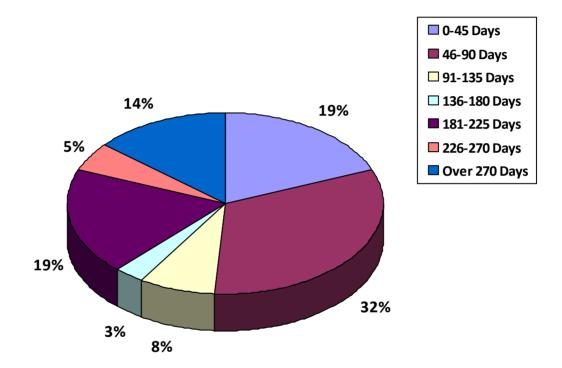


Age of Active Pending Caseloads Administrative Appeals

As of 1/29/2024 1:15:28 PM

For this measure only active pending cases are included in the analysis. An active pending case is one that is currently moving through the system toward final disposition and is not currently experiencing a period of inactivity such as an interlocutory appeal or bankruptcy stay. For cases that have experienced a period of inactivity, the number of inactive days is removed from the age of the case. The age of an active case is measured as the number of days from filing until the time of measurement.

The Ohio Supreme Court time standard for case type Administrative Appeals: 100% of all Administrative Appeal Cases disposed within 9 months from filing.



Administrative Appeals

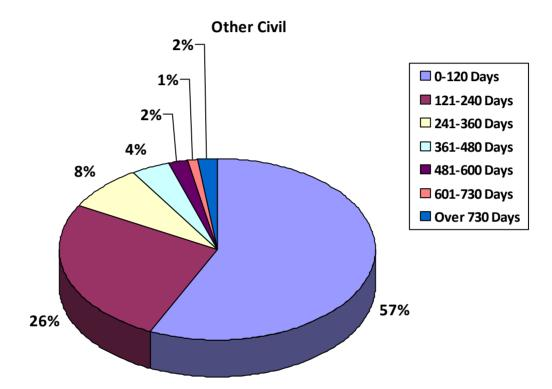
	Number of		Cumulative	
Age (days)	Cases	Percent	Percent	
0-45 Days	7	19%	19%	
46-90 Days	12	32%	51%	
91-135 Days	3	8%	59%	
136-180 Days	1	3%	62%	
181-225 Days	7	19%	81%	
226-270 Days	2	5%	86%	
Over 270 Days	5	14%	100%	
Total	37			



Age of Active Pending Caseloads Other Civil As of 1/29/2024 1:15:28 PM

For this measure only active pending cases are included in the analysis. An active pending case is one that is currently moving through the system toward final disposition and is not currently experiencing a period of inactivity such as an interlocutory appeal or bankruptcy stay. For cases that have experienced a period of inactivity, the number of inactive days is removed from the age of the case. The age of an active case is measured as the number of days from filing until the time of measurement.

The Ohio Supreme Court time standard for the case type Other Civil: 100% of all Other Civil Cases disposed within 24 months from filing.



	Number of		Cumulative
Age (days)	Cases	Percent	Percent
0-120 Days	2273	57%	57%
121-240 Days	1020	26%	83%
241-360 Days	320	8%	91%
361-480 Days	147	4%	95%
481-600 Days	79	2%	97%
601-730 Days	43	1%	98%
Over 730 Days	88	2%	100%
Total	3970		