

Statistics Report December 2023

Brendan J. Sheehan Administrative and Presiding Judge

TABLE OF CONTENTS

Criminal Statistics

Newly Filed, Re-Activated and Transferred in Cases	4
Yearly Criminal Terminations	5
Pending Criminal Cases End of Period	
Clearance Rate	7
Arrest to Disposition Timeline	8
Average Arrest to Disposition Timeline (Jail Cases)	9
Average Arrest to Disposition Timeline (Non-Jail Cases)	10
Average Arrest to Disposition Timeline (Jail and Non-Jail Cases)	11
Yearly Average Arrest to Disposition Timeline	
Indictments and Informations Filed With the Clerk of Courts	13
Bail Case Arraignment Activity	14
Overall Arraignment Statistics	15
Foreclosure Statistics	
Total Pending Judicial Foreclosure Cases Referred to Magistrates	17
Total Pending Tax Lien & Certificate Cases Referred to Magistrates	18
Percentage of Pending Judicial Foreclosure Cases By Filing Year	19
Judicial Foreclosure Clearance Rate Year 2023	20
Avg. Number of Days to Disp. (Excl. Bank. Stays & Tax Lien & Tax Cert.)	21
Avg. Number of Days to Disp. (Excl. Bank. Stays & Incl. Tax Lien & Tax Cert.)	22
Total New Judicial Foreclosure Filings	23
New Marsh of Lien/Quiet Title/Partition Case Filings for Years 2011 – 2023 YTD	24
New Marsh of Lien/Quiet Title/Partition Case Filings by month for 2023 YTD	24
New Tax Lien & Certificate Filings for Years 2011 – 2023 YTD	25
New Tax Lien & Certificate Filings by Month for Year 2023 YTD	25
Total New Judicial Foreclosure Filings Years 2011 – 2023 YTD	26
Total New Judicial Foreclosure Filings by Month for Year 2023 YTD	26
Magistrate's Monthly Reports	27
Report CMSR1062 - Judicial Foreclosure Statistics by Judge	35
Monthly Summary	41
Year to Date Summary	
Corrections/Adjustments	45

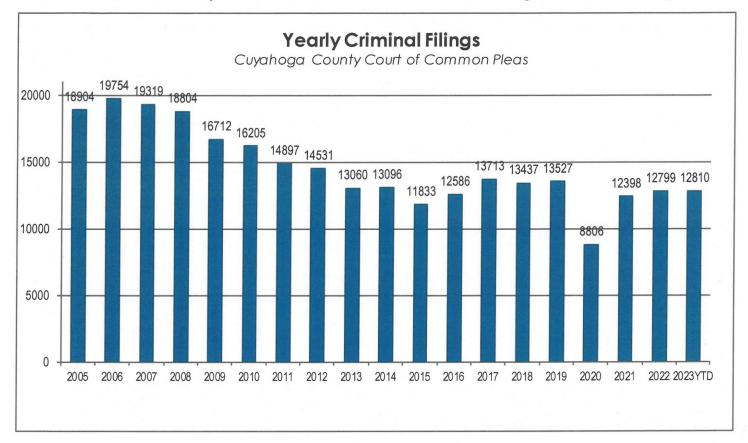


Criminal Case Statistics



Newly Filed, Re-Activated and Transferred in Cases

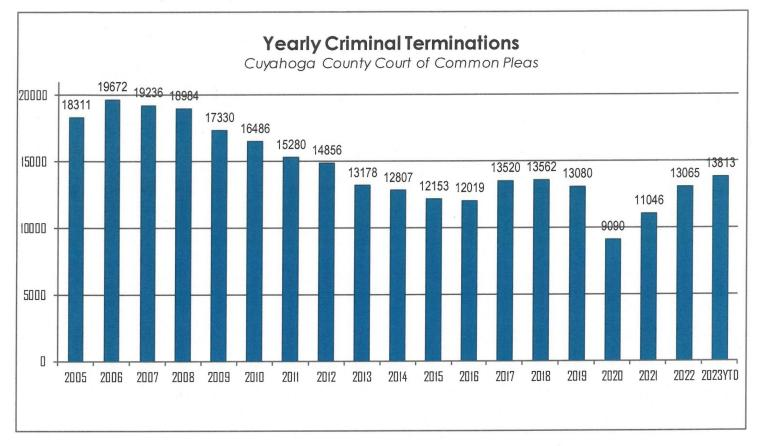
The following chart is a representation of all filed cases in Cuyahoga County Court of Common Pleas from 2005 – December 2023. Newly filed cases are defined as having been arraigned and assigned to a Judge. Re-activated cases are defined as cases where a defendant was unavailable for trial and has now become ready to proceed. Transferred cases are defined as cases moved from one judge's docket to another. This could be due to re-assignment to a Mental Health Judge or after additional information indicates that by Court rule, the case should have been assigned to another Judge.





Yearly Criminal Terminations

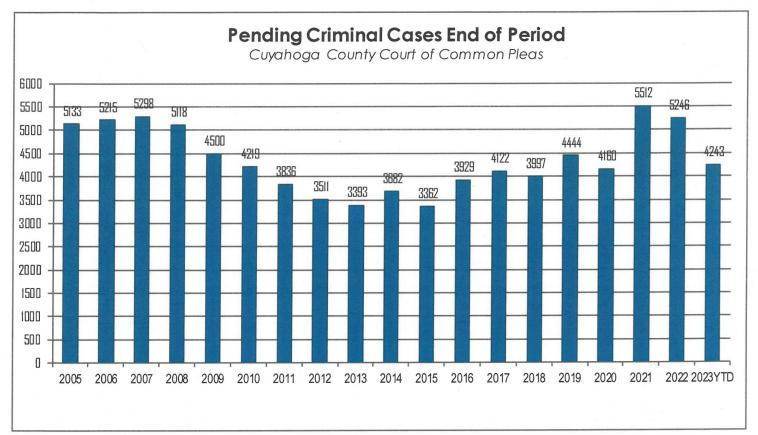
The following chart represents cases that have been terminated by the court from 2005 – December 2023. These cases have been terminated either by trial; plea, dismissal or a defendant is unavailable for trial or sentencing.





Pending Criminal Cases End of Period

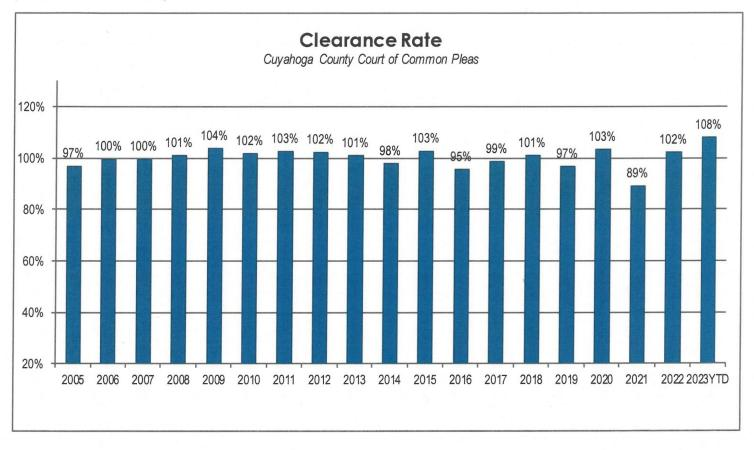
The following chart represents the total number of cases pending at the end of the reporting period from 2005 – December 2023. Pending criminal cases at the end of the period is determined by adding the total number of pending cases at the beginning of the reporting period, and all newly filed, re-activated and transferred in cases. The total number of cases terminated in the period is subtracted from the sum total pending at the beginning of the period to give the value pending at the end of the period.





Clearance Rate

The Clearance Rate is the total number of outgoing cases as a percentage of the number of incoming cases. Clearance rate measures whether the court is keeping up with its incoming caseload. If cases are not disposed in a timely manner, a backlog of cases awaiting disposition will grow. A Clearance Rate of 100% indicates that at least as many cases have been filed, reopened, or reactivated in a period have been disposed.





Arrest to Disposition Timeline

Arrest to disposition timeline is a method to measure how felony cases flow through the Cuyahoga County Criminal Justice System. By capturing how long a case takes to move from stage to stage, we can examine where problems may exist and where potential improvements in case processing can be made.

The source data was extracted from the Cuyahoga County Court of Common Pleas Case Management System. The overall population of sample data was based on cases terminated in a given month excluding cases that have gone through diversion programs. A case is defined as a defendant and all charges involved in a single incident. The period for the extracted data is from December 2023.

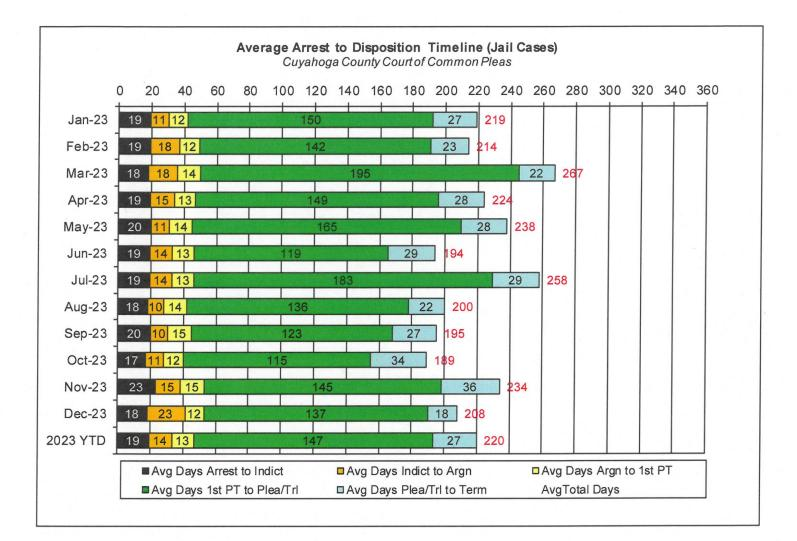
The stages examined were:

Arrest to Indictment Indictment to Arraignment Arraignment to 1st Pre-Trial 1st Pre-Trial to Plea/Trial Plea/Trial to Termination

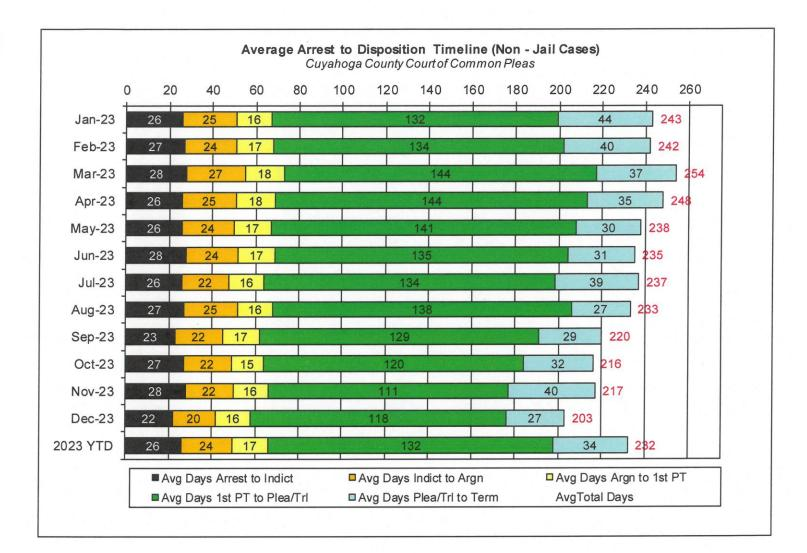
Due to the fact that each case may or may not have all of the stage date elements, a method to arrive at stage averages was applied. For a case to be included in the average for a stage there would need to be both dates for the given stage. A case would be included in the Arrest to Indictment stage if both arrest date and indictment date were available. This method was applied to each of the five stages. Next we calculated the total number of cases that met the date criteria for each of the ranges and also the total number of days between each date. To arrive at an average, the total number of days for each case in each range was calculated and divided by the total number of cases that met the date criteria. If a case had a time period or periods where the defendant was capiased or referred to the Psych Clinic, that amount of time was subtracted from the appropriate range. For re-indicted cases, the original arrest date is used.

The following three charts are for Jail, Non-Jail and combined Jail and Non-Jail cases. Jail and Non-Jail cases are defined by the posting of bond prior to plea or trial.

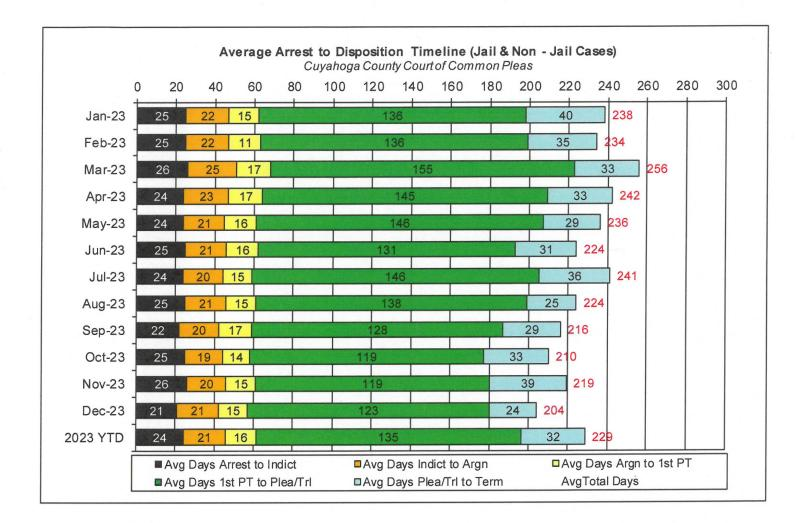
Average Arrest to Disposition Timeline (Jail Cases)



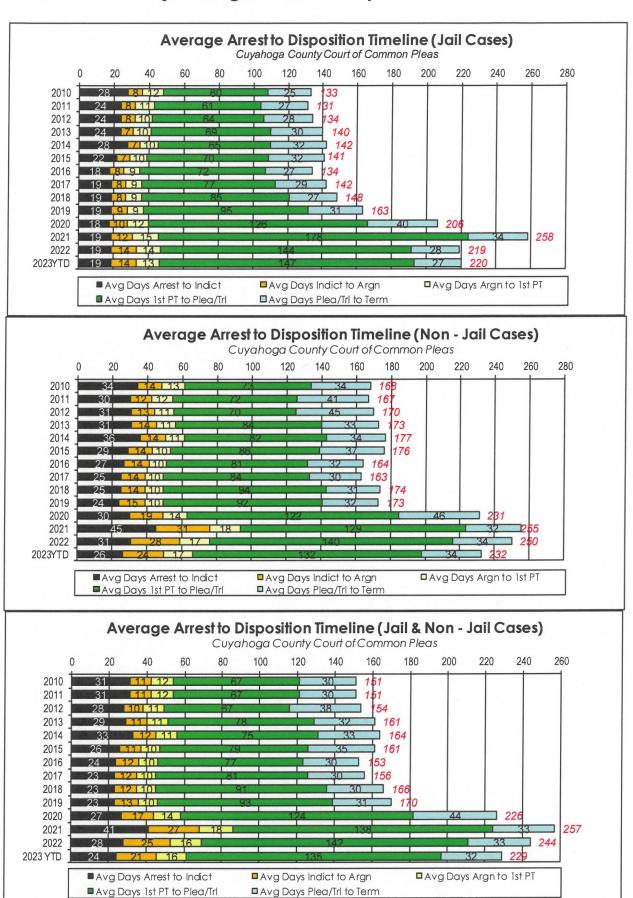
Average Arrest to Disposition Timeline (Non-Jail Cases)



Average Arrest to Disposition Timeline (Jail and Non-Jail Cases)



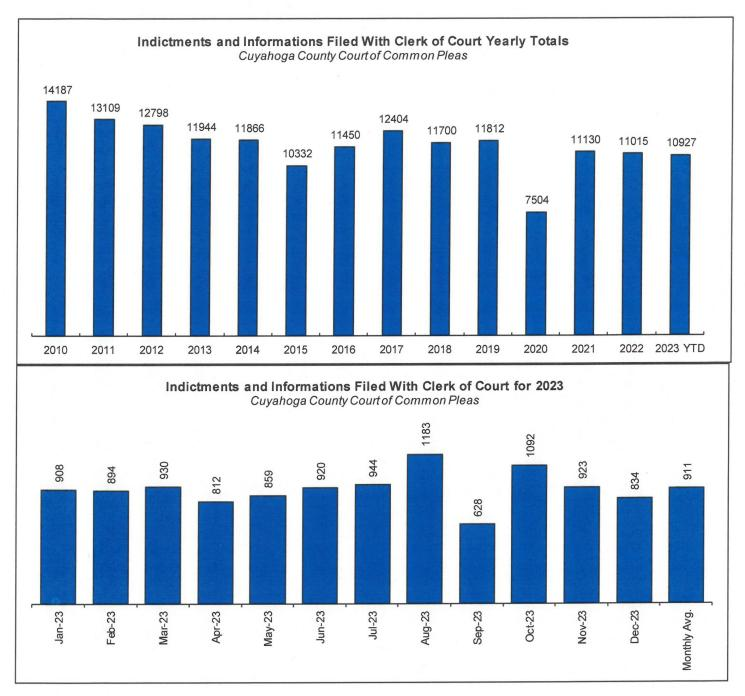




Yearly Average Arrest to Disposition Timeline

Indictments and Informations Filed With the Clerk of Courts

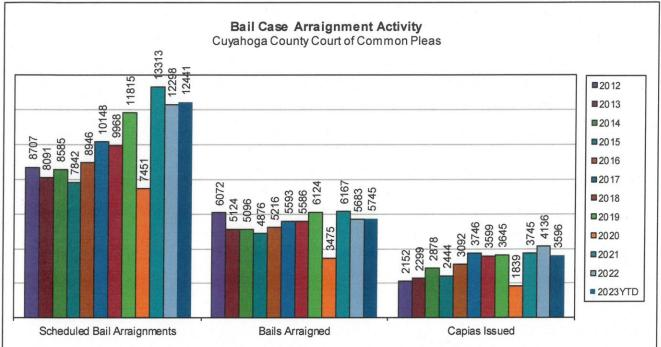
The following charts are reflective of Indictments and Informations filed with the Criminal Clerk of Courts from 2010. The source for this information was the Criminal Clerk's Office.

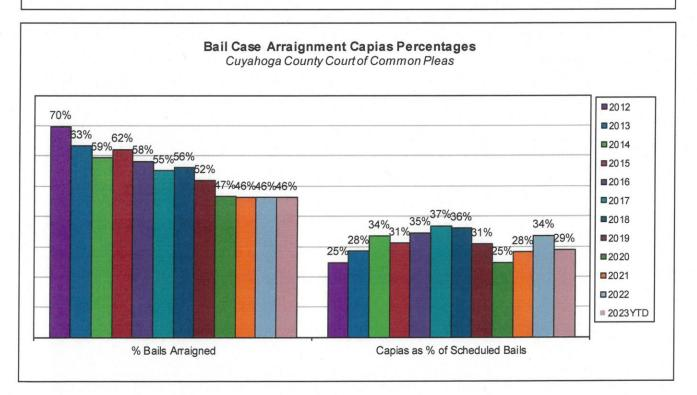




Bail Case Arraignment Activity

The following charts are reflective of arraignment activity where the defendant was not incarcerated at the time of arraignment. The source for this information was the Criminal Records Department.

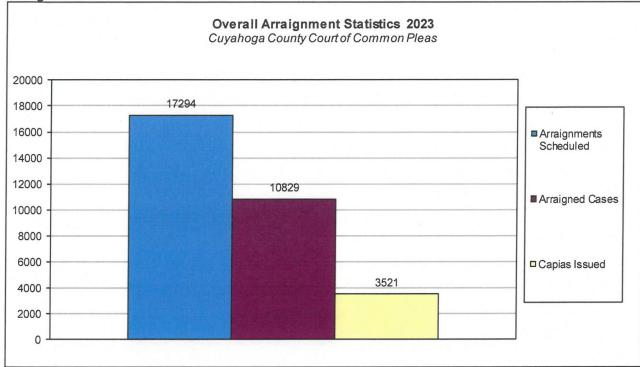


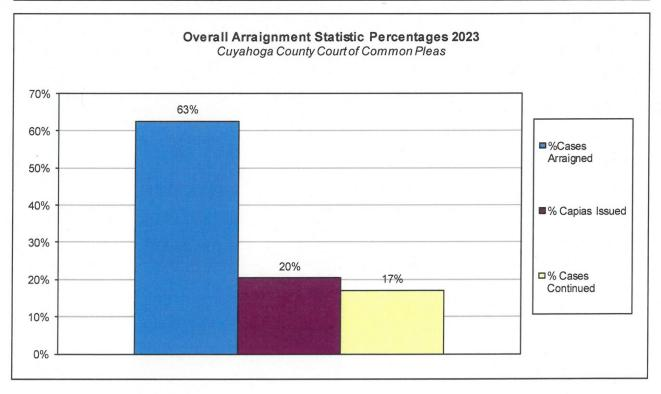




Overall Arraignment Statistics

The arraignment statistics were provided by the Criminal Records Department. They are provided to give a representation of arraignment activity in the Court in 2023. These statistics include jail and non – jail arraignments.





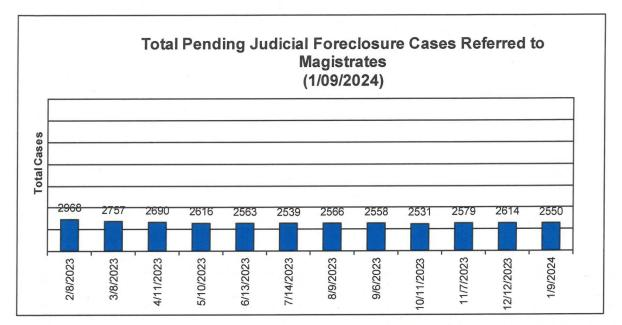


Judicial Foreclosure Statistics

¹ For clarification purposes, Foreclosure cases in this report are identified as Judicial Foreclosure filings (filing codes 1460 (Foreclosure Marsh. Of Lien), 1465(Tax Lien), 1466 (Tax Certificate), 1470 (Quiet Title), and 1480 (Partition)). These cases are different from Board of Revision Foreclosures, which are not reported here.

Total Pending Judicial Foreclosure Cases Referred to Magistrates

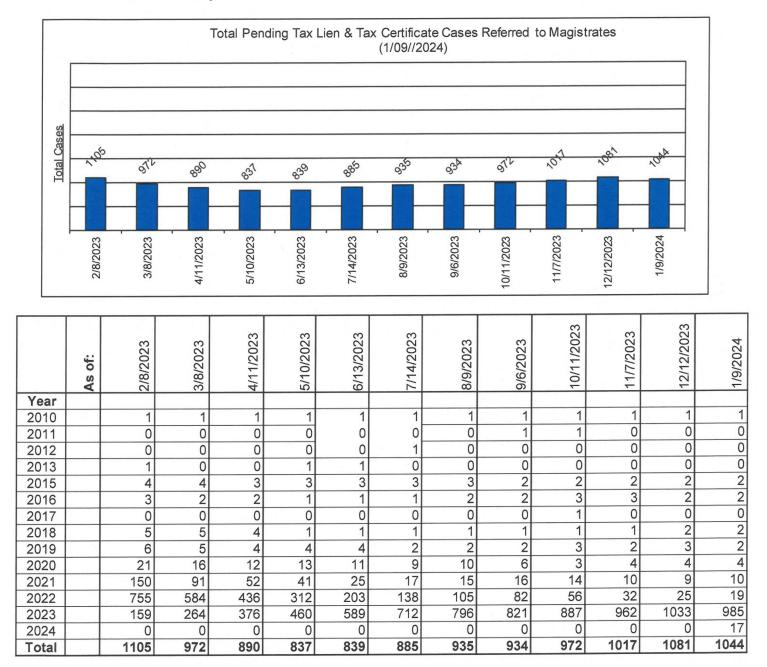
The following chart is a display of the total number of pending Judicial Foreclosure cases referred to the Magistrates on specific dates. The table below shows the number of these cases pending from each year since 2012.



	s of:	2/8/2023	3/8/2023	4/11/2023	5/10/2023	6/13/2023	7/14/2023	8/9/2023	9/6/2023	0/11/2023	1/7/2023	12/12/2023	1/9/2024
Year	4	5	ñ	4	2J	Ű	7	00	6	-	-		
2003		0	0	0	0	0	0	1	0	0	0	0	0
2010		1	0	1	1	1	1	1	1	0	0	0	0
2011		0	0	0	0	0	0	0	1	1	0	0	0
2012		0	0	0	0	0	1	0	0	0	0	0	0
2013		1	0	0	1	1	0	0	0	0	0	0	0
2015		4	3	2	2	2	2	2	1	1	1	1	1
2016		7	5	4	3	4	3	4	4	2	2	1	1
2017		5	5	5	4	4	4	4	3	2	1	1	1
2018		14	14	10	7	9	9	7	8	6	6	8	7
2019		48	35	28	24	18	15	11	9	10	11	10	8
2020		52	38	30	27	21	19	18	13	9	10	9	9
2021		249	167	111	92	62	47	43	39	33	26	22	19
2022		2173	1764	1394	1090	830	620	532	454	318	241	173	137
2023		414	726	1105	1365	1611	1818	1943	2025	2149	2281	2389	2314
2024		0	0	0	0	0	0	0	0	0	0	0	53
Total		2968	2757	2690	2616	2563	2539	2566	2558	2531	2579	2614	2550

Total Pending Tax Lien & Certificate Cases Referred to Magistrates

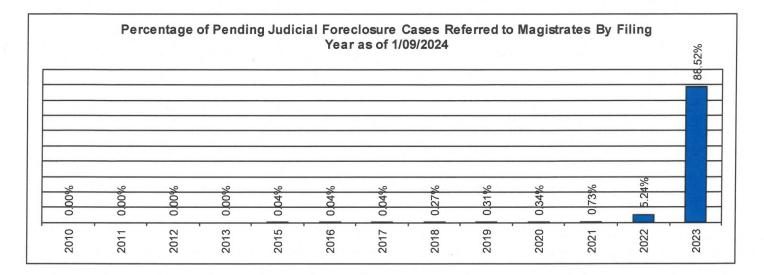
The following chart is a display of the number of pending tax Judicial Foreclosure cases referred to the Magistrates on specific dates. The table below shows the number of pending tax Judicial Foreclosure cases in each year since 2010.





Percentage of Pending Judicial Foreclosure Cases By Filing Year

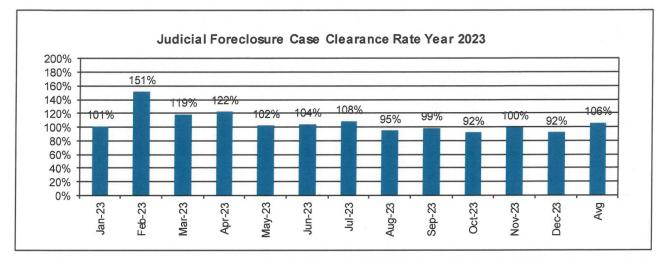
The following chart is a representation of the total number of pending Judicial Foreclosure cases by filing year expressed as a percentage on a specific date. The table below is the supporting data for this chart.

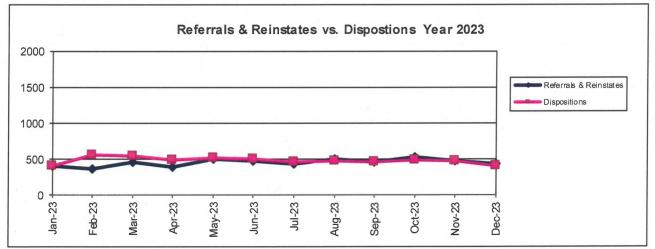


	As of:	1/9/2024	% of Total
Year	-		
2003		0	0.00%
2010		0	0.00%
2011		0	0.00%
2012		0	0.00%
2013		0	0.00%
2015		1	0.04%
2016		1	0.04%
2017		1	0.04%
2018		7	0.27%
2019		8	0.31%
2020		9	0.34%
2021		19	0.73%
2022		137	5.24%
2023		2314	88.52%
2024		53	2.03%
Total		2614	100.00%

Judicial Foreclosure Clearance Rate Year 2023

The Clearance Rate is the number of outgoing cases as a percentage of the number of incoming cases. Clearance rate measures whether the court is keeping up with its incoming caseload. If cases are not disposed in a timely manner, a backlog of cases awaiting disposition will grow. A Clearance Rate of 100% indicates that at least as many cases as have been filed, reopened, or reactivated in a period have been disposed.

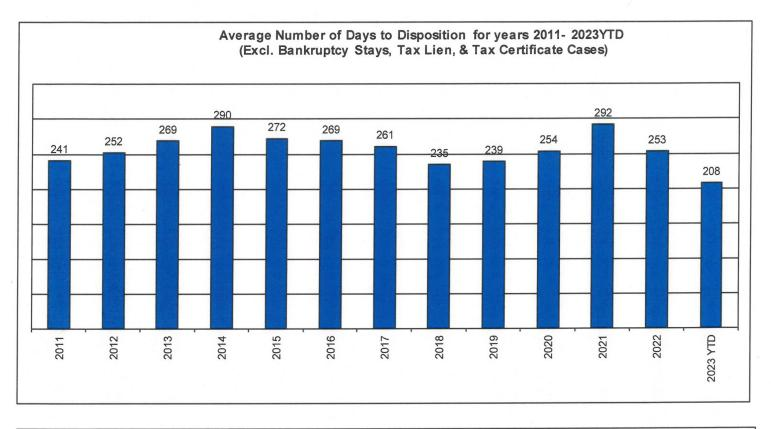


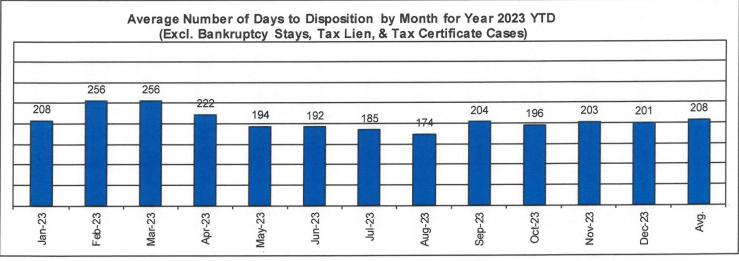


	Referrals &		Clearance
			Clearance
	Reinstates	Dispositions	Rate
Jan-23	403	408	101%
Feb-23	369	559	151%
Mar-23	458	544	119%
Apr-23	395	483	122%
May-23	503	514	102%
Jun-23	476	495	104%
Jul-23	430	466	108%
Aug-23	501	474	95%
Sep-23	467	461	99%
Oct-23	530	487	92%
Nov-23	476	474	100%
Dec-23	437	401	92%
Avg	454	481	106%
Total	5445	5766	

Avg. Number of Days to Disp. (Excl. Bank. Stays & Tax Lien & Tax Cert.)

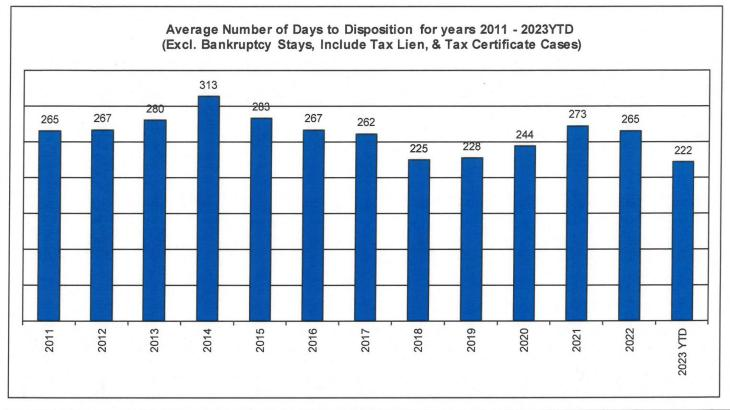
The average number of days to disposition is the number of days from filing to a final disposition entry being filed with the Clerk of Court. The data sample is based on all judicial foreclosure cases terminated by decree or dismissal (cases terminated by bankruptcy are not included) in a month. Each case is examined to determine the number of days between filing and termination with the periods that a case may have been in bankruptcy subtracted. Adding the total days of all of the cases minus bankruptcy periods and dividing by the total number of cases calculates the average. In the following chart, tax judicial foreclosure cases are excluded.

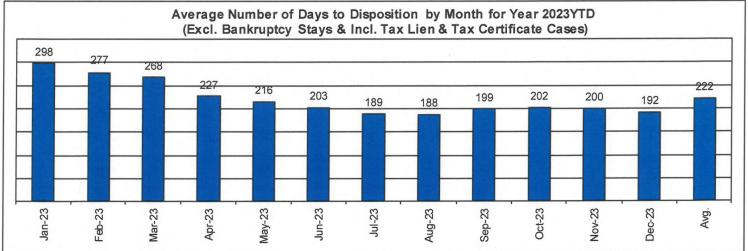




Avg. Number of Days to Disp. (Excl. Bank. Stays & Incl. Tax Lien & Tax Cert.)

The average number of days to disposition is the number of days from filing to a final disposition entry being filed with the Clerk of Court. The data sample is based on all Judicial Foreclosure cases terminated by decree or dismissal (cases terminated by bankruptcy are not included) in a month. Each case is examined to determine the number of days between filing and termination with the periods that a case may have been in bankruptcy subtracted. Adding the total days of all of the cases minus bankruptcy periods and dividing by the total number of cases calculates the average. In the following chart, all types of Judicial Foreclosure cases are included.





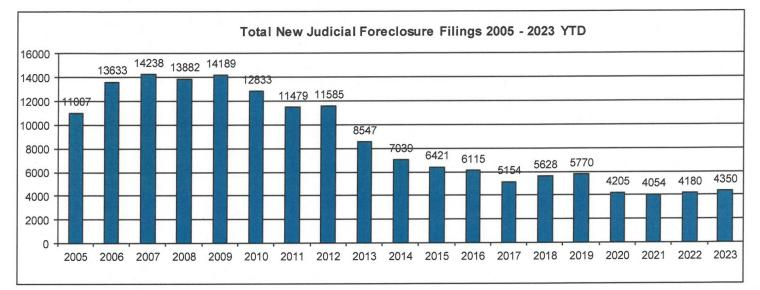
[22]



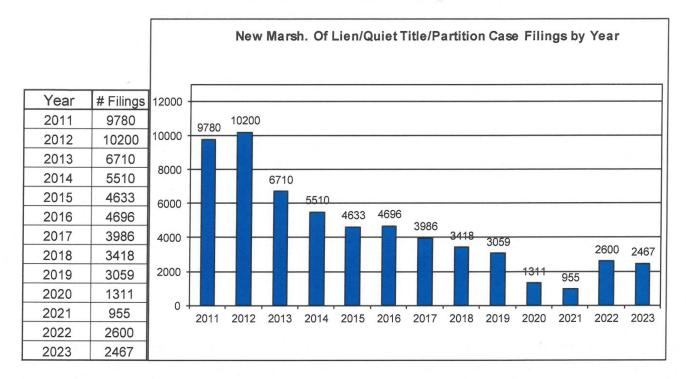
Total New Judicial Foreclosure Filings

The following charts are provided as a historical view of new judicial foreclosure filings.

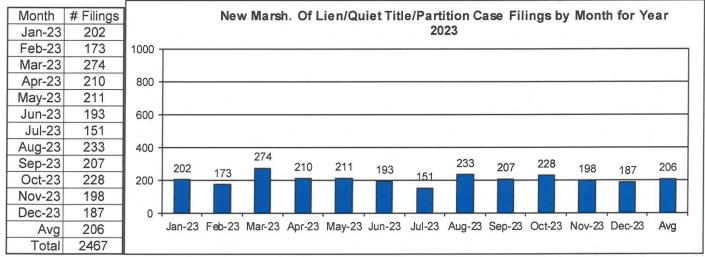
- 1. Total New Judicial Foreclosure Filings from 2005 2023 by year
- 2. Total New Marsh of Lien/Quiet Title/Partition Filings from 2011 2023 by month
- 3. Total New Tax Lien & Tax Certificate Filings for 2011 2023 by month
- 4. Total New Judicial Foreclosure Filings from 2011 2023 by month



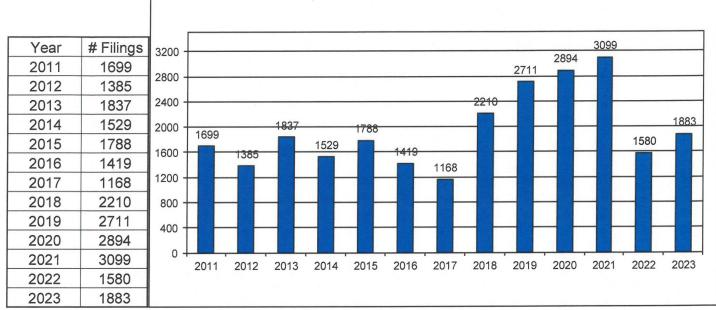
New Marsh of Lien/Quiet Title/Partition Case Filings for Years 2011 – 2023 YTD



New Marsh of Lien/Quiet Title/Partition Case Filings by month for 2023 YTD

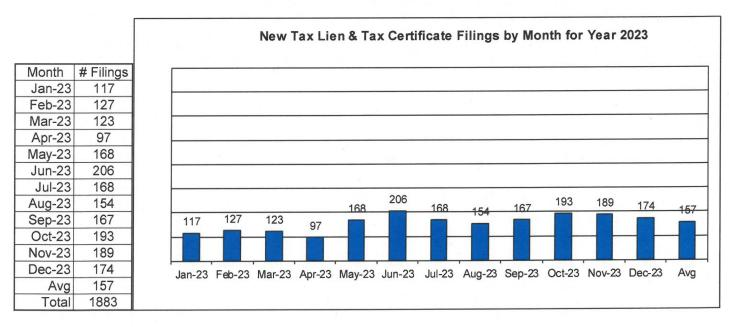


New Tax Lien & Certificate Filings for Years 2011 – 2023 YTD



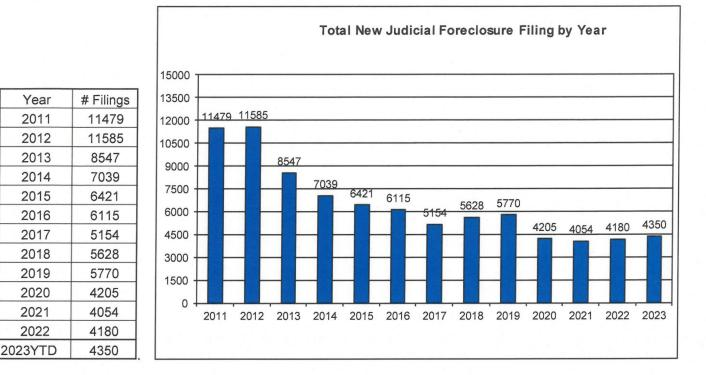
New Tax Lien & Tax Certificate Case Filings by Year

New Tax Lien & Certificate Filings by Month for Year 2023 YTD

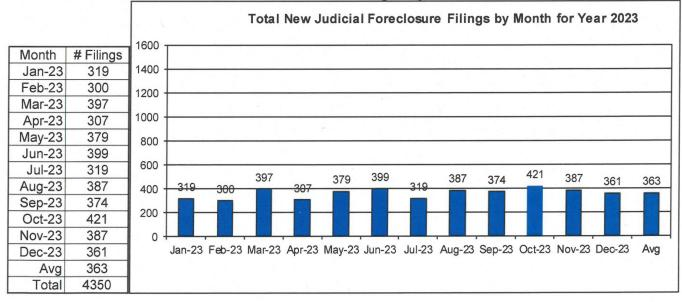




Total New Judicial Foreclosure Filings Years 2011 – 2023 YTD



Total New Judicial Foreclosure Filings by Month for Year 2023 YTD





Magistrate's Monthly Reports

The Magistrates' Monthly Report consists of 5 reports. Below is a description of each.

Magistrate's Monthly Supplemental Journal Entry Report (R415)

Retrieves total number of supplemental entries and Decrees of Confirmation of Sheriff's sale created during a specific period. A supplemental entry is any journal created by a magistrate, which does not close out a case. For example, any magistrate's order (MG) setting a hearing, any journal entry (JE) ruling on a motion, journals confirming Sheriff's sales, etc.).

Magistrate's Full Disposition Count by Magistrate Report (R413)

Retrieves total number of cases disposed of during a specific period. The dispositions are grouped by Magistrate and then broken down by the type of disposition (i. e. Default, Dismissed with Prejudice, Dismissed without Prejudice, etc.) This report can be printed three different ways. Including tax cases (Full Dispositions), excluding tax cases (Non-Tax Dispositions), and Tax cases only (Tax Dispositions).

Magistrate's Monthly Cases Referred/Reinstated Report (R418)

Retrieves newly filed cases referred to the Magistrates Dept. and cases previously disposed by the Magistrates Dept. that are reinstated and re-referred to the magistrates. The cases are separated by Tax (filing code 1465; Tax Judicial Foreclosure & 1466; Tax Certificate Judicial Foreclosure) and Non-Tax (1460; Judicial Foreclosure Marsh. Of Lien, 1480; Partition, 1470; Quiet Title, misc. (i. e. 1391; Contract Other, etc.).

Magistrate's Monthly Hearing Totals Report (R3146)

Retrieves total number of hearings held during one month. The hearings are grouped by Magistrate and then broken down by what type hearing was held (i. e. Default, Pretrial, etc.).

Magistrate's Monthly Case Load Report (R3147)

Retrieves individual caseload totals for individual magistrates during a specific period. The cases are grouped by magistrate and then broken down by case type (i. e. tax judicial foreclosure, tax certificate judicial foreclosure and non-tax judicial foreclosure).

DATE: 01/09/2024 TIME: 9:24 AM

CUYAHOGA COUNTY COURT OF COMMON PLEAS OFFICE OF THE MAGISTRATES MAGISTRATE'S MONTHLY SUPPLEMENTALS BY CASE REPORTING PERIOD: DECEMBER 2023

PAGE: 1 CMSR415D

SUPPLEMENTALS

AUGUSTYN		116
BUCHA		151
DAY		247
DYKE		160
GOZELANCZYK		166
HEGYES		162
JACKSON		152
JACKSON		141
KLEIN		169
LUCAS		122
LUNSFORD		59
UNACCOUNTED	FOR	0
	TOTAL	1645
CONFIRMATIONS		

TOTAL

0

DATE: 01/09/2024

TIME: 9:25 AM

CUYAHOGA COUNTY COURT OF COMMON PLEAS OFFICE OF THE MAGISTRATES Full Disposition Count by Magistrate REPORTING PERIOD: FROM 12/01/2023 TO 12/31/2023

PAGE: 1 CMSR413

MagID	Dispose Type	Tax Cert.	Tax Treas.	Total
KCA	Bank Def Dism Ref. Vacate Court Trial Other	0 0 0 0 0	0 0 2 0 0 9	0 2 8 0 1 10
MAG'S		0	11	<u>21</u>
SMB MAG'S 1	Bank Def Dism Ref. Vacate Court Trial Other 'OTAL	0 0 0 0 0 0 0 0	0 0 5 0 0 6 11	2 7 18 0 0 13 40
CD MAG'S 1	Bank Def Dism Ref. Vacate Court Trial Other OTAL	0 0 0 0 0 0 0 0 0	0 0 3 0 0 18 21	0 4 17 0 4 20 45
JTD <u>MAG'S T</u>	Bank Def Dism Ref. Vacate Court Trial Other OTAL	0 0 0 0 0 0 0 0	2 0 1 0 0 18 21	2 3 10 0 0 20 35
BSG <u>MAG'S T</u>	Bank Def Dism Ref. Vacate Court Trial Other OTAL	0 1 0 0 0 0 1	0 0 5 0 0 15 20	0 6 14 0 28 48
DKH <u>MAG'S T</u>	Bank Def Dism Ref. Vacate Court Trial Other OTAL	0 1 0 0 0 0 1	0 0 2 0 0 9 11	0 7 18 0 8 15 48
ARJ <u>MAG'S T</u>	Bank Def Dism Ref. Vacate Court Trial Other OTAL	0 0 0 0 0 0 0	0 0 1 0 12 13	0 11 13 0 0 20 44
JLJ 1997 - 2024	Bank Def Dism	0 0 0	0 0 2	0 7 10

Decrees Defaults Other Court Trial Dismissals	247 57 173 17 148
Bankruptcy	6
Ref. Vacated	0
Grand Total	401

DATE: 01/09/2024

TIME: 9:25 AM

CUYAHOGA COUNTY COURT OF COMMON PLEAS OFFICE OF THE MAGISTRATES Full Disposition Count by Magistrate REPORTING PERIOD: FROM 12/01/2023 TO 12/31/2023

PAGE: 2
CMSR413

MagID	Dispose Type	Tax Cert.	Tax Treas.	Tota
	Ref. Vacate	0	0	
	Court Trial	0	0	
	Other	0	7	1
MAG'S 1	<u>FOTAL</u>	0	9	3
МК				
	Bank	0	0	
	Def	Ő	0	
	Dism	1	2	
	Ref. Vacate	Ô	0	
	Court Trial	0	0	
	Other	0	7	1
MAG'S 1	TOTAL	1	9	3
	2			
PL		0		
	Bank	0	1	
	Def	0	0	_
	Dism	1	7	2
	Ref. Vacate Court Trial	0	0	
	Other	0	13	1
MAG'S T		1	21	4
MAGSI	UIAL	1	21	2
GL				
	Bank	0	0	
	Def	0	0	
	Dism	0	3	
	Ref. Vacate	0	0	
	Court Trial	0	0	
	Other	0	0	
MAG'S T	OTAL	0	3	1

DATE: 01/09/2024 **TIME:** 09:25 AM

OFFICE OF THE MAGISTRATES MAGISTRATE'S MONTHLY REF/REIN CASES FROM 12/01/2023 TO 12/31/2023

CMSR418

MAGISTRATE		NEW REFERRALS					REINSTA	TED	
		Tax Treas.	Tax Cert.	Non-Tax	Total	Tax Treas.	Tax Cert.	Non-Tax	Total
AUGUSTYN/KEVIN/C		11	0	17	28	0	0	3	3
BUCHA/STEPHEN/M		11	0	21	32	1	0	1	2
DAY/CHRISTOPHER/		16	0	24	40	1	0	0	1
DYKE/JOHN/T		13	0	20	33	0	0	0	0
GOZELANCZYK/BRIAN/S		21	0	22	43	0	0	2	2
HEGYES/DEAN/K		14	0	29	43	0	0	1	1
JACKSON/AMY/R		16	0	18	34	0	0	1	1
JACKSON/JIM/L		21	0	21	42	0	0	0	0
KLEIN/MONICA/		7	0	32	39	0	0	0	0
LUCAS/PAUL/		22	0	34	56	0	0	0	0
LUNSFORD/GINA/		24	0	13	37	0	0	0	0
TOTAL		176	0	251	427	2	0	8	10
COMBINED TOTAL	437								

329

DATE: 01/09/2024 TIME: 09:25 AM

OFFICE OF THE MAGISTRATES MAG MONTHLY HEARING TOTALS Reporting Period: December 2023

Monthly Hearing Total

PAGE: 1 CMSR3146

AUGUSTYN	
Default Hearings	0
Tax Hearings	0
Pretrials	21
TOTAL:	21
BUCHA	
Default Hearings	0
Tax Hearings	0
Pretrials	43
TOTAL:	43
DAY	
Default Hearings	0
Tax Hearings Pretrials	0 39
TOTAL:	39
DYKE	4
Default Hearings	4 8
Tax Hearings Pretrials	3
TOTAL:	15
GOZELANCZYK	
Default Hearings	0
Tax Hearings Pretrials	0 28
	28
TOTAL:	28
HEGYES	
Default Hearings	0
Tax Hearings	0
Pretrials	33
TOTAL:	33
JACKSON	
Default Hearings	12
Tax Hearings	14
Pretrials	18
TOTAL:	44
JACKSON	
Default Hearings	10
Tax Hearings Pretrials	12 14
TOTAL:	36
KLEIN Defente Hanninger	0
Default Hearings Tax Hearings	0
Pretrials	36
TOTAL:	36
	50
LUCAS Default Hearings	0
Tax Hearings	0
Pretrials	33

DATE: 01/09/2024 TIME: 09:25 AM

OFFICE OF THE MAGISTRATES MAG MONTHLY HEARING TOTALS Reporting Period: December 2023

PAGE: 2 CMSR3146

07.25 AIVI	Reporting Terrou. December 2025	
TOTAL:	33	
LUNSFORD Default Hearings Tax Hearings Pretrials	0 0 1	
TOTAL:	1	

DATE: 01/09/2024 TIME: 9:26 AM

Office of the Magistrates Magistrate's Monthly Case Load MONTH: DECEMBER 2023

PAGE: 1 CMSR3147 1

	WOWTH: DECEMBER 2023													
Magistrate Name	Non Tax Total	Tax Cert.	Tax Treas.	Total Tax	Total Cases									
AUGUSTYN	100	1	63	64	164									
BUCHA	90	1	61	62	152									
DAY	122	1	97	98	220									
DYKE	119	0	77	77	196									
GOZELANCZYK	170	5	114	119	289									
HEGYES	166	1	116	117	283									
JACKSON	173	1	96	97	270									
JACKSON	151	0	109	109	260									
KLEIN	174	4	87	91	265									
LUCAS	171	1	119	120	291									
LUNSFORD	144	1	110	111	255									
Nor	Tax Total: 1580 C	Cert. Tax Total: 16	Tax Treas. Total: 1049	Total Tax: 1065 T	otal Cases: 2645									



Report CMSR1062 - Judicial Foreclosure Statistics by Judge

Report CMSR1062 provides a list of judicial foreclosure case activity for each Judge. The report identifies how many cases were pending at the beginning of the period. The new cases filed and cases that were transferred in or reactivated are added to the number pending at the beginning of the period. It then shows the type and number of terminations for the period. The total terminations are subtracted from the total pending which provides the pending at the end of the period.

DATE: 01/09/2024 TIME: 09:20 AM

Judge

Foreclosure Statistics by Judge

Reporting Period: December 2023

Judge						
AMBROSE, DICK Pending at Beg of Period		New Cases Filed	Cases Tra	vated	Total	
Terminations		0		0		1
Bankruptcy 0	Default 0	RefVacated 0	Court Trial 0	Dismiss 0	Other 0	Total 0
				Total Pending at	End of Period	1
BELL, RICHARD A Pending at Beg of Period 71		New Cases Filed 10	Cases Tra	Total 81		
Terminations Bankruptcy 1	Default 3	RefVacated 0	Court Trial 0	Dismiss 4	Other 4	Total 12
				Total Pending at 1	End of Period	69
CALABRESE, DEENA R Pending at Beg of Period 104		New Cases Filed 13	Cases Tra	Total 117		
Terminations Bankruptcy 0	Default 1	RefVacated 0	Court Trial 0	Dismiss 8	Other 10	Total 19
				Total Pending at I	End of Period	98
CLANCY, MAUREEN Pending at Beg of Period 72		New Cases Filed 14	Cases Tra	ated	Total 86	
Terminations Bankruptcy 0	Default 0	RefVacated 0	Court Trial 0	Dismiss 0	Other 1	Total 1
				Total Pending at H	End of Period	85
CLARY, TIMOTHY W. Pending at Beg of Period 0 Terminations		New Cases Filed Cases Transferred In / Reactivated 0 72				Total 72
Bankruptcy 0	Default 0	RefVacated 0	Court Trial 0	Dismiss 0	Other 0	Total 0
				Total Pending at E	and of Period	72
COLLIER-WILLIAMS, CASSANDRA Pending at Beg of Period 63		New Cases Filed 12	Cases Tran	sferred In / Reactive 0	ated	Total 75
Terminations Bankruptcy 0	Default 5	RefVacated 0	Court Trial 0	Dismiss 0	Other 8	Total 13
				Total Pending at E	nd of Period	62
ORRIGAN, PETER J Pending at Beg of Period 49		New Cases Filed 6	Cases Tran	sferred In / Reactiva 0	ated	Total 55
Terminations Bankruptcy 0	Default 1	RefVacated 0	Court Trial 0	Dismiss 0	Other 8	Total 9
				Total Pending at E	nd of Period	46

FUERST, NANCY A

Foreclosure Statistics by Judge

DATE: 01/09/2024 TIME: 09:20 AM

Reporting Period: December 2023

PAGE: 2 CMSR1062

Judge								
	ng at Beg of Period 65		New Cases Filed 11	Cases Tra	nsferred In / Reactiv 2	rated	Total 78	
Terminations	Bankruptcy 0	Default 2	RefVacated 0	Court Trial 0	Dismiss 2	Other 2	Total 6	
					Total Pending at H	End of Period	72	
	g at Beg of Period 71		New Cases Filed 8	Cases Tra	nsferred In / Reactiv 0	ated	Total 79	
Terminations	Bankruptcy 0	Default 1	RefVacated 0	Court Trial 0	Dismiss 2	Other 4	Total 7	
					Total Pending at E	End of Period	72	
GALLAGHER, HOLLIE L Pending at Beg of Period 59 Terminations			New Cases Filed 12	Cases Tran	ated	Total 72		
Terminations	Bankruptcy 0	Default 1	RefVacated 0	Court Trial 0	Dismiss 2	Other 6	Total 9	
					Total Pending at E	End of Period	63	
GALLAGHER, KELLY ANN Pending at Beg of Period 92			New Cases Filed 9	Cases Trar	ated	Total 103		
Terminations	Bankruptcy 0	Default 2	RefVacated 0	Court Trial 0	Dismiss 3	Other 6	Total 11	
					Total Pending at E	nd of Period	92	
	NON M g at Beg of Period 82		New Cases Filed 15	Cases Tran	Cases Transferred In / Reactivated 1			
Terminations	Bankruptcy 1	Default 2	RefVacated 0	Court Trial 0	Dismiss 8	Other 7	Total 18	
					Total Pending at E	nd of Period	80	
	g at Beg of Period 74		New Cases Filed 13	Cases Tran	ated	Total 87		
Terminations	Bankruptcy 0	Default 4	RefVacated 0	Court Trial 0	Dismiss 0	Other 4	Total 8	
				Total Pending at Er		nd of Period	79	
	g at Beg of Period 83	l.	New Cases Filed 9	Cases Tran	ated	Total 94		
Terminations	Bankruptcy 0	Default 1	RefVacated 0	Court Trial 0	Dismiss 3	Other 4	Total 8	
					Total Pending at E	nd of Period	86	

KELLEY, KEVIN J

Foreclosure Statistics by Judge

DATE: 01/09/2024 TIME: 09:20 AM

Reporting Period: December 2023

PAGE: 3 CMSR1062

Judge	42 								
Pending at Beg of	Period 86		New Cases Filed 9	Cases Tra	nsferred In / React 0	ivated	Tota 95		
Terminations Bank	ruptcy 0	Default 1	RefVacated 0	Court Trial 0	Dismiss 4	Other 5	Tota 10		
					Total Pending at	End of Period	85		
KILBANE, ASHLEY Pending at Beg of Period 71			New Cases Filed 6	Cases Tra	nsferred In / React	ivated	Total 77		
Terminations Bank	ruptcy 0	Default 3	RefVacated 0	Court Trial 0	Dismiss 4	Other 4	Total 11		
				End of Period	66				
MATIA, DAVID T Pending at Beg of I Terminations	Period 73		New Cases Filed Cases Transferred In / Reactivated 14 0				Total 87		
	ruptcy 0	Default 1	RefVacated 0	Court Trial 0	Dismiss 2	Other 3	Total 6		
					Total Pending at	End of Period	81		
MCCORMICK, TIMOTHY Pending at Beg of Period 75			New Cases Filed 13	Cases Tran	sferred In / Reacti 1	vated	Total 89		
Terminations Bankr	uptcy 0	Default 1	RefVacated 0	Court Trial 0	Dismiss 1	Other 6	Total 8		
					Total Pending at	End of Period	81		
MCDONNELL, NANCY R Pending at Beg of F	Period 4		New Cases Filed	Cases Tran	Cases Transferred In / Reactivated 0				
Terminations Bankr	uptcy 0	Default 0	RefVacated 0	Court Trial	Dismiss 0	Other 0	Total · 0		
					Total Pending at 1	End of Period	4		
MCGINTY, WILLIAM T Pending at Beg of P	Period 77		New Cases Filed 13	Cases Trans	sferred In / Reactiv 0	vated	Total 90		
Terminations Bankr	uptcy 0	Default 0	RefVacated 0	Court Trial 0	Dismiss 3	Other 3	Total 6		
					Total Pending at End of Period				
AIDAY, SHERRIE Pending at Beg of P	eriod 80		New Cases Filed 13	Cases Trans	sferred In / Reactiv 0	vated	Total 93		
Terminations Bankro	uptcy 0	Default 0	RefVacated 0	Court Trial 0	Dismiss 5	Other 5	Total 10		
					Total Pending at I	End of Period	83		

MOONEY, BRIAN

Foreclosure Statistics by Judge

DATE: 01/09/2024 TIME: 09:20 AM

Reporting Period: December 2023

PAGE: 4 CMSR1062

Judge								
	at Beg of Period 86		New Cases Filed 7	Cases Tra	nsferred In / Reactiv 1	vated	Tota 94	
Terminations	Bankruptcy 0	Default 3	RefVacated 0	Court Trial 0	Dismiss 2	Other 5	Tota 10	
					Total Pending at I	End of Period	84	
	R at Beg of Period 68		New Cases Filed 10	Cases Tra	nsferred In / Reactiv 0	ated	Total 78	
Terminations	Bankruptcy 0	Default 2	RefVacated 0	Court Trial 0	Dismiss 4	Other 4	Total 10	
					Total Pending at End of Period			
O'DONNELL, JOHN P Pending at Beg of Period 62 Terminations			New Cases Filed 9	Cases Tran	ated	Total 73		
	Bankruptcy 0	Default 1	RefVacated 0	Court Trial 0	Dismiss 5	Other 6	Total 12	
					Total Pending at E	End of Period	61	
RUSSO, JOHN J Pending at Beg of Period 64		New Cases Filed 10		Cases Trar	ated	Total 76		
Terminations	Bankruptcy 1	Default 4	RefVacated 0	Court Trial 0	Dismiss Other 5 7		Total 17	
					Total Pending at E	nd of Period	59	
	t Beg of Period 70		New Cases Filed 10	Cases Tran	ated	Total 81		
Terminations	Bankruptcy 0	Default 0	RefVacated 0	Court Trial 0	Dismiss 3	Other 78	Total 81	
					Total Pending at E	nd of Period	0	
	ARET t Beg of Period 68		New Cases Filed 8	Cases Tran	sferred In / Reactive 0	ated	Total 76	
Terminations	Bankruptcy 1	Default 1	RefVacated 0	Court Trial 0	Dismiss 3	Other 8	Total 13	
					nd of Period	63		
	t Beg of Period 67		New Cases Filed 10	Cases Tran	sferred In / Reactiva 0	uted	Total 77	
Terminations	Bankruptcy 0	Default 2	RefVacated 0	Court Trial 0	Dismiss 3	Other 7	Total 12	
					Total Pending at E	nd of Period	65	

SAFFOLD, SHIRLEY STRICKLAND

Foreclosure Statistics by Judge

DATE: 01/09/2024 TIME: 09:20 AM

Reporting Period: December 2023

PAGE: 5 CMSR1062

Judge									
Pending at Beg of Period 80		New Cases Filed 6	Cases Tra	nsferred In / Reactiv 0	rated	Total 86			
Terminations Bankruptcy 0	Default 3	RefVacated 0	Court Trial 0	Dismiss 5	Other 7	Total 15			
				Total Pending at I	End of Period	71			
SANTOLI, ANDREW J. Pending at Beg of Period 80		New Cases Filed 17	Cases Tra	Total 98					
Terminations Bankruptcy 0	Default 1	RefVacated 0	Court Trial 0	Dismiss 4	Other 4	Total 9			
			l.	Total Pending at I	End of Period	89			
SHAUGHNESSY, MICHAEL P Pending at Beg of Period 72		New Cases Filed 11	Cases Tran	Total 85					
Terminations Bankruptcy 0	Default 1	RefVacated 0	Court Trial 0	Dismiss 4	Other 5	Total 10			
	n 1.00 million (1.00			Total Pending at E	End of Period	75			
SHEEHAN, BRENDAN J Pending at Beg of Period 36		New Cases Filed 3	Cases Tran	Cases Transferred In / Reactivated					
Terminations Bankruptcy 0	Default 0	RefVacated 0	Court Trial 0	Dismiss 0	Other 1	Total 1			
				Total Pending at E	and of Period	39			
SUTULA, JOHN D Pending at Beg of Period 84		New Cases Filed 14	Cases Trar	Total 98					
Terminations Bankruptcy 0	Default 1	RefVacated 0	Court Trial 0	Dismiss 4	Other 8	Total 13			
				Total Pending at E	nd of Period	85			
SUTULA, KATHLEEN ANN Pending at Beg of Period 63		New Cases Filed 12	Cases Tran	nsferred In / Reactive 1	ated	Total 76			
Terminations Bankruptcy 1	Default 0	RefVacated 0	Court Trial 0	Dismiss 5	Other 1	Total 7			
				Total Pending at E	nd of Period	69			
BYNENBERG, JOAN Pending at Beg of Period 65		New Cases Filed 9	Cases Tran	Cases Transferred In / Reactivated 0					
Terminations Bankruptcy 0	Default 1	RefVacated 0	Court Trial 0	Dismiss 4	Other 1	Total 6			
				Total Pending at E	nd of Period	68			

TURNER, DEBORAH M

Foreclosure Statistics by Judge

DATE: 01/09/2024 TIME: 09:20 AM

Reporting Period: December 2023

PAGE: 6 CMSR1062

Pending at Beg of Period 86		r	New Cases Filed 9	Cases Trar	ated	Total 96	
Terminations	00		,		1		50
	Bankruptcy	Default	RefVacated	Court Trial	Dismiss	Other	Total
	0	3	0	0	5	5	13
*	a (11)				nd of Period	83	
ODREY, WILLIAM	F. B.						
Pendin	g at Beg of Period	N	lew Cases Filed	Cases Tran	sferred In / Reactiva	ated	Total
	85		16			101	
Terminations							
	Bankruptcy	Default	RefVacated	Court Trial	Dismiss	Other	Total
	1	3	0	0	11	8	23
					78		



Monthly Summary

MONTHLY SUMMARY December 2023

						JU		ALS	OUR	r	Ĩ		DEMO	MC		
NAME	PEND	AS CV	SIGNI CR	ED TOT	CV	CR	TOT	CV		TOT	DISP	CV	PEND FR	CR	тот	+ -
Richard A. Bell	314	43	25	68	0	2	2	0	0	0	63	185	68	66	319	- 5
Deena R. Calabrese	426	44	24	68	0	0	0	0	0	0	89	201	98	106	405	+ 21
Maureen Clancy	372	45	22	67	0	2	2	0	0	0	55	193	85	106	384	- 12
Cassandra Collier-Willia	482	41	28	69	0	0	0	0	0	0	47	285	61	158	504	- 22
Peter J. Corrigan	503	47	21	68	0	2	2	0	0	0	52	319	45	155	519	- 16
Nancy A. Fuerst	361	46	25	71	0	1	1	0	0	0	61	214	72	85	371	- 10
Steven E. Gall	452	43	39	82	0	1	1	1	0	1	68	241	71	154	466	- 14
Hollie L. Gallagher	364	48	25	73	0	1	1	1	1	2	71	214	62	90	366	- 2
Kelly A. Gallagher	460	46	28	74	0	0	0	0	2	2	.74	268	90	102	460	0
Shannon M. Gallagher	361	45	38	83	0	0	0	0	0	0	70	199	80	95	374	- 13
Daniel Gaul	505	42	40	82	0	2	2	0	0	0	78	249	79	181	509	- 4
Emily Hagan	405	45	37	82	0	0	0	0	0	0	67	207	86	127	420	- 15
Kevin J. Kelley	487	43	41	84	0	1	1	0	0	0	70	250	84	167	501	- 14
Ashley Kilbane	430	40	26	66	0	1	1	0	0	0	53	236	65	142	443	- 13
David T. Matia	401	42	27	69	0	2	2	0	0	0	55	247	81	87	415	- 14
Timothy McCormick	397	44	29	73	0	0	0	0	0	0	55	248	81	86	415	- 18
William T. McGinty	473	44	40	84	0	0	0	0	1	1	102	239	83	133	455	+ 18
Sherrie Miday	415	46	31	77	0	0	0	0	0	0	71	218	82	121	421	- 6
Brian Mooney	453	47	23	70	0	1	1	0	0	0	57	230	84	152	466	- 13
Jennifer O'Donnell	479	46	26	72	1	0	1	0	0	0	76	222	67	186	475	+ 4
John P. O'Donnell	416	45	31	76	0	0	0	0	0	0	73	230	60	129	419	- 3
John J. Russo	376	44	25	69	0	0	0	0	0	0	58	231	58	98	387	- 11
Michael J. Russo	448	45	27	72	0	1	1	0	0	0	79	249	72	120	441	+ 7
Nancy Margaret Russo	243	48	20	68	0	0	0	0	0	0	65	124	63	59	246	- 3
Jeffrey P. Saffold	505	42	32	74	1	1	2	0	0	0	79	300	63	137	500	+ 5
Shirley Strickland Saffold	389	43	22	65	0	0	0	0	0	0	79	210	71	94	375	+ 14
Andrew J. Santoli	435	43	21	64	0	2	2	0	0	0	68	248	89	94	431	+ 4
Michael P. Shaughnessy	357	43	32	75	0	0	0	0	1	1	68	187	75	102	364	- 7
Brendan J. Sheehan	163	23	12	35	0	0	0	0	0	0	18	110	39	31	180	- 17
John D. Sutula	589	43	31	74	0	0	0	0	0	0	91	272	84	216	572	+ 17
Kathleen Ann Sutula	519	44	29	73	0	1	1	0	0	0	46	253	68	225	546	- 27
Joan Synenberg	434	42	19	61	0	0	0	0	1	1	72	247	67	109	423	+ 11
Deborah M. Turner	475	43	26	69	0	0	0	0	0	0	51	260	83	150	493	- 18
William F.B. Vodrey	496	47	30	77	0	0	0	0	0	0	78	239	76	180	495	+ 1
TOTALS	14385	1482	952	2434	2	21	23	2	6	8	2259	7825	2492	4243	14560	- 175



Year to Date Summary

SUMMARY FOR THE COURT January - December 2023

					J		TRI	ALS								
		AS	SSIG N	ED		JU	RY	C	OUR	Г	PENDING				+	
NAME	PEND	CV	CR	ΤΟΤ	CV	CR	тот	CV	CR	ΤΟΤ	DISP	CV	FR	CR	ΤΟΤ	-
Richard A. Bell	388	585	358	943	1	13	14	5	1	6	1012	185	68	66	319	+ 69
Deena R. Calabrese	451	579	385	964	0	3	3	0	1	1	1010	201	98	106	405	+ 46
Maureen Clancy	373	577	396	973	5	15	20	3	2	5	962	193	85	106	384	- 11
Cassandra Collier-Willia	511	555	437	992	0	6	6	1	5	6	999	285	61	158	504	+ 7
Peter J. Corrigan	489	544	342	886	1	11	12	2	0	2	856	319	45	155	519	- 30
Nancy A. Fuerst	409	602	378	980	3	7	10	3	2	5	1018	214	72	85	371	+ 38
Steven E. Gall	488	569	438	1007	0	12	12	4	4	8	1029	241	71	154	466	+ 22
Hollie L. Gallagher	387	576	318	894	2	6	8	3	5	8	915	214	62	90	366	+ 21
Kelly A. Gallagher	417	569	378	947	1	8	9	1	5	6	904	268	90	102	460	- 43
Shannon M. Gallagher	435	574	390	964	0	3	3	2	1	3	1025	199	80	95	374	+ 61
Daniel Gaul	499	561	448	1009	1	8	9	1	1	2	999	249	79	181	509	- 10
Emily Hagan	461	573	420	993	2	6	8	1	3	4	1034	207	86	127	420	+ 41
Kevin J. Kelley	525	582	402	984	0	11	11	0	4	4	1008	250	84	167	501	+ 24
Ashley Kilbane	438	583	376	959	0	6	6	1	1	2	954	236	65	142	443	- 5
David T. Matia	422	566	353	919	1	5	6	1	1	2	926	247	81	87	415	+ 7
Timothy McCormick	403	573	360	933	2	5	7	4	4	8	921	248	81	86	415	- 12
William T. McGinty	472	561	418	979	2	7	9	0	9	9	996	239	83	133	455	+ 17
Sherrie Miday	501	573	354	927	0	3	3	2	2	4	1007	218	82	121	421	+ 80
Brian Mooney	405	589	386	975	1	7	8	2	3	5	914	230	84	152	466	- 61
Jennifer O'Donnell	494	578	382	960	1	4	5	2	0	2	979	222	67	186	475	+ 19
John P. O'Donnell	372	532	387	919	3	8	11	2	7	9	872	230	60	129	419	- 47
John J. Russo	356	569	362	931	2	4	6	2	0	2	900	231	58	98	387	- 31
Michael J. Russo	390	553	317	870	1	7	8	2	1	3	819	249	72	120	441	- 51
Nancy Margaret Russo	253	608	308	916	0	2	2	2	3	5	923	124	63	59	246	+ 7
Jeffrey P. Saffold	568	569	428	997	1	4	5	0	10	10	1065	300	63	137	500	+ 68
Shirley Strickland Saffold	525	594	354	948	0	14	14	2	1	3	1098	210	71	94	375	+ 150
Andrew J. Santoli	443	563	364	927	1	9	10	1	2	3	939	248	89	94	431	+ 12
Michael P. Shaughnessy	373	578	387	965	2	5	7	3	5	8	974	187	75	102	364	+ 9
Brendan J. Sheehan	149	291	136	427	0	1	1	3	2	5	396	110	39	31	180	- 31
John D. Sutula	744	576	448	1024	3	7	10	4	4	8	1196	272	84	216	572	+ 172
Kathleen Ann Sutula	525	584	407	991	0	9	9	3	1	4	970	253	68	225	546	- 21
Joan Synenberg	564	628	410	1038	0	4	4	5	5	10	1179	247	67	109	423	+ 141
Deborah M. Turner	534	609	387	996	5	8	13	8	2	10	1037	260	83	150	493	+ 41
William F.B. Vodrey	571	578	396	974	1	7	8	2	1	3	1050	239	76	180	495	+ 76
TOTALS	15335	19301	12810	32111	42	235	277	77	98	175	32886	7825	2492	4243	14560	+ 775



Corrections/Adjustments